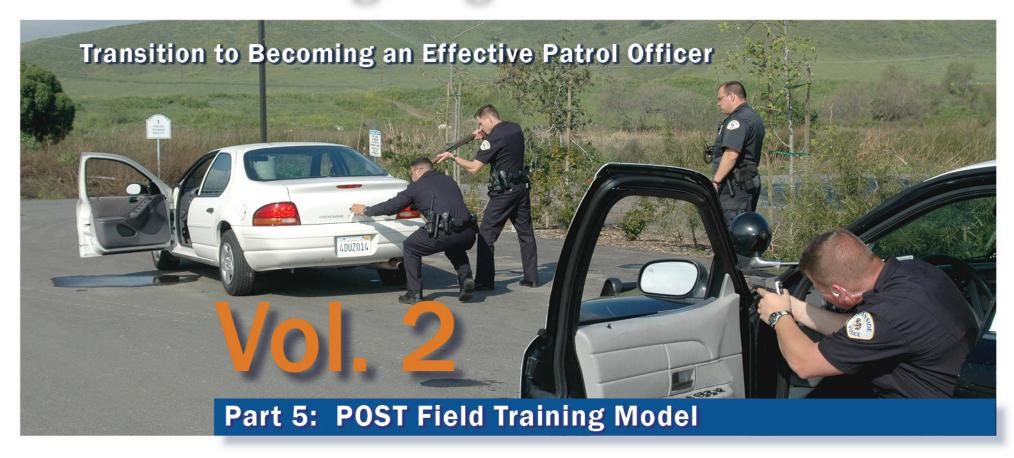
MONTEREY POLICE DEPARTMENT FTP

Field Training Program Guide 09/27/2018



Agency Orientation/Department Policies

1.1 – 1.4 COMPETENCY REQUIREMENTS

Contents

- 1.1 Agency-Specific Training
- 1.2 Agency Orientation
- 1.3 Community Orientation/Geographic Locations
- 1.4 Support Services

List of Subtopics

Attestation

Instructions to Administrators

Instructions to FTOs

Note to Administrators

In order for POST to review and approve your agency's Field Training Guide, you MUST submit the following electronic files:

- 1) The POST FTP Approval Checklist (Form 2-230)
- 2) Your department's Policy & Procedure Manual
- 3) Your completed Guide (Volumes 1 & 2), including ALL competency requirements covered in Part 5, Sections 1–18.

LIST OF SUBTOPICS

1.1 AGENCY-SPECIFIC TRAINING Firearms/Weapons Qualification (including Shotgun) 1.1.01 1.1.02 **Arrest and Control Techniques** 1.1.03 Impact Weapons Qualification **AGENCY ORIENTATION** 1.2.01 Overview 1.2.02 Agency Directives, Rules, and Regulations **General Orders** 1.2.03 1.2.04 Work Area **Authorized Equipment** 1.2.05 **Unauthorized Equipment** 1.2.06 Uniforms/Equipment Damage 1.2.07 1.2.08 Procurement and Use

1.3	COMMU	INITY ORIENTATION/GEOGRAPHIC LOCATIONS
	1.3.01	Community Facilities
	1.3.02	Problem Areas
	1.3.03	Roadways
	1.3.04	Agency Jurisdiction
1.4	SUPPOR	T SERVICES
	1.4.01	Municipal Agencies and Departments
	1.4.02	Special Teams/Units

SECTION	1 AGENCY ORIENTAT	ION/DEPA	ARTMENT POL	ICIES								
	CHECK (ONE ONLY:	PHASE 1	PHASE	£ 2 !	PHASE 3	PHASE 4	PHA	SE 5			
Trainee					FTO							
_					_							
1.1	AGENCY-SPECIFIC TRAINII During the orientation period		o chall he given a	n opportunity	to hacom	o familiar with	the specific tr	aining regu	virements c	of his/her:	agonov	
	The trainee shall have succes		_				•			Л 1113/11С1 6	igency.	
1.1.01	and the state of t											
Reference(s): Case # (If applicable) Incident #												
	Received Instruction Competency Demonstrated How Ren										How	
	When completed, print full name	Date	When completed, pr	rint full name	Date	Demonstrate	***************************************	ompleted, print	full name	Date	Remediated?	
FTO:						Field Perfo Role Play	rm		ļ		Field Perform Role Play	
Trainee:						Written Te					Written Test Verbal Test	
Comments	(field will expand automatically)											
Additional	Information:											
1.1.01	Part A - Reference Agency Po	olicies/Proc	edures, if applica	ble (600 chard	acters max	aimum)					□ N/A	
	MPD Policy - Use of Force											
	MPD Policy - Firearms											
	MPD Policy - Conductive E	nergy Devi	ce									
1.1.01	01 Part B - Agency Training Details (field will expand automatically)											
	- Displays comprehension of the above policies											
	- Displays proficience				ons							

1.1.02	Arrest and Control Technique	es										
Reference(s	;):						Case # (If a	pplicable)	Incident #			
	Received Instruction		Competency Demonstrat	ed	How		l Training		How			
	When completed, print full name	Date	When completed, print full name	Date	Demonstrated?	When completed, print	full name	Date	Remediated?			
FTO:					Field Perform Role Play				Field Perform Role Play			
Trainee:					Written Test Verbal Test				Written Test Verbal Test			
Comments	(field will expand automatically)			•				1				
Additional	Information:											
1.1.02	Part A - Reference Agency Po	licies/Prod	cedures, if applicable (600 chai	racters max	rimum)				□ N/A			
	MPD Policy - Use of Force											
	MPD Policy - Handcuffing a	nd Restra	nints									
	MPD Policy - Control Device	es and Te	chniques									
1.1.02	Part B - Agency Training Deta	ils (field w	ill expand automatically)									
	 Displays comprehension of the above policies Displays proficiency during Arrest and Control Techniques certification 											

1.1.03	Impact Weapons Qualification	n							
Reference(s	5):						Case # (If a	oplicable)	Incident #
	Received Instruction		Competency Demonstrat	ed	How	Remedia	al Training		How
	When completed, print full name	Date	When completed, print full name	Date	Demonstrated?	When completed, print	full name	Date	Remediated?
FTO:					Field Perform Role Play				Field Perform Role Play
Trainee:					☐ Written Test☐ Verbal Test				☐ Written Test☐ Verbal Test
Comments	(field will expand automatically)								
Additional	Information:								
1.1.03	Part A - Reference Agency Po	licies/Prod	cedures, if applicable (600 char	acters max	rimum)				□ N/A
	MPD Policy - Use of Force								
	MPD Policy - Control Device	es and Te	chniques						
	·		·						
1.1.03	Part R. Agoney Training Data	ils (field w	ill aynand automatically)						
1.1.03	Part B - Agency Training Deta	iis (jieid W	ін ехрана айтотайсану)						
	- Displays comprehe		•						
	- Displays proficiency	/ during I	mpact Weapons Qualificatio	n					

1.2	AGENCY ORIENTATION										
1.2.01	Overview The trainee will discuss his/ho of command, and rules and r		nd obligations, and demonstrate	e a working	ξ knowledge of the ε	agency's organizatio	on, functions, work	schedule, chain			
Reference(s	:):						Case # (If applicable	e) Incident #			
	Received Instruction	_	Competency Demonstrat		How		al Training	How			
FTO:	When completed, print full name	Date	When completed, print full name	Date	Demonstrated? Field Perform Role Play Written Test	When completed, print	t full name Date	Remediated? Field Perform Role Play Written Test			
Trainee:					☐ Verbal Test			☐ Verbal Test			
	Comments (field will expand automatically)										
Additional	Information:										
1.2.01	Part A - Reference Agency Po	olicies/Proc	cedures, if applicable (600 char	acters max	imum)			□ N/A			
	MPD Policy - Patrol Function MPD Policy - Law Enforcen MPD Policy- Organizationa MPD Policy - Department I	ment Autho al Structure	•								
1.2.01	Part R - Agency Training Det	ails (field w	ill expand automatically)								
1.2.01	 Part B - Agency Training Details (field will expand automatically) Displays comprehension of the above policies Displays general understanding of his/her authority, obligations and limitations Trainee shall explain MPD's organization, functions, work schedule, chain of command, and rules and regulations 										

	03 Arenay Divertives Bules and Benulations										
1.2.02	Agency Directives, Rules, and	_									
	The trainee shall discuss the	agency's di	rectives, rules and regulations,	including:							
	A. Standard of conduct on a	and off duty	(values, ethics, principles)		E. Interaction with associated law enforcement agencies						
	B. Rules governing outside	employmei	nt		F. New media release laws, rules and regulations						
	C. Regulations on carrying	weapons of	f-duty		G. Security of age	ncy facilities					
	D. Hours of all shifts and ab	•	•		H. Any additional agency specific directives, rules and regulations						
		<u>'</u>									
Reference(s):					Case # (IJ upplic	иые)	Incident #			
	Received Instruction		Competency Demonstrat	ed	How	Remedia	l Training		How		
	When completed, print full name	When completed, print full name	Date	Demonstrated?	When completed, print		Date	Remediated?			
FTO:					Field Perform				Field Perform		
					Role Play Written Test				Role Play Written Test		
Trainee:					☐ Verbal Test				Verbal Test		
Comments	(field will expand automatically)			l			,				
Additional	Information:										
1.2.02	Part A - Reference Agency Po	olicies/Prod	edures, if applicable (600 char	acters max	kimum)				□ N/A		
					,						
	MPD Policy - Standards of										
	MPD Policy - Outside Empl MPD Policy - Firearms	oyment									
	•	Enforcem	ant Actions: MPD Policy M	adia Balat	ions						
	MPD Policy - Off-Duty Law Enforcement Actions; MPD Policy - Media Relations										
1.2.02	2.02 Part B - Agency Training Details (field will expand automatically)										
	- Displays comprehension	of the abo	ve policies								
	1 - 7										

1.2.03	O3 General Orders The trainee shall review and explain department general orders related to:										
	A. Use of Force				F. Protective Orde	ers					
	B. Use and Discharge of Fire	earms		G. Hate Crimes							
	C. Domestic Violence				H. Child Abuse Inv	estigations					
	D. Emergency Vehicle Oper	ations			. Any additional	agency-specific dire	ctives, rules, ar	nd regi	ulations		
	E. Use of Less-lethal Weapons										
Reference(s	eference(s): Case # (If applicable) Incident #										
	Received Instruction		Competency Demonstrate	ed	How	Remedia	al Training		How		
	When completed, print full name	Date	When completed, print full name	Date	Demonstrated?	When completed, prin	t full name	Date	Remediated?		
FTO:					Field Perform Role Play				Field Perform Role Play		
Trainee:					Written Test				Written Test		
	(6:11:11				☐ Verbal Test				☐ Verbal Test		
	Comments (field will expand automatically)										
Additional	Information:										
1.2.03	Part A - Reference Agency Po	olicies/Pro	cedures, if applicable (600 char	acters max	imum)				□ N/A		
	2.03 Part A - Reference Agency Policies/Procedures, if applicable (600 characters maximum) MPD Policy - Use of Force MPD Policy - Firearms MPD Policy - Domestic Violence MPD Policy - Officer Response to Calls; MPD Policy - Vehicle Pursuits (Pursuit Driving Tactics)										
1.2.03	2.03 Part B - Agency Training Details (field will expand automatically)										
1.2.03											
	- Displays comprehension of the above policies										

1.2.04											
	The trainee shall be oriented		k area, including:								
	A. Introduction to personne	el			B. Equipment and	supply locations					
Reference(s):						Case # (If a	pplicable)	Incident #		
	Received Instruction		Competency Demonstrat	ed	How	Remedia	al Training		How		
	When completed, print full name	Date	When completed, print full name	Date	Demonstrated?	When completed, prin	t full name	Date	Remediated?		
FTO:					Field Perform Role Play				Field Perform Role Play		
					Written Test				Written Test		
Trainee:					☐ Verbal Test				☐ Verbal Test		
Comments	(field will expand automatically)										
Additional	Information:										
1.2.04	Part A - Reference Agency Po	olicies/Pro	cedures, if applicable (600 chai	racters max	kimum)				⊠ N/A		
1.2.04	Part B - Agency Training Det	ails (field w	rill expand automatically)								
	- Trainee shall be given an introduction to all levels of MPD personnel										
	_			•		ies are located					
	 Trainee shall be provided basic equipment and supplies and shown where the supplies are located Displays comprehension of the Organizational Chart 										
	, ,										

1.2.05 Reference(s	The trainee shall know the operation of and agency policy regarding authorized personal equipment, safety equipment, and agency equipment used by officers in the field: A. Authorized personal equipment B. Safety equipment C. Agency equipment Case # (If applicable) Incident #										
	Received Instruction When completed, print full name	Date	Competency Demonstrat When completed, print full name	ed Date	How Demonstrated?	Remedia When completed, print	Il Training I full name Date	How Remediated?			
FTO: Trainee:	when completed, print full hame	Date	when completed, print full hame	Date	Field Perform Role Play Written Test Verbal Test	when completed, print	Turriane Date	Field Perform Role Play Written Test Verbal Test			
Comments	Comments (field will expand automatically)										
Additional	Information:										
1.2.05	Part A - Reference Agency Po	olicies/Proc	edures, if applicable (600 char	acters max	kimum)			□ N/A			
	MPD Policy - Department Owned and Personal Property MPD Policy - Personal Protective Equipment MPD Policy - Personal Communication Devices MPD Policy - Uniform Regulations; MPD Policy - Firearms										
1.2.05	Part B - Agency Training Details (field will expand automatically) - Displays comprehension of the above policies										

1.2.06	Unauthorized Equipment The trainee shall review and 6	explain wh	at constitutes unauthorized eq	uipment.								
Reference(s	5):						Case # (If ap	plicable)	Incident #			
	Received Instruction		Competency Demonstrat	1	How		al Training		How			
FTO: Trainee:	When completed, print full name	Date	When completed, print full name	Date	Demonstrated? Field Perform Role Play Written Test Verbal Test	When completed, prin	t full name	Date	Remediated? Field Perform Role Play Written Test Verbal Test			
Comments	Comments (field will expand automatically)											
Additional	Information:											
1.2.06	1.2.06 Part A - Reference Agency Policies/Procedures, if applicable (600 characters maximum) MPD Policy - Uniform Regulations MPD Policy - Firearms (Authorized Secondary Handgun) MPD Policy - Portable Body Worn Cameras and Mobile Audio/Video Recorders (Member Privacy Expectation)											
1 2 06	Part P. Agancy Training Data	ile (field w	ill avaged gutamatically)									
1.2.06	 Part B - Agency Training Details (field will expand automatically) Displays comprehension of the above policies Displays understanding of authorized and unauthorized personal equipment 											

1.2.07	Uniforms/Equipment Damage The trainee shall review and explain agency policy on uniforms and equipment damage.										
Reference(, , ,				Case # (If ap	pplicable)	Incident #		
	Received Instruction		Competency Demonstra	ted	How	Remedia	al Training		How		
FTO:	When completed, print full name	Date	When completed, print full name	Date	Demonstrated? Field Perform	When completed, prin	t full name	Date	Remediated? Field Perform		
Trainee:					Role Play Written Test Verbal Test				Role Play Written Test Verbal Test		
Comments	 (field will expand automatically)				verbai rest				Verbal Test		
Additional	Information:										
1.2.07	Part A - Reference Agency Po	licies/Pro	cedures, if applicable (600 cha	racters max	ximum)				□ N/A		
	MPD Policy - Uniform Regu	ılations									
	MPD Policy- Vehicle Maint MPD Policy - Department (d Personal Property								
	Wird Folicy - Department	JWIIEG all	u Personal Property								
1.2.07	Part B - Agency Training Deta	ails (field w	ill expand automatically)								
- Displays comprehension of the above policies											
	 Displays understanding of uniform and equipment serviceability, appearance/condition requirements and process for reporting damaged equipment 										

1.2.08	Procurement and Use										
	The trainee shall demonstrat	e the proced	lures for obtaining and using t	the followir	ng items:						
	A. Vehicle				E. Special equipme	ent [helmet, face sh	ield, gas ma	sk, oleore	esin capsicum		
	B. Hand-held radio				(OC) spray, etc.]]					
	C. Firearms/weapons				F. Report forms						
	D. Flares										
Reference(s):						Case # (If ap	plicable)	Incident #		
	Received Instruction		Competency Demonstrat	ted	How	Remedia	dial Training		How		
	When completed, print full name	Date	When completed, print full name	Date	Demonstrated?	When completed, print	full name	Date	Remediated?		
FTO:					Field Perform Role Play				Field Perform Role Play		
					Written Test				Written Test		
Trainee:	field will expand automatically)				☐ Verbal Test				☐ Verbal Test		
Additional	Additional Information:										
1.2.08	Part A - Reference Agency Po	olicies/Proce	edures, if applicable (600 chai	racters max	kimum)				□ N/A		
	MPD Policy - Vehicle Use										
	MPD Policy - Department	Owned and	Personal Property (Portab	le Radio P	olicy)						
	MPD Policy - Firearms										
	MPD Policy - Conducted Er	nergy Devic	e; MPD Policy - Control De	vices and ⁻	Гесhniques						
1.2.08	Part B - Agency Training Deta	ails (field wil	l expand automatically)								
	- Displays comprehe		•								
	- Trainee shall be shown location of and procedure for obtaining replacement equipment (Flares, Oleoresin Capsicum (OC), etc.)										
	- Displays proficiend	•									
	- Trainee will know how to operate the radio, to include switching between banks, and using the emergency button.										

1.3	COMMUNITY ORIENTATION/GEOGRAPHIC LOCATIONS									
1.3.01	Community Facilities									
	The trainee shall know how to locat	e the following facilities which serv	ice their ag	ency's jurisdiction:			J			
	A. Hospitals		1	D. Community serv	vice organizations					
	B. Firehouses		1	E. Park and recrea	ition areas					
	C. Schools									
Reference(s	Case # (If applicable) Incident #									
	Received Instruction	Competency Demonstrat	ed	How	Remedia	al Training	How			
	When completed, print full name Date	e When completed, print full name	Date	Demonstrated?	When completed, print	t full name Date	Remediated?			
FTO:	,			Field Perform Role Play			Field Perform Role Play			
-			 	Written Test			Written Test			
Trainee:	(field will expand automatically)			☐ Verbal Test			☐ Verbal Test			
Additional	Information:									
1.3.01	Part A - Reference Agency Policies/	Procedures, if applicable (600 char	racters max	kimum)			⊠ N/A			
1.3.01	Part B - Agency Training Details (fie	ld will expand automatically)								
		ocation of major Community Fac of each facility's significance/res			· ·		uce (to include			

1.3.02	Problem Areas									
	•		ations and businesses that may	/ attract cri	•		se. These loc	cations m	ay include:	
	A. Bars and taverns, nightcl			(C. Known gang ter					
	B. Local "hang outs" and/o	r "hot spot	s"	l	D. Areas known fo	or drug and prostitu	tion activity			
Reference(s	Case # (If applicable) Incident #									
	Received Instruction Competency Demonstrated How Remedial Training How									
	When completed, print full name Date When completed, print full name Date Demonstrated? When completed, print full name Date									
FTO:					Field Perform Role Play				Field Perform Role Play	
					Written Test				Written Test	
Trainee:					☐ Verbal Test				☐ Verbal Test	
Comments	(field will expand automatically)									
Additional	Information:									
1.3.02	Part A - Reference Agency Po	olicies/Proc	cedures, if applicable (600 char	acters max	rimum)				□ N/A	
	MONTEREY POLICE DEPAR	TMENT - \	/ALUES							
			nterey to Ensure a Low Crime	e Rate						
	•	•	ervention / Suppression / Da							
1.3.02	Part B - Agency Training Deta	ails (field w	ill expand automatically)							
						5)				
		•	ension of the Monterey Police		•	•				
		_	eat locations which statistica he need to stay abreast of cri				n current c	rime tro	nds	
	- Displays understal	iuiiig oi tii	ie need to stay abreast of th	me patter	iis aiiu aujust pati	or enorts based o	ii current c	mile tre	iius	

1.3.03	Roadways								
	The trainee shall know the na	ames and lo	cations of important types of r	oadways ir	the community or	assigned area, inclu	ding:		
	A. Major arteries				D. Freeways				
	B. "Through streets"				E. Fire trails or oth	ner special access ro	utes		
	C. Dead-end streets								
Reference(s	5):						Case # (If ap	pplicable)	Incident #
	Received Instruction		Competency Demonstrat	ed	How	Remedia	l Training		How
	When completed, print full name	Date	When completed, print full name	Date	Demonstrated?	When completed, print	full name	Date	Remediated?
FTO:					Field Perform Role Play				Field Perform Role Play
Tuelman					Written Test				☐ Written Test
Trainee:	(field will expand automatically)				☐ Verbal Test				☐ Verbal Test
Additional	Information:								
1.3.03	Part A Peferance Agency Pe	olicios/Proc	redures, if applicable (600 char	ractors may	vimum)				⊠ N/A
1.5.05	Part A - Reference Agency Po	olicies/Proc	edures, ii applicable (600 chur	acters max	amumj				M/A
4000		** (6: 11							
1.3.03	Part B - Agency Training Det	ails (field w	ill expand automatically)						
			ajor roadways/arteries and	instructed	on best/safest re	sponse routes dur	ing varying	g traffic c	onditions
	- Trainee shall be is		· · · · · · · · · · · · · · · · · · ·						
	- Displays proficient	cy in the us	se of issued map						

1.3.04	Agency Jurisdiction The trainee shall know the ju	risdictiona	l boundaries, beats, districts, o	r sector ass	ignments utilized b	y the agency.			
Reference(s	5):						Case # (If a	pplicable)	Incident #
	Received Instruction		Competency Demonstra	ted	How	Remedi	al Training		How
	When completed, print full name	Date	When completed, print full name	Date	Demonstrated?	When completed, prin	t full name	Date	Remediated?
FTO:					Field Perform Role Play				Field Perform Role Play
Trainee:					Written Test Verbal Test				Written Test Verbal Test
	(field will expand automatically)								
Additional	Information:								
1.3.04	Part A - Reference Agency Po	olicies/Pro	cedures, if applicable (600 cha	racters ma.	ximum)				⊠ N/A
1.3.04	Part B - Agency Training Deta	ails (field w	vill expand automatically)						
1.5.04		-							
	- Displays understanding o	t Montere	ey City boundaries, beat bou	indaries ai	nd surrounding all	ied agencies' jurisi	dictions		

1.4	SUPPO	RT SERVICES									
1.4.01	Municip	oal Agencies and Dep	artments								
	A. City	Hall or County Admi	nistration B	uilding	J	. State and Fede	ral law enforcement	agencies:			
	B. Cou	inty/City Jail(s)				1. Bureau of	Alcohol, Tobacco, ar	nd Firearms (ATF)			
	C. Dist	trict Attorney's Office				2. Bureau of I	Narcotic Enforcemen	nt (BNE)			
	D. Em	ergency Hospital (incl	uding emer	gency entrance, psychiatric		3. California Highway Patrol (CHP)					
		lities and entrance, p ized rooms or departi	•	g area, and any other agency-	4. Department of Motor Vehicles (DMV)5. Federal Bureau of Investigations (FBI)						
		alth Department and/		's Office	5. Federal Bureau of Investigations (FBI)6. Immigration and Naturalization Service (INS)						
		enile Hall				5. Immigration and Naturalization Service (INS)7. Military Police					
	G. Mu	nicipal, Superior, and	Juvenile Co	ourts		8. Postal Insp	ectors				
		bation Department				9. Railroad Po	olice				
		•				10. Secret Serv	vice				
	I. Welfare Department 10. Secret Service 11. US Marshall Service										
					ŀ		oort services [e.g., Se	ervice Centers, Child	Protective		
	K. Additional support services [e.g., Service Centers, Child Protective Service(s)]										
Reference(s	5):							Case # (If applicable)	Incident #		
		Received Instruction		Competency Demonstrate	ed	How	Remedia	al Training	How		
	When co	ompleted, print full name	Date	When completed, print full name	Date	Demonstrated?	When completed, print	full name Date	Remediated?		
FTO:						Field Perform Role Play			Field Perform Role Play		
						Written Test			Written Test		
Trainee:						☐ Verbal Test			☐ Verbal Test		
Comments	(field will e	expand automatically)									
Additional	Informat	ion:									
1.4.01	Part A -	Reference Agency Po	olicies/Proc	edures, if applicable (600 char	acters max	imum)			⊠ N/A		

Trainee shall be physically shown (including response routes) the locations of City and County Municipal Agencies and Departments Displays understanding of the functions of each City/County Municipal Agency and Department, and how to respond to each facility

1.4.02	Special Teams/Units								
	The trainee shall explain the	proper utili	zation of agency special teams,	/units, incl	uding:				
	A. SRT SWAT				C. Search and Res	cue			
	B. K-9				D. Additional ager	ncy-specific units (M	ental Healt	h Units/Li	aisons, Bomb
Squad, etc.)									
Reference(s):									Incident #
Received Instruction Competency Demonstrated How Remedial Training									
	When completed, print full name	Date	When completed, print full name	Date	Demonstrated?	When completed, prin	t full name	Date	Remediated?
FTO:					Field Perform Role Play				Field Perform Role Play
Tuoimaa					Written Test				Written Test
Trainee:					☐ Verbal Test				☐ Verbal Test
	(field will expand automatically)								
Additional	Information:								
1.4.02	Part A - Reference Agency Po	olicies/Prod	cedures, if applicable (600 char	racters max	ximum)				□ N/A
	1.4.02 Part A - Reference Agency Policies/Procedures, if applicable (600 characters maximum) MPD Policy - Monterey Peninsula Regional Special Response Team MPD Policy - Crisis Intervention Incidents MPD Policy - Property and Evidence (Explosives)								
1.4.02	1.4.02 Part B - Agency Training Details (field will expand automatically)								
1.7.02		-							
	 Displays comprehe 	ension of t	he above policies and the ge	eneral pro	cess for utilizing A	NY special team/u	ınit		

See next page for Attestation

1.4.01

Part B - Agency Training Details (field will expand automatically)

Part 5 - Section 1: Agency Orientation/Department Policies

ATTESTATION FOR SECTION 1

TO ENTER YOUR ELECTRONIC SIGNATURE:

- Click on the 'X' in the signature line to activate the signature field > Right click and select "Sign" from the menu.
- Click on "Select Image" > Locate your signature file > Click "Open" to place your signature (date appears automatically).
- Enter your full name next to your signature.

YOUR ELECTRONIC SIGNATURES VERIFY that the Field Training Officer (FTO) and Trainee attest to the following:

- 1. The FTO(s) provided all instruction, training, and related feedback/comments to the Trainee in accordance with the agency's training requirements for this portion of the Field Training Program.
- 2. The Trainee demonstrated all competencies required for this portion of the Field Training Program.
- 3. If remedial training was performed, the results were reviewed by the appropriate FTO(s) and accepted by the Trainee.
- 4. The final evaluation of the Trainee's performance for this portion of the Field Training Program were approved by the FTO(s) and accepted by the Trainee.

Primary Field Training Officer:	X	Print Full Name:
Trainee:	X	Print Full Name:

IMPORTANT: After signing the Attestation, the file will be "locked" and **CANNOT BE MODIFIED**. If you need to make changes, both signatures must be removed and re-entered after the final revisions have been made.

To remove the electronic signature: Right click on the signature line > Select "Remove" from the menu.

See the following pages for Instructions to Administrators and FTOs

How to Complete Part 5 (Sections 1–18)

INSTRUCTIONS TO ADMINISTRATORS

VOLUME 2 OF THE FIELD TRAINING GUIDE CONSISTS OF 18 SECTIONS WHICH MAKE UP PART 5. Each section is provided as a separate file on the POST website (https://www.post.ca.gov/field-training--police-training.aspx). Prior to submitting your FTP Guide to POST for review, you must complete all 18 sections and include them as part of your Guide.

- 1. Set up: Keep an unchanged copy of each section file as a master for reference. Make a copy of the file to use for your agency-specific entries.
- 2. Front cover (optional): To keep a hard copy of Volume 2 for internal use, you can add your agency name and date to the front cover.
- 3. For each section (1–18):
 - Open the applicable file and add your agency name and date to the header on page 1. (DO NOT change any other headers or footers or alter any other sections of the file.)
 - Below each table:
 - Part A: Enter applicable references from your agency's Policies & Procedure Manual.
 - Part B: Enter your agency's training details.
- 4. After completing ALL sections (1–18), you MUST submit the following materials via flash drive, CD, or DVD to POST for review and approval (do not send printed copies):
 - 1) Your completed FTP Guide
 - FTP Approval Checklist (<u>POST Form 2-230</u>)
 NOTE: Guides submitted without this form <u>will NOT be reviewed</u>.
 - 3) Your Department's Policy & Procedure Manual
- 5. MAIL YOUR ELECTRONIC MEDIA TO:

Commission on POST 860 Stillwater Road, Suite 100 West Sacramento, CA 95605 Attn: Basic Training Bureau (BTB)

6. You will receive status notification within 90 days from the date received.

See next page for Instructions to Field Training Officers

How to Complete Part 5 (Sections 1–18)

INSTRUCTIONS TO FIELD TRAINING OFFICERS (FTOs)

VOLUME 2 OF THE FIELD TRAINING GUIDE CONSISTS OF 18 SECTIONS WHICH MAKE UP PART 5. Each section has been customized by your agency administrator(s) to include references to policies and procedures and training details to meet your agency's Field Training Program requirements. Each file is provided as a separate file. For each section (1–18), complete all tables for each topic.

- 1. **Set up:** Keep an unchanged copy of each section file as a master for reference. Make a copy of the file to use for your training sessions.
- 2. Tracking your training sessions:
 - Upon completing each competency, enter the FTO and trainee names and dates, and how the competency was demonstrated, into the applicable tables.
 - Enter any note-worthy comments related to the trainee's performance.
- 3. If trainee requires remedial training:
 - Enter the FTO and trainee names and dates, and how the competency was remediated, to show that each competency was completed.
 - Enter any additional note-worthy comments related to the trainee's performance.
- 4. **Attestation:** After all competencies have been performed, including any remedial training, the primary FTO and Trainee MUST enter their electronic signatures on the Attestation page (see instructions) to verify that the Trainee has completed this portion of the Field Training Program.

End Section

SECTION 2 Officer Safety Procedures

2.1 – 2.3 COMPETENCY REQUIREMENTS

 2.1 Contact and Cover 2.2 Body Armor 2.3 Officer Survival List of Subtopics Attestation Instructions to Administrators 		Contents
List of Subtopics Attestation		
Instructions to FTOs	List of Attesta	Subtopics ation ctions to Administrators

Note to Administrators

In order for POST to review and approve your agency's Field Training Guide, you MUST submit the following electronic files:

- 1) The POST FTP Approval Checklist (Form 2-230)
- 2) Your department's Policy & Procedure Manual
- 3) Your completed Guide (Volumes 1 & 2), including ALL competency requirements covered in Part 5, Sections 1–18.

LIST OF SUBTOPICS

2.1	CONTAC	CT AND COVER	 2.3	OFFICER	SURV
	2.1.01	Contact Officer Tactics and Responsibilities		2.3.01	Phys
	2.1.02	Cover Officer Tactics and Responsibilities			
	2.1.03	Roles During and After Pursuits and Stops			
	2.1.04	Contact/Cover Officer Positions			
2.2	BODY A	RMOR			
	2.2.01	Protective Body Armor			

/IVAL

sical, Mental, and Emotional Conditioning

5.2 Officer Safety Procedures Page **2** of **13**

SECTION	2 OFFICER SAFETY PR	ROCEDUR	FS							
0_0		ONE ONLY		PHASE 2	PHASE 3 P	HASE 4 PHASE 5				
Trainee				FTO						
2.1	CONTACT AND COVER									
2.1.01	Contact Officer Tactics and F	Responsibil	ities							
	The trainee shall explain and	•		tactics and respo	nsibilities, including					
	A. Primary responsibility de	•		•	D. Issuing all citat					
	witness(es), and reportir			, victiff(s),	•	dence and contraband				
	B. Documenting incident in			s (FIs), etc.)	_	ne radio communications				
	C. Performing pat down an		•	(- 1/ 1	•	ent information to cover offi	cer and med	dical personnel		
Referencels	5):					Case # (f applicable)	Incident #		
, ,	Reference(s):									
	Received Instruction Competency Demonstrated How Remedial Training How									
		I _						How		
	Received Instruction When completed, print full name	Date	Competency Den When completed, print full r		Demonstrated?	Remedial Training When completed, print full name	Date	Remediated?		
FTO:		Date					Date			
FTO: Trainee:		Date			Demonstrated? Field Perform		Date	Remediated? Field Perform		
Trainee:		Date			Demonstrated? Field Perform Role Play Written Test		Date	Remediated? Field Perform Role Play Written Test		
Trainee:	When completed, print full name	Date			Demonstrated? Field Perform Role Play Written Test		Date	Remediated? Field Perform Role Play Written Test		
Trainee:	When completed, print full name	Date			Demonstrated? Field Perform Role Play Written Test		Date	Remediated? Field Perform Role Play Written Test		
Trainee:	When completed, print full name	Date			Demonstrated? Field Perform Role Play Written Test		Date	Remediated? Field Perform Role Play Written Test		
Trainee: Comments	When completed, print full name	Date			Demonstrated? Field Perform Role Play Written Test		Date	Remediated? Field Perform Role Play Written Test		
Trainee: Comments	When completed, print full name (field will expand automatically)		When completed, print full r	name Date	Demonstrated? Field Perform Role Play Written Test Verbal Test		Date	Remediated? Field Perform Role Play Written Test		
Trainee: Comments Additional	When completed, print full name (field will expand automatically) Information:	olicies/Pro	When completed, print full r	Date Date Date Date Date Date Date Date	Demonstrated? Field Perform Role Play Written Test Verbal Test		Date	Remediated? Field Perform Role Play Written Test Verbal Test		
Trainee: Comments Additional	When completed, print full name (field will expand automatically) Information: Part A - Reference Agency Pour MPD Policy - Report Preparence MPD Policy - Traffic Citation	olicies/Properation; MI	cedures, if applicable (6) PD Policy - Search and	700 characters ma. Seizure ations — Issuing (Demonstrated? Field Perform Role Play Written Test Verbal Test Ximum) Citations and Filing	When completed, print full name	Date	Remediated? Field Perform Role Play Written Test Verbal Test		
Trainee: Comments Additional	When completed, print full name (field will expand automatically) Information: Part A - Reference Agency Po MPD Policy - Report Prepa	olicies/Production; MPD I	When completed, print full recedures, if applicable (6) PD Policy - Search and Policy - City Code Viola; MPD Policy - Traffic I	200 characters ma. Seizure ations — Issuing (Function and Re	Demonstrated? Field Perform Role Play Written Test Verbal Test Ximum) Citations and Filing sponsibility	When completed, print full name		Remediated? Field Perform Role Play Written Test Verbal Test		

5.2 Officer Safety Procedures Page **3** of **13**

2.1.01

Part B - Agency Training Details (field will expand automatically)

Displays comprehension of the above listed policies

Trainee shall be instructed on sound safety tactics as it pertains to the above list

2.1.02	Cover Officer Tactics and Respo		rata cavar afficar tactics an	d rosponsil	ailitias ta ingluda.					
	The trainee shall explain and safely demonstrate cover officer tactics and responsibilities to include: A. Approach B. Cover positions with vehicles(s)/person(s) C. Position of advantage D. What to watch for: 1. Hands in pockets or otherwise concealed 2. Weapons or contraband 3. Hostility or anger 4. Approach of other persons or vehicles 5. Symptoms of intoxication or illness 6. Potential reactions and escape									
	6. Potential reactions and	d escape								
Reference ₍		l escape					Case # (If ap	pplicable)	Incident #	

5.2 Officer Safety Procedures Page 4 of 13

Additional	Information:								
2.1.02	Part A - Reference Agency P	olicies/Prod	cedures, if applicable (600 char	acters ma	ximum)				⊠ N/A
2.1.02	Part B - Agency Training Det	t <mark>ails (field w</mark>	vill expand automatically)						
			on sound safety tactics as it p during scenario instruction a						
2.1.03	2.1.03 Roles During and After Pursuits and Stops The trainee shall discuss the roles of the contact and cover officers during and after a pursuit, felony car stop, or foot chase. These shall include: A. Radio responsibilities C. Position to assume after the vehicle or person is stopped B. Firearms/weapons systems D. Officer to officer communication								
Reference(5):						Case # (If o	applicable)	Incident #
	Received Instruction		Competency Demonstrat	ed	How	Remedia	l Training		How
	When completed, print full name	Date	When completed, print full name	Date	Demonstrated? Field Perform	When completed, print	full name	Date	Remediated? Field Perform
FTO:					Role Play				Role Play
Trainee:					☐ Written Test☐ Verbal Test				☐ Written Test☐ Verbal Test
Comments	(field will expand automatically)								

5.2 Officer Safety Procedures Page **5** of **13**

Additional Information:										
2.1.03	Part A - Reference Agency Po	olicies/Pro	cedures, if applicable (600 char	acters max	rimum)				⊠ N/A	
2.1.03	2.1.03 Part B - Agency Training Details (field will expand automatically)									
	 Trainee shall be instructed on sound contact and cover tactics as it pertains to the above list Demonstrates sound tactics during scenario instruction and actual calls for service 									
2.1.04	2.1.04 Contact/Cover Officer Positions The trainee shall safely and effectively demonstrate the responsibilities of both the contact and cover officer positions during the following:									
	A. Calls for Service D. Traffic stops									
	B. "In-progress" calls E. High-speed pursuit, felony stops, and/or foot chases									
	C. Pedestrian stops									
Reference(s):						Incident #				
	Received Instruction		Competency Demonstrated		How	Remedial Training		How		
	When completed, print full name	Date	When completed, print full name	Date	Demonstrated? Field Perform	When completed, print	full name	Date	Remediated? Field Perform	
FTO:					Role Play				Role Play	
Trainee:					☐ Written Test☐ Verbal Test				☐ Written Test☐ Verbal Test	
Comments (field will expand automatically)										

5.2 Officer Safety Procedures Page 6 of 13

Additional Information: N/A 2.1.04 Part A - Reference Agency Policies/Procedures, if applicable (600 characters maximum) 2.1.04 Part B - Agency Training Details (field will expand automatically) Trainee shall be instructed on the responsibilities of both the contact and cover officer as it pertains to the above list Demonstrates competency of officer responsibilities during scenario instruction and actual calls for service 2.2 **BODY ARMOR** 2.2.01 **Protective Body Armor** The trainee shall discuss the benefits, limitations, and characteristics of protective body armor, including: Wearing versus not wearing C. Level of protection against firearms B. Types of body armor D. Level of protection against knives and other penetrating weapons Case # (If applicable) Incident # Reference(s): Received Instruction **Competency Demonstrated Remedial Training** How How **Demonstrated?** Remediated? When completed, print full name When completed, print full name When completed, print full name Date Date Date Field Perform Field Perform FTO: Role Play Role Play ☐ Written Test ☐ Written Test Trainee: Verbal Test Verbal Test

5.2 Officer Safety Procedures Page **7** of **13**

Comments (field will expand automatically)

Additional Information:

2.2.01	Part A - Reference Agency Policies/Procedures, if applicable (600 characters maximum)	□ N/A
	MPD Policy - Body Armor	
	MPD Policy - Rapid Response and Deployment	

2.2.01 Part B - Agency Training Details (field will expand automatically)

- Displays comprehension of the above listed policy
- Trainee shall be instructed on different types of issued body armor as well as body armor safety limitations
- Trainee shall acknowledge understanding that all patrol vehicles are equipped with a rifle rated vest for critical/active shooter incidents (or similar)

5.2 Officer Safety Procedures Page 8 of 13

2.3	OFFICER SURVIVAL							
2.3.01	Physical, Mental, and Emotional Conditioning							
	The trainee shall identify and explain the importance of physical, mental, and emotional conditioning in officer survival, and shall understand the organizational resources available to assist in counseling due to traumatic incidents. This discussion shall minimally include:							
	A. Concept of tactical retreat D. Weapon retention							
	1. Pre-planning (mental scenarios) E. Employee Assistance Program							
	2. Reduction of unnece	(stress management, "keeping o	cool")	Counseling through Human Resources and/or contracted				
	B. Mental conditioning				professiona	•	,	
	1. Will to live			2. Critical incid	dent stress debriefir	ngs		
	2. Continue to fight, re	gardless of	odds		3. Law Enforce	ement Chaplains		
	3. Mental alertness			F.	. Peer Counseling	g		
	4. Self-confidence							
	C. Physical conditioning							
	1. Agency policy on phy	ysical fitnes	s and officer standards					
	2. Role of good health a	and nutrition	on					
Reference(s	:):						Case # (If applicable)	Incident #
	Received Instruction		Competency Demonstrated		How			
	Received Instruction		Competency Demonstrate	ed	How	Remedia	nl Training	How
	Received Instruction When completed, print full name	Date	Competency Demonstrate When completed, print full name	ed Date	Demonstrated?	Remedia When completed, print		Remediated?
FTO:		Date			Demonstrated? Field Perform			Remediated? Field Perform
		Date			Demonstrated?			Remediated?
FTO: Trainee:		Date			Demonstrated? Field Perform Role Play			Remediated? Field Perform Role Play
Trainee:		Date			Demonstrated? Field Perform Role Play Written Test			Remediated? Field Perform Role Play Written Test
Trainee:	When completed, print full name	Date			Demonstrated? Field Perform Role Play Written Test			Remediated? Field Perform Role Play Written Test
Trainee: Comments	When completed, print full name (field will expand automatically)	Date			Demonstrated? Field Perform Role Play Written Test			Remediated? Field Perform Role Play Written Test
Trainee: Comments	When completed, print full name	Date			Demonstrated? Field Perform Role Play Written Test			Remediated? Field Perform Role Play Written Test
Trainee: Comments	When completed, print full name (field will expand automatically) Information:			Date	Demonstrated? Field Perform Role Play Written Test Verbal Test			Remediated? Field Perform Role Play Written Test
Trainee: Comments Additional	When completed, print full name (field will expand automatically) Information:	olicies/Proc	When completed, print full name	Date	Demonstrated? Field Perform Role Play Written Test Verbal Test			Remediated? Field Perform Role Play Written Test Verbal Test
Trainee: Comments Additional	When completed, print full name (field will expand automatically) Information: Part A - Reference Agency Po	olicies/Proc	When completed, print full name	Date	Demonstrated? Field Perform Role Play Written Test Verbal Test			Remediated? Field Perform Role Play Written Test Verbal Test
Trainee: Comments Additional	When completed, print full name (field will expand automatically) Information: Part A - Reference Agency Po	olicies/Proc	When completed, print full name	Date	Demonstrated? Field Perform Role Play Written Test Verbal Test			Remediated? Field Perform Role Play Written Test Verbal Test

5.2 Officer Safety Procedures Page **9** of **13**

2.3.01 Part B - Agency Training Details (field will expand automatically)

- Displays comprehension of the above listed policy
- Trainee shall be instructed on physical, mental and emotional preparation for duty
- Displays understanding of the great importance of preparing and training for the unknown
- Demonstrates ability to deescalate and maintain calm to prevent unnecessary force

See next page for Attestation

5.2 Officer Safety Procedures Page **10** of **13**

Part 5 - Section 2: Officer Safety Procedures

ATTESTATION FOR SECTION 2

TO ENTER YOUR ELECTRONIC SIGNATURE:

- Click on the 'X' in the signature line to activate the signature field > Right click and select "Sign" from the menu.
- Click on "Select Image" > Locate your signature file > Click "Open" to place your signature (date appears automatically).
- Enter your full name next to your signature.

YOUR ELECTRONIC SIGNATURES VERIFY that the Field Training Officer (FTO) and Trainee attest to the following:

- 1. The FTO(s) provided all instruction, training, and related feedback/comments to the Trainee in accordance with the agency's training requirements for this portion of the Field Training Program.
- 2. The Trainee demonstrated all competencies required for this portion of the Field Training Program.
- 3. If remedial training was performed, the results were reviewed by the appropriate FTO(s) and accepted by the Trainee.
- 4. The final evaluation of the Trainee's performance for this portion of the Field Training Program were approved by the FTO(s) and accepted by the Trainee.

	X	_	
Primary Field Training Officer:		Print Full Name:	
	X	-	
Trainee:		Print Full Name:	

IMPORTANT: After signing the Attestation, the file will be "locked" and **CANNOT BE MODIFIED**. If you need to make changes, both signatures must be removed and re-entered after the final revisions have been made.

To remove the electronic signature: Right click on the signature line > Select "Remove" from the menu.

See the following pages for Instructions to Administrators and FTOs

5.2 Officer Safety Procedures Page 11 of 13

How to Complete Part 5 (Sections 1–18)

INSTRUCTIONS TO ADMINISTRATORS

VOLUME 2 OF THE FIELD TRAINING GUIDE CONSISTS OF 18 SECTIONS WHICH MAKE UP PART 5. Each section is provided as a separate file on the POST website (https://www.post.ca.gov/field-training--police-training.aspx). Prior to submitting your FTP Guide to POST for review, you must complete all 18 sections and include them as part of your Guide.

- 1. **Set up:** Keep an unchanged copy of each section file as a master for reference. Make a copy of the file to use for your agency-specific entries.
- 2. **Front cover** (optional): To keep a hard copy of Volume 2 for internal use, you can add your agency name and date to the front cover.
- 3. For each section (1–18):
 - a. Open the applicable file and add your agency name and date to the header on page 1. (DO NOT change any other headers or footers or alter any other sections of the file.)
 - b. Below each table:
 - Part A: Enter applicable references from your agency's Policies & Procedure Manual.
 - Part B: Enter your agency's training details.
- 4. **After completing ALL sections (1–18),** you MUST submit the following materials via flash drive, CD, or DVD to POST for review and approval (do not send printed copies):
 - 1) Your completed FTP Guide
 - 2) FTP Approval Checklist (<u>POST Form 2-230</u>)
 NOTE: Guides submitted without this form will NOT be reviewed.
 - 3) Your Department's Policy & Procedure Manual
- 5. MAIL YOUR ELECTRONIC MEDIA TO:

Commission on POST 860 Stillwater Road, Suite 100 West Sacramento, CA 95605 Attn: Basic Training Bureau (BTB)

6. You will receive status notification within 90 days from the date received.

See next page for Instructions to Field Training Officers

5.2 Officer Safety Procedures Page 12 of 13

How to Complete Part 5 (Sections 1-18)

INSTRUCTIONS TO FIELD TRAINING OFFICERS (FTOs)

VOLUME 2 OF THE FIELD TRAINING GUIDE CONSISTS OF 18 SECTIONS WHICH MAKE UP PART 5. Each section has been customized by your agency administrator(s) to include references to policies and procedures and training details to meet your agency's Field Training Program requirements. Each file is provided as a separate file. For each section (1–18), complete all tables for each topic.

- 1. **Set up:** Keep an unchanged copy of each section file as a master for reference. Make a copy of the file to use for your training sessions.
- 2. Tracking your training sessions:
 - a. Upon completing each competency, enter the FTO and trainee names and dates, and how the competency was demonstrated, into the applicable tables.
 - b. Enter any note-worthy comments related to the trainee's performance.
- 3. If trainee requires remedial training:
 - c. Enter the FTO and trainee names and dates, and how the competency was remediated, to show that each competency was completed.
 - d. Enter any additional note-worthy comments related to the trainee's performance.
- 4. **Attestation:** After all competencies have been performed, including any remedial training, the primary FTO and Trainee MUST enter their electronic signatures on the Attestation page (see instructions) to verify that the Trainee has completed this portion of the Field Training Program.

End Section

5.2 Officer Safety Procedures Page 13 of 13



3.1 – 3.2 COMPETENCY REQUIREMENTS

Contents

- 3.1 Ethical Standards
- 3.2 Agency Orientation

List of Subtopics

Attestation

Instructions to Administrators

Instructions to FTOs

Note to Administrators

In order for POST to review and approve your agency's Field Training Guide, you MUST submit the following electronic files:

- 1) The POST FTP Approval Checklist (Form 2-230)
- 2) Your department's Policy & Procedure Manual
- 3) Your completed Guide (Volumes 1 & 2), including ALL competency requirements covered in Part 5, Sections 1–18.

5.3 Ethics Page **1** of **15**

LIST OF SUBTOPICS

3.1	ETHICAI	STANDARDS
	3.1.01	Ethical Decision Making
	3.1.02	Accepting Responsibility
	3.1.03	Ethical Conduct
	3.1.04	Responsibility Regarding Unlawful/Unethical Acts by Other Officers
	3.1.05	Handling Unethical or Criminal Conduct by Other Officers
	3.1.06	Problems Associated with Unethical Decision Making
	3.1.07	General Orders

3.2	DECISIO	N MAKING
	3.2.01	Limitations of Authority
	3.2.02	Consequences of Inappropriate Discretionary Decisions
	3.2.03	Demonstrating Decision Making

5.3 Ethics Page **2** of **15**

SECTION	3 ETHICS										
	CHECK (ONE ONLY:	: PHASE 1 PHAS	SE 2	PHASE 3 PH	HASE 4 PHA	SE 5				
Trainee				FTO							
Trainee											
3.1	ETHICAL STANDARDS										
3.1.01	Ethical Decision Making										
	The trainee shall identify law enforcement ethical standards (Law Enforcement Code of Ethics, Code of Honor, and the Code of Conduct) and explain or demonstrate how they apply to ethical decision-making.										
Reference(s	;):						Case # (If ap	plicable)	Incident #		
	Received Instruction		Competency Demonstra	ted	How	Remedia	l Training		How		
	When completed, print full name	Date	When completed, print full name	Date	Demonstrated?	When completed, print	full name	Date	Remediated?		
FTO:					Field Perform Role Play				Field Perform Role Play		
Trainee:				+	Written Test				Written Test		
	L				☐ Verbal Test				☐ Verbal Test		
Comments	(field will expand automatically)										
Additional	Information:										
3.1.01	Part A - Reference Agency Po	olicies/Proc	cedures, if applicable (600 cha	racters max	cimum)				□ N/A		
	MPD Policy - Organization	al Structur	e and Responsibility								
	2 . 001										
3.1.01	Part B - Agency Training Details (field will expand automatically)										
	- Displays comprehension of the above listed policy										
			discuss his/her duties and o	bligations							

5.3 Ethics Page **3** of **15**

3.1.02	Accepting Responsibility The trainee shall demonstrate the ability to accept responsibility for his/her actions.									
Reference(s	s):						Case # (If app	plicable)	Incident #	
	Received Instruction When completed, print full name	Date	Competency Demonstrat When completed, print full name	t ed Date	How Demonstrated?	Remedia When completed, prin	al Training	Doto	How Remediated?	
FTO:	when completed, print full frame	Date	when completed, print run name	Date	Field Perform Role Play	when completed, phili	. ruii fiame	Date	Field Perform Role Play	
Trainee:					☐ Written Test☐ Verbal Test				☐ Written Test☐ Verbal Test	
Additional	Comments (field will expand automatically)									
3.1.02		licies/Proc	cedures, if applicable (600 char	racters max	kimum)				□ N/A	
	MPD Policy - Standards of Conduct MPD Policy - Employee Speech, Expression and Social Networking									
3.1.02 Part B - Agency Training Details (field will expand automatically)										
	- Displays comprehension of the above listed policies - Trainee shall be instructed on ethical job performance and accountability - Trainee shall be instructed on the potential ramifications of not accepting responsibility for his/her actions									

5.3 Ethics Page 4 of 15

3.1.03	Ethical Conduct										
	The trainee shall illustrate, th	rough expl	anation or example, the followi	ng aspects	of ethical conduct:						
	that reflect discredit on disrepute, or impair its of the cooperation among mer courtesy, and profession. C. Officers shall not use lan or intimidate another. (R.D. Officers shall conduct the cooperation of the cooperatio	the officer efficient an nemselves i mbers of the nalism in the guage or en effer to age emselves to t implies a	in a manner that will foster de department, showing respect, neir dealing with one another. Ingage in acts that demean, hara ency policy) Doward the public in a civil and service orientation and that wil	ess,	 E. Officers shall treat violators with respect and courtesy, shall guard against employing an officious or over-bearing attitude, shall not use language that may belittle, ridicule, or intimidate the individual, and shall not act in a manner that unnecessarily delays the performance of duty. F. While recognizing the need to demonstrate authority and control over criminal suspects and prisoners, officers shall adhere to the department's policy regarding use-of-force, and shall respect the civil rights of and protect the well-being of those in their charge. 						
Reference(s	Reference(s): Case # (If applicable) Incident #										
	Received Instruction		Competency Demonstrate	ed	How	Remedia	nl Training	How			
	When completed, print full name	Date	When completed, print full name	Date	Demonstrated?	When completed, print	full name Date	Remediated?			
FTO:					Field Perform Role Play			Field Perform Role Play			
Trainee:					☐ Written Test☐ Verbal Test			Written Test Verbal Test			
Comments	(field will expand automatically)										
Additional	Information:										
3.1.03	Part A - Reference Agency Po	olicies/Pro	cedures, if applicable (600 char	acters max	imum)			□ N/A			
	MPD Policy - Standards of Conduct MPD Policy - Employee Speech, Expression and Social Networking Law Enforcement Code of Ethics										

5.3 Ethics Page **5** of **15**

3.1.03

Part B - Agency Training Details (field will expand automatically)

Trainee shall be instructed on ethical practices both on and off duty

	 Trainee shall be reminded of his/her oath to serve the public and expectation to keep their "private life unsullied as an example to all" Displays understanding of ethical expectations 										
3.1.04	The trainee shall recognize his/her responsibility to intervene to stop offenses (unlawful/unethical acts) by other officers in order to maintain or restore professional control over a given situation or to improve the professional quality of future interactions.										
Reference(s	Reference(s): Case # (If applicable) Incident #										
	Received Instruction Competency Demonstrated How When completed, print full name Date When completed, print full name Date Demonstrated? When completed, print full name Date Remedial Training How Remedial Training How Remedial Training Name Remedial Training Name Remedial Training How Remedial Training										
FTO:	O: Field Perform Role Play Written Test								Field Perform Role Play Written Test		
	Comments (field will expand automatically) Verbal Test Verbal Test										
	Information:	/-									
3.1.04 Part A - Reference Agency Policies/Procedures, if applicable (600 characters maximum) MPD Policy - Standards of Conduct											
3.1.04	3.1.04 Part B - Agency Training Details (field will expand automatically)										
3.1.04	Displays complete comprehension of the above listed policy Displays complete comprehension that unlawful/unethical acts has no place in professional law enforcement Trainee shall be instructed on their obligation to intervene when unlawful/unethical acts by other officers are observed Trainee shall be instructed on their obligation to maintain and develop public trust and prevent any acts which diminish this trust										

5.3 Ethics Page **6** of **15**

3.1.05	Handling Unethical or Criminal Conduct by Other Officers The trainee shall identify and evaluate methods for handling unethical or criminal conduct on the part of a fellow officer.										
Reference(5):						Case # (If a)	pplicable)	Incident #		
	Received Instruction		Competency Demonstra	ted	How	Remedi	al Training		How		
	When completed, print full name	Date	When completed, print full name	Date	Demonstrated?	When completed, prin	t full name	Date	Remediated?		
FTO:					Field Perform Role Play				Field Perform Role Play		
Trainee:					☐ Written Test☐ Verbal Test				☐ Written Test☐ Verbal Test		
	Comments (field will expand automatically)										
3.1.05	Information:	lisios/Duo	codures if applicable (COO sho	ractors man	eina uma l				□ N/A		
3.1.05	-	-	cedures, if applicable (600 cha	racters max	Kimum)				□ N/A		
	MPD Policy - Standards of	Conduct									
3.1.05	3.1.05 Part B - Agency Training Details (field will expand automatically)										
 Displays complete comprehension of the above listed policy Shall identify and evaluate methods for handling unethical/criminal conduct to include: intervention, assuming control of call/situation, requesting supervisor or reporting incident to supervisor as soon as practicable 											

5.3 Ethics Page **7** of **15**

3.1.06	Problems Associated with Unethical Decision Making The trainee shall identify and discuss problems associated with some common unethical decisions, including:										
	A. Non-enforcement of sp	ecific laws b	y personal choice		C. Acceptance of	gratuities					
	B. Disproportionate enforce	cement targ	geting specific groups by person	nal	D. Misuse of sick	time, etc.					
Reference(s	Case # (If applicable) Incident #										
	Received Instruction		Competency Demonstrat	ed	How	Remedia	l Training		How		
	When completed, print full name	Date	When completed, print full name	Date	Demonstrated?	When completed, print	full name	Date	Remediated?		
FTO:					Field Perform Role Play				Field Perform Role Play		
Trainee:					☐ Written Test☐ Verbal Test				☐ Written Test☐ Verbal Test		
Comments (field will expand automatically)											
Additional	Information:										
3.1.06	Part A - Reference Agency Po	olicies/Proc	cedures, if applicable (600 chai	racters ma	ximum)				□ N/A		
	* Law Enforcement Code of	of Ethics *									
	MPD Policy - Bias Based Po	_									
	MPD Policy - Standards of MPD Policy - Sick Leave	Conduct									
	TWI D'I Olicy Sick Leave										
3.1.06 Part B - Agency Training Details (field will expand automatically)											
	- Displays complete comprehension of the above listed policies - Trainee shall be instructed on which crimes shall be enforced and which carry officer discretion - Displays understanding of mandated enforcement as well as letter/spirit of the law										

5.3 Ethics Page 8 of 15

3.1.07	General Orders The trainee shall review and 6	explain the	General Orders and/or policy	and proced	ures associated wit	h conduct both on a	nd off duty	<i>'</i> .		
Reference(s	5):						Case # (If a	pplicable)	Incident #	
	Received Instruction		Competency Demonstrat	ed	How	Remedia	l Training		How	
	When completed, print full name	Date	When completed, print full name	Date	Demonstrated?	When completed, prin	full name	Date	Remediated?	
FTO:					Field Perform Role Play				Field Perform Role Play	
Trainee:					☐ Written Test☐ Verbal Test				☐ Written Test☐ Verbal Test	
Comments	omments (field will expand automatically)									
Additional	Information:									
3.1.07	Part A - Reference Agency Po	licies/Pro	cedures, if applicable (600 chai	racters max	kimum)				□ N/A	
	* Law Enforcement Code o	f Ethics *								
	MPD Policy - Standards of	Conduct								
	MPD Policy - Off-Duty Law	Enforcem	ent Actions							
3.1.07	3.1.07 Part B - Agency Training Details (field will expand automatically)									
 Displays complete comprehension of the above listed policies Demonstrates understanding of sworn obligation to properly represent the MPD and the City of Monterey through on-duty and off-duty conduct 										

5.3 Ethics Page **9** of **15**

3.2	DECISION MAKING											
3.2.01	Limitations of Authority											
	The trainee shall explain the	most comn	non limitations of their discreti	onary auth	ority to include:							
	A. Law				D. Community exp	pectations						
	B. Department policy and p	orocedure			E. Officer safety							
	C. Department goals and objectives											
Reference(Reference(s): Case # (If applicable) Incident #											
	Received Instruction		Competency Demonstrat	ted	How	Remedia	al Training		How			
	When completed, print full name	Date	When completed, print full name	Date	Demonstrated?	When completed, prin	t full name	Date	Remediated?			
FTO:					Field Perform				Field Perform			
					Role Play Written Test				Role Play Written Test			
Trainee:	Trainee: Verbal Test Verbal Test											
Additional	Information:											
3.2.01	Part A - Reference Agency P	olicies/Pro	cedures, if applicable (600 chai	racters max	kimum)				□ N/A			
	MPD Policy - Domestic Vic	lence										
	MPD Policy - Use of Force	rence										
	MPD Policy - Community F	Relations										
3.2.01	.01 Part B - Agency Training Details (field will expand automatically)											
			he above listed policies anding of discretion limitation	ons as it au	onlies to his/her s	worn duties						
	2 51011361 4 6 6 5 6 16 6		and a contraction militation	u								

5.3 Ethics Page **10** of **15**

3.2.02 Consequences of Inappropriate Discretionary Decisions											
3.2.02			•	alia awa 41 a wa 2		in alreading as					
	<i>,</i>	potential c	onsequences of inappropriate			including:					
	A. Death or injury				D. Discipline						
	B. Additional crime			I		t to department					
	C. Civil and vicarious liability F. Relationship with the community										
Reference(Reference(s): Case # (If applicable) Incident #										
	Received Instruction Competency Demonstrated How Remedial Training										
	When completed, print full name	Date	When completed, print full name	Date	Demonstrated?	When completed, print	t full name Dat	How Remediated?			
FTO:					Field Perform			Field Perform			
					Role Play Written Test			Role Play Written Test			
Trainee:											
Comments	Comments (field will expand automatically)										
Additional	Information:										
3.2.02	Part A - Reference Agency Po	licies/Proc	cedures, if applicable (600 chai	racters max	rimum)			□ N/A			
	MPD Policy - Standards of 0	Conduct									
	MPD Policy - Community R										
3.2.02	.2.02 Part B - Agency Training Details (field will expand automatically)										
		-		itional ann	dicable policies)						
	Displays understanding of t	ne above	listed policies (and any add	шопагарр	nicable policies)						

5.3 Ethics Page **11** of **15**

2.2.02										
3.2.03	Demonstrating Decision Mal	•								
	Given various scenarios, simu	ilated incid	lents, or calls for service the tra		•		wing are ac	ceptable (decisions:	
	A. Arrest				D. Give verbal war	rning				
	B. Cite and release				E. Take no action					
	C. Give a referral									
Reference(s):						Case # (If a	oplicable)	Incident #	
	Received Instruction Competency Demonstrated How Remedial Training									
	When completed, print full name	Date	When completed, print full name	Date	Demonstrated?	When completed, print	t full name	Date	Remediated?	
FTO:					Field Perform Role Play				Field Perform Role Play	
Trainee:					☐ Written Test☐ Verbal Test				☐ Written Test☐ Verbal Test	
Comments	mments (field will expand automatically)									
Additional	Information:									
3.2.03	Part A - Reference Agency Po	olicies/Pro	cedures, if applicable (600 char	racters max	kimum)				□ N/A	
	MPD Policy - Cite and Rele	ease Policy	/							
3.2.03	3.2.03 Part B - Agency Training Details (field will expand automatically)									
	- Displays understanding of the above listed policy									
		_	on various enforcement option	ons throug	gh verbal and scen	ario based instruc	tion			
			understanding and competer	-						

See next page for Attestation

5.3 Ethics Page **12** of **15**

Part 5 - Section 3: Ethics

ATTESTATION FOR SECTION 3

TO ENTER YOUR ELECTRONIC SIGNATURE:

- Click on the 'X' in the signature line to activate the signature field > Right click and select "Sign" from the menu.
- Click on "Select Image" > Locate your signature file > Click "Open" to place your signature (date appears automatically).
- Enter your full name next to your signature.

YOUR ELECTRONIC SIGNATURES VERIFY that the Field Training Officer (FTO) and Trainee attest to the following:

- 1. The FTO(s) provided all instruction, training, and related feedback/comments to the Trainee in accordance with the agency's training requirements for this portion of the Field Training Program.
- 2. The Trainee demonstrated all competencies required for this portion of the Field Training Program.
- 3. If remedial training was performed, the results were reviewed by the appropriate FTO(s) and accepted by the Trainee.
- 4. The final evaluation of the Trainee's performance for this portion of the Field Training Program were approved by the FTO(s) and accepted by the Trainee.

Primary Field Training Officer:	X	Print Full Name:
Trainee:	X	Print Full Name:

IMPORTANT: After signing the Attestation, the file will be "locked" and **CANNOT BE MODIFIED**. If you need to make changes, both signatures must be removed and re-entered after the final revisions have been made.

To remove the electronic signature: Right click on the signature line > Select "Remove" from the menu.

See the following pages for Instructions to Administrators and FTOs

5.3 Ethics Page **13** of **15**

How to Complete Part 5 (Sections 1–18)

INSTRUCTIONS TO ADMINISTRATORS

VOLUME 2 OF THE FIELD TRAINING GUIDE CONSISTS OF 18 SECTIONS WHICH MAKE UP PART 5. Each section is provided as a separate file on the POST website (https://www.post.ca.gov/field-training--police-training.aspx). Prior to submitting your FTP Guide to POST for review, you must complete all 18 sections and include them as part of your Guide.

- 1. **Set up:** Keep an unchanged copy of each section file as a master for reference. Make a copy of the file to use for your agency-specific entries.
- 2. Front cover (optional): To keep a hard copy of Volume 2 for internal use, you can add your agency name and date to the front cover.
- 3. For each section (1–18):
 - a. Open the applicable file and add your agency name and date to the header on page 1. (DO NOT change any other headers or footers or alter any other sections of the file.)
 - b. Below each table:
 - Part A: Enter applicable references from your agency's Policies & Procedure Manual.
 - Part B: Enter your agency's training details.
- 4. **After completing ALL sections (1–18),** you MUST submit the following materials via flash drive, CD, or DVD to POST for review and approval (do not send printed copies):
 - 1) Your completed FTP Guide
 - 2) FTP Approval Checklist (<u>POST Form 2-230</u>)
 NOTE: Guides submitted without this form *will NOT be reviewed*.
 - 3) Your Department's Policy & Procedure Manual
- 5. MAIL YOUR ELECTRONIC MEDIA TO:

Commission on POST 860 Stillwater Road, Suite 100 West Sacramento, CA 95605 Attn: Basic Training Bureau (BTB)

6. You will receive status notification within 90 days from the date received.

See next page for Instructions to Field Training Officers

5.3 Ethics Page **14** of **15**

How to Complete Part 5 (Sections 1-18)

INSTRUCTIONS TO FIELD TRAINING OFFICERS (FTOs)

VOLUME 2 OF THE FIELD TRAINING GUIDE CONSISTS OF 18 SECTIONS WHICH MAKE UP PART 5. Each section has been customized by your agency administrator(s) to include references to policies and procedures and training details to meet your agency's Field Training Program requirements. Each file is provided as a separate file. For each section (1–18), complete all tables for each topic.

- 1. **Set up:** Keep an unchanged copy of each section file as a master for reference. Make a copy of the file to use for your training sessions.
- 2. Tracking your training sessions:
 - a. Upon completing each competency, enter the FTO and trainee names and dates, and how the competency was demonstrated, into the applicable tables.
 - b. Enter any note-worthy comments related to the trainee's performance.
- 3. If trainee requires remedial training:
 - c. Enter the FTO and trainee names and dates, and how the competency was remediated, to show that each competency was completed.
 - d. Enter any additional note-worthy comments related to the trainee's performance.
- 4. **Attestation:** After all competencies have been performed, including any remedial training, the primary FTO and Trainee MUST enter their electronic signatures on the Attestation page (see instructions) to verify that the Trainee has completed this portion of the Field Training Program.

End Section

5.3 Ethics Page **15** of **15**

SECTION 4 Use of Force

4.1 – 4.2 COMPETENCY REQUIREMENTS

Contents

- 4.1 Legal and Ethical Issues
- 4.2 Force Options

List of Subtopics

Attestation

Instructions to Administrators

Instructions to FTOs

Note to Administrators

In order for POST to review and approve your agency's Field Training Guide, you MUST submit the following electronic files:

- 1) The POST FTP Approval Checklist (Form 2-230)
- 2) Your department's Policy & Procedure Manual
- 3) Your completed Guide (Volumes 1 & 2), including ALL competency requirements covered in Part 5, Sections 1–18.

LIST OF SUBTOPICS

4.1 LEGAL AND ETHICAL ISSUES

4.2 FORCE OPTIONS

- 4.1.01 Legal and Ethical Considerations
- 4.1.02 Agency Policy and Liability
- 4.1.03 Ethical Conduct

4.2.01 Explanation of Force Options and Examples

5.4 Use of Force Page 2 of 10

SECTION	4 USE OF FORCE							
	СНЕСК (ONE ONLY:	PHASE 1 PHASE	SE 2	PHASE 3 P	HASE 4 PHA	SE 5	
Trainee				FTO				
•				-				
4.1	LEGAL AND ETHICAL ISSU	ES						
4.1.01	Legal and Ethical Considerat	ions						
	The trainee shall review and	discuss the	legal and ethical consideration	ns pertainin	g to the use of force	e and "reasonable fo	orce."	
Reference(s	s): Penal Code <u>835</u> , <u>835a, 843</u> , <u>1</u>	98					Case # (If applicable)	Incident #
	Received Instruction		Competency Demonstra	ted	How	Remedia	al Training	How
	When completed, print full name	Date	When completed, print full name	Date	Demonstrated?	When completed, print	full name Date	Remediated?
FTO:					Field Perform Role Play			Field Perform Role Play
					Written Test			Written Test
Trainee:					☐ Verbal Test			☐ Verbal Test
Comments	(field will expand automatically)							
Additional	Information:							
4.1.01	Part A - Reference Agency Po	olicies/Proc	edures, if applicable (600 cha	racters max	kimum)			□ N/A
	MPD Policy - Use of Force							
	•							
4.1.01	Part B - Agency Training Det	ails (field wi	ill expand automatically)					
			ension of the above listed p					
	- Demonstrates und	lerstanding	g of the legal and ethical co	nsideratio	ns pertaining to th	ne use of force and	reasonable force	

5.4 Use of Force Page **3** of **10**

4.1.02	Agency Policy and Liability The trainee shall explain agency policy regarding the use of physical force or deadly force, and the legal ramifications and civil liability for both the officer and the agency.									
Reference(s	;):						Case # (If applicable)	Incident #		
	Received Instruction		Competency Demonstrated		How	Remedia	al Training	How		
	When completed, print full name	Date	When completed, print full name	Date	Demonstrated?	When completed, print	full name Date	Remediated?		
FTO:					Field Perform Role Play			Field Perform Role Play		
Trainee:					Written Test Verbal Test			Written Test Verbal Test		
	(field will expand automatically) Information:									
Additional										
4.1.02	Part A - Reference Agency Po	olicies/Proc	cedures, if applicable (600 char	racters max	rimum)			☐ N/A		
	MPD Policy - Use of Force									
4 1 02	Part P. Agancy Training Dat	oils (field w	ill overand automatically)							
4.1.02	Part B - Agency Training Deta									
	 Displays comprehension of the above listed policy Demonstrates complete understanding of when physical and deadly force options are justified Demonstrates complete understanding of the legal ramifications and civil liability connected with the use of physical/deadly force 									

4.1.03	Justification of Deadly Force								
	The trainee shall identify and	evaluate si	tuations that do and do not jus	stify the use	e of deadly force.				
Reference(s	5):						Case # (If app	olicable)	Incident #
	Received Instruction	Received Instruction Competency Demonstrated		ed	How	Remedia	al Training		How
	When completed, print full name	Date	When completed, print full name	Date	Demonstrated?	When completed, print	full name	Date	Remediated?
FTO:					Field Perform Role Play				Field Perform Role Play
Trainee:					☐ Written Test☐ Verbal Test				☐ Written Test☐ Verbal Test
Comments	(field will expand automatically)	_							
Additional	Information:								
4.1.03	Part A - Reference Agency Po	licies/Proc	edures, if applicable (600 char	acters max	imum)				□ N/A
	MPD Policy - Use of Force								
4.1.03	Part R - Agency Training Deta	ils (field wi	Il expand automatically)						
			he above listed policy uring scenario based instruc	ction situa	tions that do and	do not justify the	use of dead	ly force	

4.2 FORCE OPTIONS

4.2.01 Explanation of Force Options and Examples

The trainee shall explain what is meant by 'force options' and provide examples of each that would fall within legal and moral limits, to minimally include:

- A. Nonverbal/police presence
- B. Verbal (tactical communication)
- C. Physical (weaponless)
- D. Less lethal weapons, including:
 - 1. Chemical Agents
 - a. The trainee shall explain the regulations governing the use of chemical agents, including the follow-up procedures for those to whom they have been applied, and the reporting procedures in cases where they were used.
 - 2. Impact Weapons
 - b. The trainee shall know when and how to effectively use the police baton and other impact weapons in an authorized manner.
 - c. The trainee shall identify the areas of the body recognized as baton/impact weapon "target" areas.
 - d. The trainee shall identify those vital body areas that are potentially lethal when struck by a baton/impact weapon.

- 3. Additional Less-Lethal Weapons
 - e. The trainee shall identify additional agency-approved lesslethal weapons (e.g., Stun guns, TASER®, PepperBall®, and/or bean bag weapons, etc.)
- E. Deadly force

The trainee shall explain considerations to be made when determining whether or not to resort to the use of deadly force. These considerations shall minimally include:

- 1. Type of crime and suspects(s) involved
- 2. Threat to the lives of innocent persons
- 3. Laws and agency policies
- 4. Officer's present capabilities
- F. Capabilities of officer's weapon

Reference(s	Reference(s):							pplicable)	Incident #
	Received Instruction		Competency Demonstrated		How	Remedial Training			How
1	When completed, print full name	Date	When completed, print full name	Date	Demonstrated?	When completed, print	full name	Date	Remediated?
FTO:					☐ Field Perform ☐ Role Play				Field Perform Role Play
Trainee:					☐ Written Test☐ Verbal Test				☐ Written Test☐ Verbal Test
Comments	(field will expand automatically)								

Additional Information:

4.2.01	Part A - Reference Agency Policies/Procedures, if applicable (600 characters maximum)	☐ N/A
	MPD Policy - Use of Force	
	MPD Policy - Firearms	
	MPD Policy - Conducted Energy Device	
4.2.01	Part B - Agency Training Details (field will expand automatically)	
4.2.01	Tare b Agency Training Details (Jiela will expand datomatically)	
	- Displays comprehension of the above listed policies	
	- Demonstrates a clear understanding of what force options are available and how they would fall within legal and moral limits	

See next page for Attestation

Demonstrates competent decision making as it pertains to force options

Part 5 - Section 4: Agency Orientation/Department Policies

ATTESTATION FOR SECTION 1

TO ENTER YOUR ELECTRONIC SIGNATURE:

- Click on the 'X' in the signature line to activate the signature field > Right click and select "Sign" from the menu.
- Click on "Select Image" > Locate your signature file > Click "Open" to place your signature (date appears automatically).
- Enter your full name next to your signature.

YOUR ELECTRONIC SIGNATURES VERIFY that the Field Training Officer (FTO) and Trainee attest to the following:

- 1. The FTO(s) provided all instruction, training, and related feedback/comments to the Trainee in accordance with the agency's training requirements for this portion of the Field Training Program.
- 2. The Trainee demonstrated all competencies required for this portion of the Field Training Program.
- 3. If remedial training was performed, the results were reviewed by the appropriate FTO(s) and accepted by the Trainee.
- 4. The final evaluation of the Trainee's performance for this portion of the Field Training Program were approved by the FTO(s) and accepted by the Trainee.

Primary Field Training Officer:	X	Print Full Name:
Trainee:	X	Print Full Name:

IMPORTANT: After signing the Attestation, the file will be "locked" and **CANNOT BE MODIFIED**. If you need to make changes, both signatures must be removed and re-entered after the final revisions have been made.

To remove the electronic signature: Right click on the signature line > Select "Remove" from the menu.

See the following pages for Instructions to Administrators and FTOs

5.4 Use of Force Page 8 of 10

How to Complete Part 5 (Sections 1–18)

INSTRUCTIONS TO ADMINISTRATORS

VOLUME 2 OF THE FIELD TRAINING GUIDE CONSISTS OF 18 SECTIONS WHICH MAKE UP PART 5. Each section is provided as a separate file on the POST website (https://www.post.ca.gov/field-training--police-training.aspx). Prior to submitting your FTP Guide to POST for review, you must complete all 18 sections and include them as part of your Guide.

- 1. **Set up:** Keep an unchanged copy of each section file as a master for reference. Make a copy of the file to use for your agency-specific entries.
- 2. Front cover (optional): To keep a hard copy of Volume 2 for internal use, you can add your agency name and date to the front cover.
- 3. For each section (1–18):
 - a. Open the applicable file and add your agency name and date to the header on page 1. (DO NOT change any other headers or footers or alter any other sections of the file.)
 - b. Below each table:
 - Part A: Enter applicable references from your agency's Policies & Procedure Manual.
 - Part B: Enter your agency's training details.
- 4. **After completing ALL sections (1–18),** you MUST submit the following materials via flash drive, CD, or DVD to POST for review and approval (do not send printed copies):
 - 1) Your completed FTP Guide
 - 2) FTP Approval Checklist (POST Form 2-230)
 NOTE: Guides submitted without this form will NOT be reviewed.
 - 3) Your Department's Policy & Procedure Manual
- 5. MAIL YOUR ELECTRONIC MEDIA TO:

Commission on POST 860 Stillwater Road, Suite 100 West Sacramento, CA 95605 Attn: Basic Training Bureau (BTB)

6. You will receive status notification within 90 days from the date received.

See next page for Instructions to Field Training Officers

5.4 Use of Force Page **9** of **10**

How to Complete Part 5 (Sections 1-18)

INSTRUCTIONS TO FIELD TRAINING OFFICERS (FTOs)

VOLUME 2 OF THE FIELD TRAINING GUIDE CONSISTS OF 18 SECTIONS WHICH MAKE UP PART 5. Each section has been customized by your agency administrator(s) to include references to policies and procedures and training details to meet your agency's Field Training Program requirements. Each file is provided as a separate file. For each section (1–18), complete all tables for each topic.

- 1. **Set up:** Keep an unchanged copy of each section file as a master for reference. Make a copy of the file to use for your training sessions.
- 2. Tracking your training sessions:
 - a. Upon completing each competency, enter the FTO and trainee names and dates, and how the competency was demonstrated, into the applicable tables.
 - b. Enter any note-worthy comments related to the trainee's performance.
- 3. If trainee requires remedial training:
 - c. Enter the FTO and trainee names and dates, and how the competency was remediated, to show that each competency was completed.
 - d. Enter any additional note-worthy comments related to the trainee's performance.
- 4. **Attestation:** After all competencies have been performed, including any remedial training, the primary FTO and Trainee MUST enter their electronic signatures on the Attestation page (see instructions) to verify that the Trainee has completed this portion of the Field Training Program.

End Section

5.4 Use of Force Page **10** of **10**

Patrol Vehicle Operations

5.1 – 5.6 COMPETENCY REQUIREMENTS

	Contents								
5.1	Patrol Vehicle Inspections	List of Subtopics							
5.2	Patrol Vehicle Operation Safety	Attestation							
5.3	SAFE Driving	Instructions to Administrators							
5.4	Use of Seatbelts	Instructions to FTOs							
5.5	Emergency Vehicle Operations/Pursuits								
5.6	Vehicle Operation Liability								

Note to Administrators

In order for POST to review and approve your agency's Field Training Guide, you MUST submit the following electronic files:

- 1) The POST FTP Approval Checklist (Form 2-230)
- 2) Your department's Policy & Procedure Manual
- 3) Your completed Guide (Volumes 1 & 2), including ALL competency requirements covered in Part 5, Sections 1–18.

LIST OF SUBTOPICS

5.1	PATROL	. VEHICLE INSPECTION	5.4	USE OF SEATBELTS			
	5.1.01 5.1.02	Purposes of Vehicle Inspections Vehicle Components		5.4.01	Seatbelt Use during Routine and Emergency Driving Conditions and Tactical Seatbelt Removal		
	5.1.03	Requests for Vehicle Service	5.5	PATROL	L VEHICLE OPERATION SAFETY		
	5.1.04 5.1.05	Vehicle Maintenance Pre-Shift Inspection		5.5.01 5.5.02	Agency Policy Driver Tactics		
5.2	2 PATROL VEHICLE OPERATION SAFETY		_	5.5.03	Continuing vs. Terminating Pursuits		
	5.2.01	Approved Driving Techniques		5.5.04	Handling Emergency Response or Pursuit		
	5.2.02	Stopping Distance	5.6	VEHICLI	E OPERATION LIABILITY		
	5.2.03 5.2.04	Defensive Driving Driver Attitude		5.6.01 5.6.02	"Rules of the Road" Vehicle Code Exemptions		
5.3	SITUATI	ON-APPROPRIATE, FOCUSED, EDUCATED (SAFE) DRIVING		5.6.03	Exemption Requirements		
	5.3.01	Applying SAFE Driving Techniques	•	5.5.04	Liability for Death, Injury or Property Damage		
	5.3.02	Ongoing Driving Instruction/Training					
	5.3.03	Potential Risks Related to Inappropriate Driving					
	5 3 04	Driver Fatigue					

5.3.05 Driving Safely

5.5 Patrol Vehicle Operations Page **2** of **29**

SECTION	5 PATROL VEHICLE O	PERATIO	NS									
	CHECK (ONE ONLY	: PHASE 1	PHASE 2	P	HASE 3	РН	ASE 4	РНА	SE 5		
Trainee					FTO							
E 4	DATECH VEHICLE INCRECT	IONG										
5.1	PATROL VEHICLE INSPECT											
5.1.01	Purposes of Vehicle Inspections											
	The trainee shall explain the	purposes o	f a vehicle inspecti	on prior to drivin	g. These	e shall minir	mally inc	lude:				
	A. Prevention of accidents C. Reduction of maintenance and repair costs											
	B. Promotion of operational efficiency D. Location of contraband, evidence, or property											
Reference(s	Reference(s): Case # (If applicable) Incident #											
	Received Instruction		Competen	cy Demonstrated		How		Remedia	l Training		How	
	When completed, print full name	Date	When completed, pr	int full name [Date	Demonstra	ated?	When co	ompleted, print	full name	Date	Remediated?
FTO:						Field Per Role Play						Field Perform Role Play
Trainee:						Written Verbal To						☐ Written Test☐ Verbal Test
Commonts												
Comments:												
Comments.											1	
Comments.					·	_						
Comments.					,		55.					
	Information:											
		olicies/Pro	cedures, if applica	ole (600 characte	rs maxii	mum)						□ N/A
Additional	Information: Part A - Reference Agency Po MPD Policy - Vehicle Use		cedures, if applical	ole (600 characte	rs maxii	mum)						N/A
Additional	Information: Part A - Reference Agency Pour MPD Policy - Vehicle Use MPD Policy - Vehicle Main	tenance						460 - Pr	isonar Tr	ansnort)		□ N/A
Additional	Information: Part A - Reference Agency Po MPD Policy - Vehicle Use	tenance						460 - Pr	isoner Tra	ansport)		N/A

5.5 Patrol Vehicle Operations Page **3** of **29**

Trainee shall be instructed of the purpose and importance of proper vehicle maintenance

Demonstrates thorough patrol vehicle searches (At start of shift, after prisoner transport, at end of shift)

5.1.01

Part B - Agency Training Details (field will expand automatically)

Displays comprehension of the above listed policy

Displays understanding of proper/regular vehicle maintenance

5.1.02	Vehicle Components								
	The trainee shall describe the	e location a	nd use of the following:						
	A. Rear door locks				G. Radio				
	B. Trunk and hood release			H. Spare tire					
	C. Firearms/weapon releas			I. Spare tire relea	ise				
	D. Emergency lights and sir	S	,	J. Jack and handle					
	E. Flares				K. Engine fluid compartments and dip sticks				
	F. First-aid equipment								
Reference(s	:):						Case # (If applicable	e) Incident #	
	Received Instruction		Competency Demonstrat	ed	How	Remedi	al Training	How	
	When completed, print full name	Date	When completed, print full name	Date	Demonstrated?	When completed, prin	t full name Date	Remediated?	
FTO:					Field Perform Role Play			Field Perform Role Play	
					Written Test			Written Test	
Trainee:					☐ Verbal Test			☐ Verbal Test	
Comments:									

5.5 Patrol Vehicle Operations Page **4** of **29**

Additional	Information:							
5.1.02	Part A - Reference Agency Po	olicies/Prod	cedures, if applicable (600 char	acters max	ximum)			⊠ N/A
5.1.02	Part P. Assurer Training Date	ila (fialal	ill averaged avetage attiantly)					
5.1.02	Part B - Agency Training Deta	ilis (fiela w	ili expana automatically)					
			n patrol vehicle functions, micle inspections showing con					
5.1.03	Requests for Vehicle Service The trainee shall explain agen	ncy policy r	egarding requests for vehicle se	ervice in th	e field.			
Reference(5):						Case # (If applicable)	Incident #
	Received Instruction		Competency Demonstrat	ed	How		Remedial Training	
	When completed, print full name	Date	When completed, print full name	Date	Demonstrated?	When completed, print	full name Date	How Remediated?
FTO:					Field Perform			Field Perform
					Role Play Written Test			Role Play Written Test
Trainee:					☐ Verbal Test			☐ Verbal Test
Comments								
Additional	Information:							
5.1.03	Part A - Reference Agency Po	licies/Pro	cedures, if applicable (600 char	acters max	kimum)			☐ N/A
	MPD Policy - Vehicle Use (F	Procedure	2 7030 - Vehicle Maintenance	e and Rep	air)			
	, , , , , , , , , , , , , , , , , , ,			,				

5.5 Patrol Vehicle Operations Page **5** of **29**

5.1.03

Part B - Agency Training Details (field will expand automatically)

	 Trainee shall be instructed on procedure for requesting vehicle service in the field Displays comprehension of the above listed policy and process for requesting vehicle service 									
5.1.04	The trainee shall explain agency policy regarding proper maintenance of police vehicles. This explanation shall minimally include: A. The procedure for regular maintenance and service of patrol vehicles B. The procedure for turning in and requesting repair for a damaged or mechanically deficient vehicle									
Reference(s):						Case # (If applicabl	e) Incident #		
	Received Instruction		Competency Demonstrat	ed	How	Remedia	l Training	How		
	When completed, print full name	Date	When completed, print full name	Date	Demonstrated?	When completed, print	full name Date	Remediated?		
FTO:					☐ Field Perform☐ Role Play			Field Perform Role Play		
Trainee:					☐ Written Test☐ Verbal Test			☐ Written Test☐ Verbal Test		
Comments:	Comments:									
Additional	Additional Information:									
5.1.04	Part A - Reference Agency Po	olicies/Pro	cedures, if applicable (600 char	acters ma	ximum)			□ N/A		
	MPD Policy - Vehicle Use (Procedure	2 7030 - Vehicle Maintenance	e and Rep	pair)					
5.1.04	Part B - Agency Training Det	ails (field w	ill expand automatically)							
	 Displays comprehension of the above listed policy Trainee shall be instructed on the proper procedure for vehicle maintenance, requesting repair and documentation completion Trainee demonstrates competency through proper inspections, requests for damage repair and documentation 									

5.5 Patrol Vehicle Operations Page 6 of 29

5.1.05 Pre-Shift Inspection										
3.1.03	The trainee shall conduct a pre-shift inspection of the patrol vehicle, to include:									
	A. Visual check of vehicle etB. Tires for wear and propeC. Inspection of the trunk forD. Operations check of the	exterior for da er inflation for the spare to vehicle equip	·	 E. Inspection of the firearms/weapons release systems F. Inspection of vehicle interior that includes checking behind the sun visors, in the glove box, and beneath the seats for contraband, evidence, property, or items left from a previous shift 						
Reference(s):						Case # (If applicat	ble) Incident #		
	Received Instruction	ed	How	Remedia	al Training	How				
	When completed, print full name	Date	When completed, print full name	Date	Demonstrated?	When completed, print	t full name Dat			
FTO:					Field Perform Role Play			Field Perform Role Play		
Trainee:					☐ Written Test ☐ Verbal Test			Written Test Verbal Test		
Comments:										
Additional	Information:									
5.1.05	Part A - Reference Agency Po	olicies/Proce	edures, if applicable (600 char	acters max	kimum)			□ N/A		
	MPD Policy - Vehicle Use (Procedure 7	7030 - Vehicle Maintenance	e and Rep	air)					
5.1.05	Part B - Agency Training Deta	ails (field will	l evnand automatically)							
3.1.03										
	- Demonstrates proper/thorough pre-shift vehicle inspection for damage, function, contraband and mandated equipment									

5.5 Patrol Vehicle Operations Page **7** of **29**

5.2	5.2 PATROL VEHICLE OPERATION SAFETY								
5.2.01	Approved Driving Techniques								
	The trainee shall review and explain agency policy on approved driving techniques, including:								
	A. Backing				D. Passing				
	B. Parking				E. Excessive spee	d			
	C. Right-of-way violations								
Reference(s):						Case # (If appli	cable)	Incident #
	Received Instruction		Competency Demonstrat	ed	How	Remedia	al Training		How
	When completed, print full name	Date	When completed, print full name	Date	Demonstrated?	When completed, prin	t full name	Date	Remediated?
FTO:					Field Perform Role Play				Field Perform Role Play
Trainee:					Written Test				Written Test
					☐ Verbal Test				☐ Verbal Test
Comments:									
Additional Information:									
5.2.01	Part A - Reference Agency Po	olicies/Prod	cedures, if applicable (600 chai	racters max	rimum)				⊠ N/A
5.1.01	Part B - Agency Training Deta	ails (field w	ill expand automatically)						
	- Demonstrates safe	driving te	echniques						
	- Displays understanding of public safety being paramount and explains how driving practices can induce or prevent hazards								

5.5 Patrol Vehicle Operations Page 8 of 29

5.2.02											
	The trainee shall discuss the factors which influence the overall stopping distance of a vehicle, including:										
	A. Driver condition				E. Reaction time a	and distance					
	B. Vehicle condition				F. Braking distance	ce					
	C. Environmental condition	s, including	g road surfaces		G. Knowledge of a	anti-lock braking sys	tem				
	D. Vehicle speeds										
Reference(s	5):						Case # (If ap	oplicable)	Incident #		
	Received Instruction	ted	How	Remedial Training			How				
	When completed, print full name	Date	When completed, print full name	Date	Demonstrated?	When completed, prin	nt full name	Date	Remediated?		
FTO:					Field Perform Role Play				Field Perform Role Play		
Tusinası					Written Test				Written Test		
Trainee:					☐ Verbal Test				☐ Verbal Test		
Additional	Information:										
5.2.02	Part A - Reference Agency Pe	olicies/Prod	cedures, if applicable (600 chai	racters ma	ximum)				⊠ N/A		
	,	•	, ,		,						
5.2.02	Part B - Agency Training Det	ails (field w	ill expand automatically)								
		-	atrol vehicle function, capab	ilitiae and	limitations						
			ie importance to only opera			her training and	skill level				
	• •	•	ie importance to be ever adj	•				risk to th	ne public		

5.5 Patrol Vehicle Operations Page **9** of **29**

5.2.03	Defensive Driving The trainee shall identify the components of defensive driving, including:									
	A. Driver attitude B. Driver skill C. Vehicle capability D. Seat belt usage									
Reference(s):						Case # (If ap	pplicable)	Incident #	
	11000						edial Training		How Remediated?	
FTO: Trainee:	When completed, print full name	Date	When completed, print full name	Date	Demonstrated? Field Perform Role Play Written Test Verbal Test	When completed, prin	t full name	Date	Field Perform Role Play Written Test Verbal Test	
Comments	Comments:									
Additional	Information:									
Part A - Reference Agency Policies/Procedures, if applicable (600 characters maximum) MPD Policy - Officer Response to Calls MPD Policy - Vehicle Pursuits MPD Policy - Seat Belts										
5.2.03	Part B - Agency Training Det	ails (field w	ill expand automatically)							
	 Displays comprehension of the above listed policies Demonstrates competent defensive driving skills and clear thinking while operating a city vehicle 									

5.5 Patrol Vehicle Operations Page **10** of **29**

5.2.04	Driver Attitude									
5.2.04										
	The trainee shall identify driver attitudes that can contribute to the occurrence of traffic accidents, including:									
	A. Overconfidence C. "Road rage"									
	B. Impatience D. Self righteousness									
Reference(s	5):						Case # (If applicable)	Incident #		
	Received Instruction Competency Demonstrated How Reme						al Training	How		
	When completed, print full name	Date	When completed, print full name	Date	Demonstrated?	When completed, prin	t full name Date	Remediated?		
FTO:					Field Perform			Field Perform		
					Role Play Written Test			Role Play Written Test		
Trainee:					☐ Verbal Test			☐ Verbal Test		
Comments	:									
Additional	Information:									
5.2.04	Part A - Reference Agency P	olicies/Pro	cedures, if applicable (600 cha	racters ma	ximum)			□ N/A		
	Law Enforcement Code of	of Ethics								
	MPD Policy - Officer Respo	onse to Ca	lls							
	MPD Policy - Standards of	Conduct								
5.2.04	Part B - Agency Training Det	ails (field w	vill expand automatically)							
	- Displays compreh	ension of t	the above listed policies and	the Law F	Inforcement Code	of Ethics				
			ontrolling emotions and exe				v vehicle			
		_	ne need to put public and off					a scene		
		_	ficer safety can be jeopardiz		•	• •	•			

5.5 Patrol Vehicle Operations Page **11** of **29**

5.3	SITUATION-APPROPRIATE, FOCUSED, EDUCATED (SAFE) DRIVING										
5.3.01	Applying SAFE Driving Techn	-									
	The trainee will understand a	nd demon	strate the application of SAFE d	riving durin	g routine and eme	rgency situations. Th	ne elements of SA	FE driving include:			
	 A. "Situation-Appropriate" - officers to modify their d encountered in a patrol of 1. Routine patrol vs. "C 	riving for t driving env	ironment, for example:	В	B. The trainee will understand that the "appropriateness" of his/her dr style for the conditions present is also dictated by agency policy. F supervisors, managers, and department heads will reinforce what driving attitudes are "appropriate" for specific situations.						
	2. School zone vs. rural		•	C	C. "Focused" – addresses the many concerns related to roadway						
		eeways an	d commercial/ business/indust	rial	position/conditions, distractions, fatigue, multi-tasking, equipment, and driver capabilities.						
	4. Driving in inclement vs. ideal dry/clear w		nd/or at night /or daylight conditions	D	in- service/ong	efers to training (aca oing) and policy, and oly knowledge gained	I the need for the I in these areas to	o his/her daily			
Reference(s	ence(s): Case # (If applicable) Incident #										
	Received Instruction		Competency Demonstrate	ed	How	Remedia	al Training	How			
	When completed, print full name	Date	When completed, print full name	Date	Demonstrated?	When completed, print	e Remediated?				
FTO:					Field Perform Role Play			Field Perform Role Play			
Trainee:					☐ Written Test☐ Verbal Test			Written Test Verbal Test			
Comments:							<u>.</u>				
Additional	Information:										
5.3.01	Part A - Reference Agency Po	olicies/Pro	cedures, if applicable (600 char	acters maxi	mum)			□ N/A			
	MPD Policy - Officer Response to Calls MPD Policy - Vehicle Pursuits										

5.5 Patrol Vehicle Operations Page 12 of 29

Displays understanding of the ever constant changes in driving environment and the need to adjust driving practices accordingly to

5.3.01

Part B - Agency Training Details (field will expand automatically)

Displays comprehension of the above listed policies

ensure pubic/officer safety - Demonstrates ability to perform SAFE driving practices in all environments as it applies to the above listed scenarios										
The trainee will understand the importance of the following critical areas of driving instruction and be able to explain how ongoing exposure and training in each area can benefit the trainee in the application of SAFE driving: A. Use of Law Enforcement Driving Simulators in addition to Emergency Vehicle Operations Courses in ongoing and in-service training B. Speeds officers are expected to encounter in routine and emergency driving D. Use of interference vehicle(s) to simulate actual roadway conditions										
Reference(s): Case # (If applicable) Incident #										
Received Instruction				How			How			
When completed, print full name	Date	When completed, print full name	Date	Field Perform Role Play Written Test Verbal Test	When completed, print	full name Date	Remediated? Field Perform Role Play Written Test Verbal Test			
Comments:										
Information:										
Part A - Reference Agency Policies/Procedures, if applicable (600 characters maximum) MPD Policy - Operational Agreements / Protocols / Procedures / MOUs / Forms (Procedure 2030 - Training Procedures)										
	Ongoing Driving Instruction/ The trainee will understand teach area can benefit the tra A. Use of Law Enforcement Vehicle Operations Cour B. Speeds officers are expeditiving s): Received Instruction When completed, print full name	Ongoing Driving Instruction/Training The trainee will understand the importate each area can benefit the trainee in the A. Use of Law Enforcement Driving Sim Vehicle Operations Courses in ongoton B. Speeds officers are expected to end driving Speeds officers are expected to end driving Received Instruction When completed, print full name Date Information: Part A - Reference Agency Policies/Production	Ongoing Driving Instruction/Training The trainee will understand the importance of the following critical are each area can benefit the trainee in the application of SAFE driving: A. Use of Law Enforcement Driving Simulators in addition to Emergen Vehicle Operations Courses in ongoing and in-service training B. Speeds officers are expected to encounter in routine and emerger driving s): Received Instruction Competency Demonstrate When completed, print full name Date When completed, print full name Information: Part A - Reference Agency Policies/Procedures, if applicable (600 char	Ongoing Driving Instruction/Training The trainee will understand the importance of the following critical areas of driving each area can benefit the trainee in the application of SAFE driving: A. Use of Law Enforcement Driving Simulators in addition to Emergency Vehicle Operations Courses in ongoing and in-service training B. Speeds officers are expected to encounter in routine and emergency driving s): Received Instruction Competency Demonstrated When completed, print full name Date When completed, print full name Date Information: Part A - Reference Agency Policies/Procedures, if applicable (600 characters max)	Ongoing Driving Instruction/Training The trainee will understand the importance of the following critical areas of driving instruction and be each area can benefit the trainee in the application of SAFE driving: A. Use of Law Enforcement Driving Simulators in addition to Emergency Vehicle Operations Courses in ongoing and in-service training D. Use of interfere B. Speeds officers are expected to encounter in routine and emergency driving Splant	Ongoing Driving Instruction/Training The trainee will understand the importance of the following critical areas of driving instruction and be able to explain how each area can benefit the trainee in the application of SAFE driving: A. Use of Law Enforcement Driving Simulators in addition to Emergency Vehicle Operations Courses in ongoing and in-service training D. Use of interference vehicle(s) to sin B. Speeds officers are expected to encounter in routine and emergency driving Sp.: Received Instruction Competency Demonstrated How Demonstrated? When completed, print full name Date Pemonstrated? When completed, print full name Date When completed, print full name Noile Play Written Test Verbal Test Information: Part A - Reference Agency Policies/Procedures, if applicable (600 characters maximum)	Ongoing Driving Instruction/Training The trainee will understand the importance of the following critical areas of driving instruction and be able to explain how ongoing exposure each area can benefit the trainee in the application of SAFE driving: A. Use of Law Enforcement Driving Simulators in addition to Emergency Vehicle Operations Courses in ongoing and in-service training D. Use of interference vehicle(s) to simulate actual roadw. B. Speeds officers are expected to encounter in routine and emergency driving Sp.: Case # (if applicable)			

5.5 Patrol Vehicle Operations Page 13 of 29

5.3.02

Part B - Agency Training Details (field will expand automatically)

Displays comprehension of above listed policy

- Displays understanding of the need for frequent training to maintain driving skills and safety/policy awareness										
5.3.03	Potential Risks Related to Inappropriate Driving The trainee will be made aware that routine and emergency patrol driving are among the most critically serious and potentially dangerous functions of a law enforcement officer. There is a real and ever present risk of injury or death to officers and members of the public when an officer drives in a manner unsafe for conditions, beyond their capabilities, or beyond the capabilities of their patrol vehicle. Between 2003 and 2010, more officers were injured or killed in traffic accidents than in assaults. In addition, severe criminal and/or civil sanctions can be imposed on the law enforcement officer and/or organization as a result of unsafe vehicle operation. The trainee will be made aware of these facts and will relate the importance of SAFE driving to the FTO. The trainee will continually demonstrate SAFE driving practices throughout the FTO program in preparation for continued SAFE driving throughout his/her law enforcement career.									
Reference(s	practices throughout the FTO program in preparation for continued SAFE driving throughout his/her law enforcement career. Case # (If applicable) Incident #									
							al Training t full name Date	How Remediated?		
FTO:					Field Perform Role Play Written Test			Field Perform Role Play Written Test		
Trainee:					☐ Verbal Test			☐ Verbal Test		
Comments.										
Additional	Information:									
5.3.03	Part A - Reference Agency P	olicies/Prod	cedures, if applicable (600 char	acters max	kimum)			□ N/A		
	MPD Policy - Officer Response	onse to Cal	lls							

5.5 Patrol Vehicle Operations Page **14** of **29**

Verbally recognizes the necessity to always operate a city vehicle within his/her and the vehicle's capabilities as well as being ever

Verbally acknowledges the inherent risk of injury or death to the public and officers during all driving conditions

5.3.03

Part B - Agency Training Details (field will expand automatically)

mindful of roadway conditions/hazards

Displays comprehension of the above listed policy

5.3.04	Driver Fatigue									
	The trainee shall discuss the	effects of d	river fatigue, including:							
	A. Lower visual efficiency				E. Lack of awaren	ess				
	B. Slower reaction time				F. Mood changes					
	C. Reduced attentiveness G. Reduced judgment ability									
	D. Memory lapses H. Risk of falling asleep at the wheel									
Reference(s	5):						Case # (If o	applicable)	Incident #	
	Received Instruction		Competency Demonstrate	ed	How	Remedia	al Training		How	
	When completed, print full name	Date	When completed, print full name	Date	Demonstrated?	When completed, prin	t full name	Date	Remediated?	
FTO:					Field Perform Role Play				Field Perform Role Play	
Trainee:					☐ Written Test				☐ Written Test	
					☐ Verbal Test				☐ Verbal Test	
Comments										
Additional	Information:									
5.3.04	Part A - Reference Agency P	olicies/Pro	cedures, if applicable (600 char	acters max	kimum)				⊠ N/A	

5.5 Patrol Vehicle Operations Page 15 of 29

5.3.04	Part B -	Agency Training Details (field will expand automatically)
	-	Displays understanding of necessity to be prepared for duty (maintain fitness, ensure quality sleep, mental preparation) Displays understanding of how fatigue (physical and mental) can negatively affect his/her ability to operate a motor vehicle safely

5.3.05	Driving Safely				1				
	The trainee shall drive the vel	hicle in a sa	afe and alert manner complying	g with all la	iws, regulations, and	policies.			
Reference(s	;):						Case # (If appl	licable)	Incident #
	Received Instruction		Competency Demonstrat	ted	How	Remedia	al Training		How
	When completed, print full name	Date	When completed, print full name	Date	Demonstrated?	When completed, print	t full name	Date	Remediated?
FTO:					Field Perform Role Play				Field Perform Role Play
Trainee:					Written Test Verbal Test				☐ Written Test ☐ Verbal Test
Comments:					Verbarrest				Verbarrest
Additional Information:									
Auditional	Information:								
5.3.05		olicies/Proc	cedures, if applicable (600 chai	racters max	ximum)				□ N/A
	Part A - Reference Agency Po	olicies/Proc	edures, if applicable (600 cha	racters max	ximum)				□ N/A
		-		racters max	ximum)				□ N/A
	Part A - Reference Agency Po	onse to Cal		racters max	ximum)				□ N/A
	Part A - Reference Agency Po MPD Policy - Vehicle Use MPD Policy - Officer Respo	onse to Cal		racters max	ximum)				□ N/A
	Part A - Reference Agency Po MPD Policy - Vehicle Use MPD Policy - Officer Respo MPD Policy - Vehicle Pursu	onse to Cal		racters max	ximum)				□ N/A
	Part A - Reference Agency Po MPD Policy - Vehicle Use MPD Policy - Officer Respo MPD Policy - Vehicle Pursu	onse to Cal uits	lls	racters max	ximum)				□ N/A
5.3.05	Part A - Reference Agency Po MPD Policy - Vehicle Use MPD Policy - Officer Respo MPD Policy - Vehicle Pursu MPD Policy - Seat Belts Part B - Agency Training Deta	onse to Cal uits ails (field w	ill expand automatically)	racters max	ximum)				□ N/A
5.3.05	Part A - Reference Agency Po MPD Policy - Vehicle Use MPD Policy - Officer Respo MPD Policy - Vehicle Pursu MPD Policy - Seat Belts Part B - Agency Training Deta - Displays comprehe	onse to Cal uits ails (field w	ill expand automatically) the above listed policies		, , , , , , , , , , , , , , , , , , ,	lert manner, while	e keeping pul	blic/off	
5.3.05	Part A - Reference Agency Po MPD Policy - Vehicle Use MPD Policy - Officer Respo MPD Policy - Vehicle Pursu MPD Policy - Seat Belts Part B - Agency Training Deta - Displays comprehe	onse to Cal uits ails (field w	ill expand automatically)		, , , , , , , , , , , , , , , , , , ,	lert manner, while	e keeping pul	blic/off	

5.5 Patrol Vehicle Operations Page **16** of **29**

5.4	USE OF SEATBELTS										
5.4.01	Seatbelt Use during Routine	and Emerg	gency Driving Conditions and T	actical Sea	tbelt Removal						
			garding the use of seatbelts who matically increases the chance						e seatbelt in		
	•	if such prac	seatbelt as the patrol vehicle stice is allowed by agency policithe seatbelt.			•	•	•	•		
			It use (and tactical removal of noving it during a safe and opport				trainee is h	abitually v	vearing the		
Reference(s	s):						Case # (If o	applicable)	Incident #		
	Received Instruction		Competency Demonstra	ted	How	Remedia	al Training		How		
	When completed, print full name	Date	When completed, print full name	Date	Demonstrated?	When completed, prin	t full name	Date	Remediated?		
FTO:					Field Perform				Field Perform		
					Role Play Written Test				Role Play Written Test		
Trainee:	Trainee: Verbal Test Verbal Test Written 1est Verbal Test										
Comments											
Additional	Information:										
5.4.01	Part A - Reference Agency P	olicies/Pro	cedures, if applicable (600 cha	racters ma	ximum)				☐ N/A		
	MPD Policy - Seat Belts										
	•										
5.4.01	5.4.01 Part B - Agency Training Details (field will expand automatically)										
	 Displays comprehension of the above listed policy Trainee shall be instructed that the use of a seat belt is mandatory under most driving conditions Displays understanding of the inherent risk of injury or death if he/she does not wear their seatbelt while operating a city vehicle 										

5.5 Patrol Vehicle Operations Page **17** of **29**

5.5	EMERGENCY VEHICLE OPE	RATIONS	/PURSUITS							
5.5.01	Agency Policy									
	The trainee shall review and	explain the	agency's policy concerning pu	rsuits and (Code 3 driving.					
Reference(Reference(s):									
	Received Instruction Competency Demonstrated How Remed								How	
	When completed, print full name	Date	When completed, print full name	Date	Demonstrated?	When completed, print			Remediated?	
FTO:					Field Perform Role Play				Field Perform Role Play	
Trainee:					Written Test Verbal Test				Written Test Verbal Test	
Comments	Comments:									
Additiona	Information:									
5.5.01	Part A - Reference Agency Po	olicies/Prod	cedures, if applicable (600 cha	racters max	kimum)				□ N/A	
	MPD Policy - Vehicle Pursuits MPD Policy - Officer Response to Calls									
5.5.01	5.5.01 Part B - Agency Training Details (field will expand automatically)									
	Displays complete comprehension of the above listed policies									

5.5 Patrol Vehicle Operations Page **18** of **29**

5.5.02	.02 Driver Tactics The trainee shall identify the tactics that should be utilized by the driver of an emergency vehicle while in a pursuit or during any other emergency response. These tactics shall minimally include:									
	A. Slowing for intersectionsB. Careful observation at crC. Caution when passing ot	ross streets				ness for any unforese anned route of trave		onse situations		
Reference(s	;):						Case # (If applicable)	Incident #		
	Received Instruction		Competency Demonstrat		How		al Training	How		
FTO: Trainee:	When completed, print full name	Date	When completed, print full name	Date	Demonstrated? Field Perform Role Play Written Test Verbal Test	When completed, print	t full name Date	Remediated? Field Perform Role Play Written Test Verbal Test		
Comments:										
Additional	Information:									
5.5.02	Part A - Reference Agency Po	olicies/Proc	cedures, if applicable (600 char	acters max	rimum)			□ N/A		
	MPD Policy - Vehicle Pursuits MPD Policy - Officer Response to Calls									
5.5.02	5 02 Part R - Agency Training Details (field will eynand automatically)									
 5.5.02 Part B - Agency Training Details (field will expand automatically) Displays comprehension of the above listed policies Displays understanding of safety tactics which should be exercised while in a pursuit or during any other emergency response Identifies the hazards of not adhering to these safety practices 										

5.5 Patrol Vehicle Operations Page 19 of 29

5.5.03	Continuing vs. Terminating Pursuits The trainee shall discuss those factors to consider in determining whether to continue or terminate/abandon a pursuit. These factors shall minimally include:									
			_	ner to cont	inue or terminate/a	bandon a pursuit. I	nese factors shall mi	nimally include:		
	A. Amount of other traffic (id pedestrian)	I			o potential likelihoo	d of injury to		
	B. Road hazards and road c				innocent persons or damage to property F. Whether vehicle or driver can be identified					
	C. Environmental condition				F. Whether vehicle	e or driver can be id	entified			
	D. Capability and condition	of patrol ve	hicle and driver							
Reference(s	Reference(s): Case # (If applicable) Incident #									
	Received Instruction		Competency Demonstrat	ed	How	Remedia	l Training	How		
	When completed, print full name	Date	When completed, print full name	Date	Demonstrated?	When completed, print	full name Date	Remediated?		
FTO:					Field Perform Role Play			Field Perform Role Play		
-					Written Test			Written Test		
Trainee:					☐ Verbal Test			☐ Verbal Test		
Comments:										
Additional	Information:									
5.5.03	Part A - Reference Agency Po	olicies/Proce	edures, if applicable (600 char	acters max	rimum)			□ N/A		
	MPD Policy - Vehicle Pursu	uits								
5.5.03	5.03 Part B - Agency Training Details (field will expand automatically)									
	- Displays comprehension of the above listed policy									
			in determining to continue	or termina	ate/abandon a pui	rsuit				
			•		•		if sound judgment	is not used		
	 Displays a complete understanding of the reasons for terminating a pursuit and the possible liabilities if sound judgment is not used Demonstrates the ability to always make public and officer safety priority 									

5.5 Patrol Vehicle Operations Page **20** of **29**

5.5.04	Handling Emergency Response or Pursuit Given a simulated or an actual emergency response or pursuit, the trainee shall demonstrate safe and effective driving practices.									
Reference(s	;):						Case # (If a	ipplicable)	Incident #	
	Received Instruction		Competency Demonstrat	ed	How	Remedia	al Training		How	
	When completed, print full name	Date	When completed, print full name	Date	Demonstrated?	When completed, prin	t full name	Date	Remediated?	
FTO:					Field Perform Role Play				Field Perform Role Play	
					Written Test				Written Test	
Trainee:					☐ Verbal Test				☐ Verbal Test	
	Comments:									
Additional	Information:									
5.5.04	Part A - Reference Agency Po	olicies/Pro	cedures, if applicable (600 chai	racters max	kimum)				☐ N/A	
	MPD Policy - Vehicle Pursu	ıits								
	MPD Policy - Officer Respo		lls							
5.5.04	Part B - Agency Training Deta	ails (field w	ill expand automatically)							
	 Displays comprehension of the above listed policies Trainee shall be instructed on emergency response and pursuit driving tactics, through verbal and practical instruction Demonstrates competent ability to utilize safe and effective driving practices during emergency response scenario based training and actual calls for service 									

5.5 Patrol Vehicle Operations Page **21** of **29**

5.6	VEHICLE OPERATION LIABILITY								
5.6.01	"Rules of the Road" The trainee shall discuss how driver.	an officer (operating a patrol vehicle unde	er non-eme	rgency conditions is	s subject to the same			
Reference(s	5):						Case # (If a	pplicable)	Incident #
	Received Instruction Competency Demonstrated How Reme								How
FTO:	When completed, print full name	Date	When completed, print full name	Date	Field Perform Role Play Written Test	When completed, print	full name	Date	Remediated? Field Perform Role Play Written Test
Trainee:					☐ Verbal Test				☐ Verbal Test
	Information:								
5.6.01		olicies/Proc	edures, if applicable (600 char	ractors may	vimum)				□ N/A
3.0.01	MPD Policy - Officer Respo			ucters mux	amumj				□ N/A
	Wil D'Folicy - Officer Respo	onse to car	13						
5.6.01	Part B - Agency Training Det	ails (field w	ill expand automatically)						
	- Trainee shall ackn	owledge th	he above listed policy neir obligation to observe all ne potential for hazards and					_	•

5.5 Patrol Vehicle Operations Page 22 of 29

										
5.6.02	Vehicle Code Exemptions									
	The trainee shall explain the situations in which the driver of an authorized emergency vehicle is exempt from the Vehicle Code provisions listed in Section 21055, including:									
	A. Responding to an emerg	gency call		1	C. In pursuit of a v	violator				
	B. Engaged in a rescue operation D. Responding to a fire alarm									
							Case # (If applicabl	/e) Incident #		
Reference(s	i):						Case # (I) applicable	e) micident #		
	Received Instruction		Competency Demonstrate	ed	How	Remedia	al Training	How		
ı	When completed, print full name	Date	When completed, print full name	Date	Demonstrated?	When completed, print	full name Date	Remediated?		
FTO:					Field Perform Role Play			Field Perform Role Play		
Trainee:					☐ Written Test☐ Verbal Test			☐ Written Test☐ Verbal Test		
Comments:										
Additional	Information:									
5.6.02	Part A - Reference Agency P	olicies/Prod	cedures, if applicable (600 char	acters max	kimum)			□ N/A		
	MPD Policy - Vehicle Pursu	uits								
	MPD Policy - Officer Respo	onse to Cal	lls							
5.6.02	Part B - Agency Training Details (field will expand automatically)									
	- Displays comprehension of the above listed policies									
			hich he/she is exempt from	the Vehic	le Code provisions	(listed in section 2	21055) while op	erating an		
	authorized emergency ve		,			•	<i>,</i> '	Ü		

5.5 Patrol Vehicle Operations Page 23 of 29

5.6.03	Exemption Requirements The trainee shall explain the exemption requirements of the Vehicle Code regarding the use of red lights and siren under Sections 21055(b) and 21807.										
Reference(s	· .	<u> </u>	·				Case # (If a		Incident #		
	Received Instruction		Competency Demonstrat	ted	How	Remed	ial Training		How		
FTO:	When completed, print full name	Date	When completed, print full name	Date	Demonstrated? Field Perform Role Play Written Test	When completed, pri	ıt full name	Date	Remediated? Field Perform Role Play Written Test		
Trainee:					☐ Verbal Test				Verbal Test		
Additional	Additional Information:										
5.6.03	Part A - Reference Agency Po	licies/Proc	cedures, if applicable (600 cha	racters ma.	ximum)				□ N/A		
	MPD Policy - Vehicle Pursui MPD Policy - Officer Respon		ls								
5.6.03	Part B - Agency Training Deta	ils (field w	ill expand automatically)								
	 Displays comprehension of the above listed policies The trainee shall explain the exemption requirements of the Vehicle Code regarding the use of red lights and siren under Sections 21055(b) and 21807 										

5.5 Patrol Vehicle Operations Page **24** of **29**

5.6.04	Liability for Death, Injury or		=										
	The trainee shall explain the conditions under which he/she and/or their agency may be held liable for deaths, injury or property damage which occur while an emergency vehicle is being operated with red lights and siren (Code 3), including:												
	an emergency vehicle is bein	g operated	with red lights and siren (Code	3), includir	ng:								
	A. Failure to drive with due	regard for	the safety of all persons	I	•		ency call, not in the i						
			a written policy on police purs	uits in	•	•	olator of the law, or	when					
	compliance with Vehicle	Code 1700	4.7		responding to o	other emergencies.							
	C. A negligent or wrongful	act or omis	sion by an employee of a public										
	entity.												
Reference(s	Case # (If applicable) Incident #												
nejerence(s	<i>.</i>				I								
	Received Instruction Competency Demonstrated How Remedial Training How												
	When completed, print full name	full name Date	Remediated?										
FTO:					Field Perform			Field Perform					
					Role Play			Role Play					
Trainee:	□ Written Test □ Written Test □ Verbal Test □ Verbal Test												
Comments:					ı			,					
Additional	Information:												
5.6.04	Part A - Reference Agency P	olicies/Prod	cedures, if applicable (600 chai	acters max	imum)			⊠ N/A					
		,	course, in approache (eee en ar		,								
5.6.04	Part B - Agency Training Det	ails (field w	ill expand automatically)										
	- Trainee shall dem	onstrate II	nderstanding of the condition	ins linder i	which he/she and	/or the MPD may	he held liable for d	eaths injury or					
			an emergency vehicle is bei			•		catilis, illijai y oi					
			derstanding that emergency	•				ue regard for					
	the safety of all persons a	•		response (acco flot relieve fi	min, ner mont the d	acy to arrive with a	ac regula for					
	· · · · · · · · · · · · · · · · · · ·		·y nding that under most circur	nstance th	e need to protect	t life and property	outweighs the nee	d to annrehend					
	a suspect or arrive on scer		_	instance th	ic fiecd to protect	e me and property	outweights the net	a to apprenent					
	a suspect of arrive off seef	01 011 111	oracine quickly										

5.5 Patrol Vehicle Operations Page **25** of **29**

See next page for Attestation

5.5 Patrol Vehicle Operations Page **26** of **29**

Part 5 - Section 5: Patrol Vehicle Operations

ATTESTATION FOR SECTION 5

TO ENTER YOUR ELECTRONIC SIGNATURE:

- Click on the 'X' in the signature line to activate the signature field > Right click and select "Sign" from the menu.
- Click on "Select Image" > Locate your signature file > Click "Open" to place your signature (date appears automatically).
- Enter your full name next to your signature.

YOUR ELECTRONIC SIGNATURES VERIFY that the Field Training Officer (FTO) and Trainee attest to the following:

- 1. The FTO(s) provided all instruction, training, and related feedback/comments to the Trainee in accordance with the agency's training requirements for this portion of the Field Training Program.
- 2. The Trainee demonstrated all competencies required for this portion of the Field Training Program.
- 3. If remedial training was performed, the results were reviewed by the appropriate FTO(s) and accepted by the Trainee.
- 4. The final evaluation of the Trainee's performance for this portion of the Field Training Program were approved by the FTO(s) and accepted by the Trainee.

Primary Field Training Officer:	X	Print Full Name:
Trainee:	X	Print Full Name:

IMPORTANT: After signing the Attestation, the file will be "locked" and **CANNOT BE MODIFIED**. If you need to make changes, both signatures must be removed and re-entered after the final revisions have been made.

To remove the electronic signature: Right click on the signature line > Select "Remove" from the menu.

See the following pages for Instructions to Administrators and FTOs

5.5 Patrol Vehicle Operations Page 27 of 29

How to Complete Part 5 (Sections 1–18)

INSTRUCTIONS TO ADMINISTRATORS

VOLUME 2 OF THE FIELD TRAINING GUIDE CONSISTS OF 18 SECTIONS WHICH MAKE UP PART 5. Each section is provided as a separate file on the POST website (https://www.post.ca.gov/field-training--police-training.aspx). Prior to submitting your FTP Guide to POST for review, you must complete all 18 sections and include them as part of your Guide.

- 1. **Set up:** Keep an unchanged copy of each section file as a master for reference. Make a copy of the file to use for your agency-specific entries.
- 2. Front cover (optional): To keep a hard copy of Volume 2 for internal use, you can add your agency name and date to the front cover.
- 3. For each section (1–18):
 - a. Open the applicable file and add your agency name and date to the header on page 1. (DO NOT change any other headers or footers or alter any other sections of the file.)
 - b. Below each table:
 - Part A: Enter applicable references from your agency's Policies & Procedure Manual.
 - Part B: Enter your agency's training details.
- 4. After completing ALL sections (1–18), you MUST submit the following materials via flash drive, CD, or DVD to POST for review and approval (do not send printed copies):
 - 1) Your completed FTP Guide
 - FTP Approval Checklist (<u>POST Form 2-230</u>)
 NOTE: Guides submitted without this form <u>will NOT be reviewed</u>.
 - 3) Your Department's Policy & Procedure Manual
- 5. MAIL YOUR ELECTRONIC MEDIA TO:

Commission on POST 860 Stillwater Road, Suite 100 West Sacramento, CA 95605 Attn: Basic Training Bureau (BTB)

6. You will receive status notification within 90 days from the date received.

See next page for Instructions to Field Training Officers

5.5 Patrol Vehicle Operations Page 28 of 29

How to Complete Part 5 (Sections 1-18)

INSTRUCTIONS TO FIELD TRAINING OFFICERS (FTOs)

VOLUME 2 OF THE FIELD TRAINING GUIDE CONSISTS OF 18 SECTIONS WHICH MAKE UP PART 5. Each section has been customized by your agency administrator(s) to include references to policies and procedures and training details to meet your agency's Field Training Program requirements. Each file is provided as a separate file. For each section (1–18), complete all tables for each topic.

- 1. **Set up:** Keep an unchanged copy of each section file as a master for reference. Make a copy of the file to use for your training sessions.
- 2. Tracking your training sessions:
 - a. Upon completing each competency, enter the FTO and trainee names and dates, and how the competency was demonstrated, into the applicable tables.
 - b. Enter any note-worthy comments related to the trainee's performance.
- 3. If trainee requires remedial training:
 - c. Enter the FTO and trainee names and dates, and how the competency was remediated, to show that each competency was completed.
 - d. Enter any additional note-worthy comments related to the trainee's performance.
- 4. **Attestation:** After all competencies have been performed, including any remedial training, the primary FTO and Trainee MUST enter their electronic signatures on the Attestation page (see instructions) to verify that the Trainee has completed this portion of the Field Training Program.

End Section

5.5 Patrol Vehicle Operations Page 29 of 29



Community Relations/Professional Demeanor

6.1 – 6.6 COMPETENCY REQUIREMENTS

Contents									
6.1	Community Relations and Service								
6.2	Professional Demeanor and Communications Cultural Diversity								
6.4	Racial Profiling								
6.5	Crime Prevention								
6.6	COP/POP								
List of	Subtopics								
Attesta	ation								
Instruc	ctions to Administrators								
Instruc	ctions to FTOs								

Note to Administrators

In order for POST to review and approve your agency's Field Training Guide, you MUST submit the following electronic files:

- 1) The POST FTP Approval Checklist (Form 2-230)
- 2) Your department's Policy & Procedure Manual
- 3) Your completed Guide (Volumes 1 & 2), including ALL competency requirements covered in Part 5, Sections 1–18.

LIST OF SUBTOPICS

6.1	COMMU	JNITY RELATIONS AND SERVICE	6.4	RACIAL	PROFILING
	6.1.01	Agency Responsibilities		6.4.01	Racial Profiling Prohibited and Damaging
	6.1.02	Community Service		6.4.02	Profiling Behavior
	DDOFFC	CIONAL DENAFANIOR AND COMMUNICATIONS		6.4.03	Constitutional Amendments
6.2		SIONAL DEMEANOR AND COMMUNICATIONS	_	6.4.04	Community History
	6.2.01	Professional Principles		6.4.05	Agency Policy
	6.2.02	Citizen Evaluations		6.4.06	Focusing on Behavior
	6.2.03	Inappropriate Verbal Language/Communication			_
	6.2.04	Inappropriate Nonverbal Language/Communication	6.5	CRIME F	PREVENTION
	6.2.05	Explaining Actions to Citizens		6.5.01	Citizen Support
	6.2.06	Phone Communication		6.5.02	Forms of Crime Prevention
	6.2.07	Other Forms of Communication	6.6	сомми	UNITY-ORIENTED/PROBLEM-ORIENTED POLICING (COP/POP)
6.3	CULTUR	AL DIVERSITY		6.6.01	Community/Problem Oriented Policing and Community Priorities
	6.3.01	Community Cultures		6.6.02	The Crime Triangle
	6.3.02	Cultural Motivations and Biases		6.6.03	Working with the Community to Solve Problems
	6.3.03	Increasing Trust within Communities		6.5.04	Leadership in Community-Developed Problem Solving
				6.5.05	Problem-Solving Model

SECTION 6 COMMUNITY RELATIONS/PROFESSIONAL DEMEANOR												
	СНЕСК С	ONE ONLY:	PHASE 1	PHAS	E 2 🔲 I	PHASE 3	PHAS	SE 4 PHA	SE 5			
Trainee					FTO							
6.1	COMMUNITY RELATIONS	AND SERV	ICE									
6.1.01	Agency Responsibilities											
	The trainee shall explain the	agency's re	sponsibilities to co	ommunity ser	rvice.							
Reference(s): Case # (If applicable) Incident #												
	Received Instruction		Competen	cy Demonstrat	ed	How		Remedia	al Training		How	
	When completed, print full name	Date	When completed, pr	rint full name	Date	Demonstrat		When completed, print	full name	Date	Remediated?	
FTO:						Field Perf Role Play					Field Perform Role Play	
						Written T					Written Test	
Trainee:						☐ Verbal Te	st				☐ Verbal Test	
Comments	(field will expand automatically)											
Additional	Information:											
6.1.01	Part A - Reference Agency Po	olicies/Proc	edures, if applica	ble (600 char	racters max	imum)					⊠ N/A	

6.1.01 Part B - Agency Training Details (field will expand automatically)

- Trainee shall be instructed on his/her obligation to provide first class service to the community he/she has sworn to serve
- Displays understanding of, and demonstrates ability to carry out, the various types of services provided by the MPD to include:
- a. Routine patrol to deter and observe crime and enforce applicable laws.
- b. Address public needs and concerns as they arise.
- c. Work with and educate the public to ensure a decent quality of life.
- d. Outreach to Monterey homeless population and provide available resources such as shelter information/assistance or mental health professional assistance.

6.1.02	Community Service The trainee shall identify the	agency's ro	oles and responsibilities in prov	iding comn	nunity service. Thos	e roles may include:	:				
	A. To protect life and prope	erty			G. Community par	tnerships, such as:					
	B. To maintain order				H. Community Ori	ented Policing Servi	ces (COPS)				
	C. Crime prevention				l. Police Athletic I	_eague/Police Activi	ties League (PAL)				
	D. Public education			,	J. Drug Abuse Res	sistance Education (DARE)				
	E. Delivery of service K. Any other agency-approved programs										
	F. Enforcement of laws										
Reference():						Case # (If applicable)	Incident #			
	Received Instruction		Competency Demonstrat	ed	How	Remedia	al Training	How			
	When completed, print full name	Date	When completed, print full name	Date	Demonstrated?	When completed, print	t full name Date	Remediated?			
FTO:					Field Perform Role Play			Field Perform Role Play			
-					Written Test			Written Test			
Trainee:					☐ Verbal Test			☐ Verbal Test			
Comments	(field will expand automatically)										

	-1	-1		·	1			c _	rm	4	٠.		
Λ	~	a	11	n	กวเ	ш	ın	rn	rm	າລາ		٦n	•
_	u	u	14	v	па			ıv		ıaı		,,,	•

6.1.02	Part A - Reference Agency Po	olicies/Prod	cedures, if applicable (600 char	acters max	imum)				⊠ N/A			
6.1.02 Part B - Agency Training Details (field will expand automatically)												
	- Trainee shall be instructed on this agency's roles and responsibilities in providing community service											
	- Demonstrates und	derstandin	g and ability to execute thes	e respons	ibilities as they ap	ply to his/her duti	es					
6.2	PROFESSIONAL DEMEANO	OR AND CO	OMMUNICATIONS									
6.2.01	Professional Principles											
	The trainee shall identify the enforcement.	basic princ	iples that generally apply to pro	ofessions, a	nd discuss how tho	se principles relate	to the profe	ession of la	aw			
Reference(s	s):						Case # (If a	pplicable)	Incident #			
	Received Instruction		Competency Demonstrat	ed	How	Remedia	l Training		How			
	When completed, print full name	Date	When completed, print full name	Date	Demonstrated?	When completed, print	full name	Date	Remediated?			
FTO:					Field Perform Role Play				☐ Field Perform☐ Role Play			
Trainee:					☐ Written Test☐ Verbal Test				☐ Written Test☐ Verbal Test			
Comments	(field will expand automatically)											

Additiona	l Info	rmation:
-----------	--------	----------

6.2.01	Part A - Reference Agency P	olicies/Pro	cedures, if applicable (600 cha	racters max	kimum)			□ N/A				
	*Law Enforcement Code of											
	MPD Policy - Standards of	Conduct										
6.2.01	6.2.01 Part B - Agency Training Details (field will expand automatically)											
	- Displays comprehension of the above listed policy											
	- Trainee demonstrates understanding of basic principals as they apply to professions in general and how they relate to the profession											
	of law enforcement - Demonstrates und	derstandir	ng of professional law enforc	ement and	d the expectation	of conduct, ethica	l and moral standa	rds				
	- Demonstrates understanding of professional law enforcement and the expectation of conduct, ethical and moral standards											
6.2.02	Citizen Evaluations											
	The trainee shall explain the	various me	ethods by which citizens evalua	te law enfo	rcement agencies a	and their officers.						
Reference(5):						Case # (If applicable)	Incident #				
	Received Instruction		Competency Demonstra	ted	How	Remedia	al Training	How				
	Signature	Date	Signature	Date	Demonstrated?	Signature	Date	Remediated?				
FTO:					Field Perform Role Play			Field Perform Role Play				
Trainee:					☐ Written Test☐ Verbal Test			☐ Written Test☐ Verbal Test				
Comments							•					

Additional Information:

6.2.02	Part A - Reference Agency Policies/Procedures, if applicable (600 characters maximum)											
	•	nent - Valu Conduct	sion Statement* - *Montere les* - *Law Enforcement Co	•	•	1 *						
6.2.02	Part B - Agency Training Det	ails (field w	ill expand automatically)									
	- Displays complete understanding of the MPD Mission, Vision and Values Demonstrates understanding of public persention, public expectation and our obligation to the public's peeds											
	 Demonstrates understanding of public perception, public expectation and our obligation to the public's needs Displays understanding of the need to always be a positive representation of the MPD and the law enforcement profession 											
	 Displays understanding of the need to always be a positive representation of the MPD and the law enforcement profession Displays understanding of the public's right to file formal complaints against MPD members and the process for carrying this out 											
	<u> </u>		<u> </u>	•		<u> </u>		, ,				
6.2.03	3.2.03 Inappropriate Verbal Language/Communication											
		_	which could contribute to a neg	gative resp	onse from the publi	c, including:						
	A. Profanity				C. Offensive terms	s regarding gender,	race, ethni	city, sexua	l orientation,			
	B. Derogatory remarks				nationality, reli	gion, and/or socioed	conomic sta	atus				
Reference(s):						Case # (If a	ipplicable)	Incident #			
	Received Instruction		Competency Demonstrat	ed	How	Remedia	al Training		How			
	When completed, print full name	Date	When completed, print full name	Date	Demonstrated?	When completed, print	full name	Date	Remediated?			
FTO:					Field Perform Role Play				☐ Field Perform☐ Role Play			
Trainee:	Traineer Written Test Written Test											
	Comments (field will expand automatically)											
Comments	(улета wiii ехрана айсоталсану)											

Additional	Information:								
6.2.03	Part A - Reference Agency Policies/Proc	edures, if applicable (600 characters max	imum)			□ N/A			
	MPD Policy - Standards of Conduct								
6.2.03	Part B - Agency Training Details (field w	ill expand automatically)							
	 Displays comprehension of the above listed policy Displays complete understanding that the use of profanity, derogatory remarks and offensive terms has no place in professional law enforcement Displays complete understanding of the negative impact the above inappropriate actions can have on community trust and the departments reputation, as well as the potential ramifications on the officer responsible Discusses methods to avoid such actions and alternative negotiation tactics 								
6.2.04	Inappropriate Nonverbal Language/Cor	nmunication							
	The trainee shall identify nonverbal fact	ors which could contribute to a negative re	esponse from the p	ublic, including:					
	A. Officious and disrespectful attitude		C. Improper cultu	ral response					
	B. Improper use of body language								
Reference(s	;):				Case # (If applicable)	Incident #			
	Received Instruction	Competency Demonstrated	How	Remedia	l Training	How			

	When completed, print full name	Date	When completed, print full name	Date	Demonstrated?	When completed, print full name	Date	Remediated?
FTO:					Field Perform			Field Perform
110.					Role Play			Role Play
					☐ Written Test			☐ Written Test
Trainee:					☐ Verbal Test			☐ Verbal Test
Comments	(field will expand automatically)							

Ac	ldi	tio	nal	Info	rma	tion:

6.2.04	Part A - Reference Agency Po	licies/Proc	cedures, if applicable (600 char	acters max	imum)				□ N/A
	MPD Policy - Standards of	Conduct							
6.2.04	Part B - Agency Training Deta	ils (field w	ill expand automatically)						
0.2.04									
	- Displays comprehension of the above listed policy Displays understanding of and demonstrates competent ability to communicate with the public with respect for ones current								
	- Displays understanding of and demonstrates competent ability to communicate with the public with respect for ones current emotional/mental state								
	- Demonstrates competent ability to control/adjust his/her attitude and body language as needed for each type of scenario								
6.2.05	Explaining Actions to Citizens	5							
	The trainee shall discuss why	it may be b	peneficial to explain the reasons	s for his/he	r actions to inquirir	ng citizens.			
Reference(s).						Case # (If a	ipplicable)	Incident #
nejerence(s	<i>,</i> .								
	Received Instruction		Competency Demonstrate	ed	How		l Training		How
	When completed, print full name	Date	When completed, print full name	Date	Demonstrated?	When completed, print	full name	Date	Remediated?
FTO:					Field Perform Role Play				Field Perform Role Play
Trainee:					Written Test				Written Test
	(C-14 : !! d t t !! .)				☐ Verbal Test				☐ Verbal Test
comments	(field will expand automatically)								

	-1	-1		·	1			c _	rm	4	٠.		
Λ	~	a	11	n	กวเ	ш	ın	rn	rm	າລາ		٦n	•
_	u	u	14	v	па			ıv		ıaı		,,,	•

6.2.05	Part A -	Reference Agency Policies/Procedures, if applicable (600 characters maximum)	□ N/A
	MPD P	olicy - Community Relations	
6.2.05	Part B -	Agency Training Details (field will expand automatically)	
	-	Displays comprehension of the above listed policy	
	-	Trainee shall display understanding of the need to maintain a transparent relationship with the public (except when disclosing	
	inform	ation can jeopardize an investigation, officer safety or the safety of the public)	
	-	Demonstrates why/how explaining his/her actions to inquiring citizens can be beneficial, to include:	
	a.	Prevention of unnecessary citizen complaints	
	b.	Gain public trust and cooperation in investigation	
	C.	Educate the public on police procedure and reason for his/her actions (clears misconceptions)	

6.2.06	Phone Communication The trainee shall conduct phone conversations in a professional manner.								
Reference(s): Case # (If applicable) Incide									Incident #
	Received Instruction Competency Demonstrated How Rem							nedial Training	
	When completed, print full name	Date	When completed, print full name	Date	Demonstrated?	When completed, print	full name	Date	Remediated?
FTO:					Field Perform Role Play				Field Perform Role Play
Trainee:					☐ Written Test☐ Verbal Test				☐ Written Test☐ Verbal Test
Comments	(field will expand automatically)								

Additional	Information:									
6.2.06	Part A - Reference Agency Po	olicies/Prod	cedures, if applicable (600 char	acters max	kimum)				□ N/A	
	MPD Policy - Standards of	Conduct								
6.2.06	Part B - Agency Training Deta	ails (field w	ill expand automatically)							
0.2.00		-								
	 Displays comprehension of the above listed policy Demonstrates competent ability to conduct thorough, professional and respectful telephone contacts regardless of the nature of the 									
	call		/				•			
	- Trainee shall understand that he/she is ALWAYS representing the MPD, City of Monterey and the law enforcement profession when conducting any official duties									
6.2.07	Other Forms of Communicat	ion								
			y to communicate with any seg	ment of th	e public in such a w	ay as to enhance po	lice service a	nd comn	nunity attitudes	
	toward the police. This may	be demons	trated through:							
	A. Community contacts				D. Positive role m	odeling				
	B. Business contactsC. Community involvement				E. Mentoring					
	c. Community involvement						0 " (16	1: 11)		
Reference(s	s):						Case # (If app	olicable)	Incident #	
	Received Instruction		Competency Demonstrat	ed	How	Remedia	al Training		How	
	When completed, print full name	Date	When completed, print full name	Date	Demonstrated?	When completed, prin	t full name	Date	Remediated?	
FTO:					Field Perform Role Play				☐ Field Perform☐ Role Play	
Trainee:					☐ Written Test☐ Verbal Test				☐ Written Test☐ Verbal Test	
Comments	(field will expand automatically)									

Additional Information:

6.2.07	Part A - Reference Agency Policies/Procedures, if applicable (600 characters maximum)	□ N/A
	MPD Policy - Community Relations	
6.2.07	Part B - Agency Training Details (field will expand automatically)	
	- Displays comprehension of the above listed policy	
	- Trainee shall understand that aside from public safety responsibilities, each member of the MPD has an obligation to promote a	nd
	enhance the relationship between the MPD and the community	
	- Demonstrates ability to communicate with the public, outside routine calls for service, in such a way as to enhance police service	e and
	community attitudes toward the police	
	- Explains the different types of contacts as listed above	

6.3	CULTURAL DIVERSITY										
6.3.01	Community Cultures		6.1								
	The trainee shall explain how the culture of the community can have an affect on the community's relationship with his/her agency.										
Reference(s):											
	Received Instruction Competency Demonstrated How Remedial Training										
	When completed, print full name	Date	When completed, print full name	Date	Demonstrated?	When completed, prin	t full name	Date	Remediated?		
FTO:					Field Perform Role Play				Field Perform Role Play		
Trainee:					☐ Written Test☐ Verbal Test				☐ Written Test☐ Verbal Test		
Comments	(field will expand automatically)										

Additional	Information:										
6.3.01	Part A - Reference Agency Po	licies/Pro	cedures, if applicable (600 char	racters max	ximum)				□ N/A		
	MPD Policy - Community R	elations									
6.3.01	Part B - Agency Training Deta	ils (field w	ill expand automatically)								
	- Displays comprehe	nsion of t	he above listed policy								
			culture(s) of the Monterey		•						
	- Demonstrates an u	Demonstrates an understanding of how the department's relationship with the community is affected by its culture									
6.3.02	Cultural Motivations and Biases										
	The trainee shall identify cultu	ıral motiva	ations and biases that may affe	ct profession	onal ethics.						
Deference							Case # (If o	pplicable)	Incident #		
Reference(s) <i>[.</i>										
	Received Instruction		Competency Demonstrat	ted	How	Remedia	al Training		How		
	When completed, print full name	Date	When completed, print full name	Date	Demonstrated?	When completed, prin	t full name	Date	Remediated?		
FTO:					Field Perform Role Play				Field Perform Role Play		
Trainee:					Written Test				Written Test		
	/6:-1-1: !! !! !! \				☐ Verbal Test				☐ Verbal Test		
Comments	(field will expand automatically)										
Additional	Information:										
6.3.02	Part A - Reference Agency Po	licies/Pro	cedures, if applicable (600 char	racters max	ximum)				□ N/A		
			,		,						
	MPD Policy - Community R	elations									

6.3.02 Part B - Agency Training Details (field will expand automatically)

- Displays comprehension of the above listed policy
- Trainee shall discuss the cultural variations within the city of Monterey
- Identifies cultural motivations and biases that may affect professional ethics
- Demonstrates an understanding of how such cultural motivations and biases may affect professional ethics

6.3.03	Increasing Trust within Communities									
	The trainee shall assess and e	explain way	s in which he/she can increase	the trust o	f the community he	/she serves.				
Reference(s): Case # (If applicable) Incident #										
Rejerence(s	5).									
	Received Instruction		Competency Demonstrat	ed	How Remed		l Training	How		
	When completed, print full name	Date	When completed, print full name	Date	Demonstrated?	When completed, print	full name Date	Remediated?		
FTO:					Field Perform			Field Perform		
					Role Play Written Test			Role Play Written Test		
Trainee:					☐ Verbal Test			☐ Verbal Test		
Comments	(field will expand automatically)						•			
Additional	Information:									
6.3.03	Part A - Reference Agency Po	olicies/Pro	cedures, if applicable (600 chai	acters max	kimum)			□ N/A		
	MPD Policy - Community R	Relations								
6.3.03	Part B - Agency Training Deta	ails (field w	ill expand automatically)							
		-								
			he above listed policy							
		_	e need to interact and deve	•	•	•				
	- Demonstrates ability to engage the community and explains ways in which he/she can increase the trust of the community									

6.4	RACIAL PROFILING									
6.4.01	Racial Profiling Prohibited and Damaging The trainee will review and discuss Penal Code 13519.4, which states in part, "Racial profiling is the practice of detaining a suspect based on a broad set of criteria which casts suspicion on an entire class of people without any individualized suspicion of the particular person being stopped." The trainee shall recognize that racial profiling: A. Is prohibited by law D. Causes community distrust and harms police relations with the community B. "Presents a great danger to the fundamental principles of a democratic society" E. May have legal consequences									
	C. "Is abhorrent and canno	t be tolerat	.ea				T 0 11/15 1:	11)	T	
Reference(s):						Case # (If applica	ibie)	Incident #	
	Received Instruction		Competency Demonstrat	ed	How	Remedia	al Training		How	
	When completed, print full name	Date	When completed, print full name	Date	Demonstrated? When completed		t full name Da	ate	Remediated?	
FTO:					Field Perform Role Play				Field Perform Role Play	
Trainee:					Written Test Verbal Test				Written Test Verbal Test	
	Comments (field will expand automatically)									
Additional	Information:									
6.4.01	Part A - Reference Agency Pe	olicies/Pro	cedures, if applicable (600 char	acters max	kimum)				☐ N/A	
	Law Enforcement Code of Ethics MPD Policy - Community Relations MPD Policy - Bias-Based Policing MPD Policy - Standards of Conduct									
6.4.01	Part B - Agency Training Det	ails (field w	vill expand automatically)							
3.7.02	 Part B - Agency Training Details (field will expand automatically) Displays understanding of Penal Code 13519.4 Displays complete comprehension of how the prohibited acts of racial profiling can be detrimental to his/her career and the trust between the community and law enforcement Displays complete comprehension of the MPD Policy Bias-Based Policing policy and acknowledges that bias-based policing has no place in professional law enforcement and will not be tolerated 									

6.4.02	Profiling Behavior The trainee shall explain why effective police work profiles a person's behavior and not a person's race.										
Reference(s	Reference(s): Case # (If applicable) Incident #										
	Received Instruction		Competency Demonstrated Signature Date How Demonstrated?		How	Remed	ial Training		How		
	Signature	Date				Signature		Date	Remediated?		
FTO:					Field Perform Role Play				Field Perform Role Play		
Trainee:					☐ Written Test☐ Verbal Test				☐ Written Test☐ Verbal Test		
comments.	Comments:										
	Received Instruction		Competency Demonstrat	ed	How	Remedial Training		How			
	When completed, print full name	Date	When completed, print full name	Date	Demonstrated?	When completed, print	full name	Date	Remediated?		
FTO:					Field Perform Role Play				Field Perform Role Play		
Trainee:					☐ Written Test☐ Verbal Test				☐ Written Test☐ Verbal Test		
Comments (field will expand automatically)											
Additional	Information:										
6.4.02	Part A - Reference Agency Policies/Procedures, if applicable (600 characters maximum)								□ N/A		
	MPD Policy - Bias-Based Policing										
	MPD Policy - Suspicious Activity Reporting										

6.4.02 Part B - Agency Training Details (field will expand automatically) - Displays comprehension of the above listed policies - Demonstrates understanding of proactive policing to include profiling people's behavior and not their race - Demonstrates competent ability to perform proactive investigations without the use of bias-based policing

6.4.03	Constitutional Amendments The trainee shall explain the 4th Amendment and 14th Amendment of the U.S. Constitution and how they define law enforcement activities that pertain to racial profiling.									
Reference(s): Case # (If applicable) Incident #										
	Received Instruction		Competency Demonstrat	ed	How Remedia		al Training		How	
	When completed, print full name	Date	When completed, print full name	Date	Demonstrated?	When completed, print	ted, print full name Date		Remediated?	
FTO:					Field Perform Role Play				Field Perform Role Play	
Trainee:					☐ Written Test☐ Verbal Test				Written Test Verbal Test	
Additional Information:										
6.4.03	Part A - Reference Agency Po	olicies/Pro	cedures, if applicable (600 chai	racters max	rimum)				□ N/A	
	MPD Policy - Search and S	eizure								
	MPD Policy - Bias-Based Po	olicing								
6.4.03	Part B - Agency Training Det	ails (field w	vill expand automatically)							
	 Displays comprehension of the above listed policies Explains his/her understanding of the 4th and 14th Amendments of the U.S. Constitution Explains how these Amendments define law enforcement activities that pertain to racial profiling 									

6.4.04	Community History The trainee shall discuss how the history of the community can have an affect on the community's relationship with his/her agency.								
Reference(s		<u> </u>	<u> </u>		<u> </u>	· · ·	Case # (If app	olicable)	Incident #
	Received Instruction		Competency Demonstrate	ed	11000		al Training		How
FTO:	When completed, print full name	Date	When completed, print full name	Date	Demonstrated? Field Perform Role Play Written Test Verbal Test	When completed, print	full name	Date	Remediated? Field Perform Role Play Written Test Verbal Test
Comments	(field will expand automatically)						1		
Additional 6.4.04	Part A - Reference Agency Po	licies/Proc	edures, if applicable (600 char	acters may	vimum)				⊠ N/A
0.4.04	Tutta Reference Agency 10		caures, ii applicable (666 enai)						
6.4.04	Part B - Agency Training Deta	ils (field wi	ll expand automatically)						
	- Trainee shall demonstrate an understanding of the community's history/cultural background and how this can have an effect on the community's relationship with the MPD								

6.4.05	Agency Policy							
	The trainee shall review and b	e able to s	summarize the agency's policy i	regarding ra	acial profiling.			
Reference(s	:):						Case # (If applicable)	Incident #
	Received Instruction		Competency Demonstrat	ed	How	Remedia	al Training	How
	When completed, print full name	Date	When completed, print full name	Date	Demonstrated?	When completed, print	t full name Date	Remediated?
FTO:					Field Perform Role Play			Field Perform Role Play
Trainee:					☐ Written Test☐ Verbal Test			☐ Written Test☐ Verbal Test
Comments	(field will expand automatically)			_			,	1
Additional	Information:							
6.4.05	Part A - Reference Agency Po	licies/Proc	cedures, if applicable (600 char	racters max	rimum)			□ N/A
	MPD Policy - Bias-Based Po	licing						
6.4.05	Part B - Agency Training Deta	i <mark>ls</mark> (field w	ill expand automatically)					
	 Trainee shall display complete comprehension of the above listed policy Summarizes policy and demonstrates complete understanding that racial profiling has no place in professional law enforcement and will not be tolerated 							

6.4.06	Focusing on Behavior The trainee shall demonstrate the ability to perform effective police work focusing on behavior rather than race.								
Reference(s	5):						Case # (If ap	plicable)	Incident #
	Received Instruction		Competency Demonstrat	ed	How		al Training		How
FTO:	When completed, print full name	Date	When completed, print full name	Date	Demonstrated? Field Perform Role Play Written Test	When completed, prin	t full name	Date	Remediated? Field Perform Role Play Written Test
Trainee:					☐ Verbal Test				☐ Verbal Test
	Comments (field will expand automatically) Additional Information:								
6.4.06	MPD Policy - Bias-Based Po MPD Policy - Suspicious Ac	olicing	cedures, if applicable (600 char	racters max	kimum)				□ N/A
	,	, -,	· · · · ·						
6.4.06	Part B - Agency Training Deta	ails (field w	ill expand automatically)						
	 Displays comprehension of the above listed policies Demonstrates understanding of proactive policing to include profiling people's behavior and not their race Demonstrates competent ability to perform proactive investigations without the use of bias-based policing 								

6.5	CRIME PREVENTION							
6.5.01	Citizen Support							
	The trainee shall demonstrate the knowledge and skills necessary to gain citizen support and participation in the prevention of crime.							
Reference(s):						Case # (If applicab	le) Incident #
	Received Instruction		Competency Demonstrat	Competency Demonstrated		Remedia	al Training	How
	When completed, print full name	Date	When completed, print full name	Date	Demonstrated?	When completed, print	full name Date	
FTO:					Field Perform Role Play			Field Perform Role Play
-					Written Test			Written Test
Trainee:					☐ Verbal Test			☐ Verbal Test
Comments	(field will expand automatically)							
Additional	Information:							
6.5.01	Part A - Reference Agency Po	olicies/Proc	cedures, if applicable (600 char	racters max	dimum)			□ N/A
	MPD Policy - Community R	Relations						
	MPD Policy - Patrol Function	on						
6.5.01	Part B - Agency Training Deta	ails (field wi	ill expand automatically)					
	- Displays comprehe	ension of t	he above listed policies					
		_	citizen involvement is one o	_				
	- Demonstrates the	knowledge	e and skills necessary to gair	n citizen sı	upport and particip	pation in the preve	ention of crime	(Give Examples)

6.5.02	5.02 Forms of Crime Prevention								
	The trainee shall give examp	les of gener	al forms of crime prevention, i	ncluding:					
	 A. Advice concerning mechanical and electronic devices (alarms, locks, and target hardening) B. Control of conditions (lighting, access, and architecture) C. Public awareness D. Property identification (marking, engraving, etc.) E. Neighborhood watch programs 								
Reference(s):						Case # (If a)	pplicable)	Incident #
	Received Instruction		Competency Demonstrat	ed	How	Remedial Training			How
	When completed, print full name	Date	When completed, print full name	Date	Demonstrated?	When completed, print	t full name	Date	Remediated?
FTO:					Field Perform				Field Perform
·					Role Play Written Test				Role Play Written Test
Trainee:					☐ Verbal Test				☐ Verbal Test
	Comments (field will expand automatically)								
Additional	Information:								
6.5.02	Part A - Reference Agency Po	olicies/Prod	cedures, if applicable (600 chai	racters ma	ximum)				□ N/A
	MPD Policy - Patrol Function MPD Policy - Community Relations								
6.5.02	Part B - Agency Training Det	ails (field w	ill expand automatically)						
	 Displays comprehension of the above listed policies Displays understanding of importance to build rapport with the community and discuss general forms of crime prevention Describes general forms of crime prevention as they pertain to citizens as listed above 								

6.6	COMMUNITY-ORIENTED/PROBLEM-ORIENTED POLICING (COP/POP)							
6.6.01	Community/Problem Oriented Policing and Community Priorities The trainee shall review and explain the agency's concept of community/problem oriented policing as it relates to community priorities and needs, focusing on specific violations, crimes, or circumstances.							
	Received Instruction When completed, print full name	Date	Competency Demonstrate When completed, print full name	e d Date	How Demonstrated?	Remedial Training When completed, print full name	Date	How Remediated?
FTO: Trainee:	when completed, print run name	Date	when completed, pink full hame	Date	Field Perform Role Play Written Test Verbal Test	when completed, print full frame	Date	Field Perform Role Play Written Test Verbal Test
Comments	(field will expand automatically)							To sources
Additional	Information:							
6.6.01	Part A - Reference Agency Policies/Procedures, if applicable (600 characters maximum)							
	MPD Policy - Community Re	elations						
6.6.01	Part B - Agency Training Deta	ils (field wil	l expand automatically)					
	 Part B - Agency Training Details (field will expand automatically) Displays comprehension of the above listed policy Trainee understands that, "It is the policy of the Monterey Police Department to promote positive relationships between members of the department and the community by treating community members with dignity and respect and engaging them in public safety strategy development and relationship-building activities, and by making relevant policy and operations information available to the community in a transparent manner" Trainee demonstrates understanding of the MPD Community Policing Areas assigned to patrol officers and the expectations of the officers assigned to each area 							

6.6.02	The Crime Triangle The trainee shall explain the crime triangle (offender, victim, and location).								
	The trainee shall explain the c	rime triang	gie (offender, victim, and locati	on).					T
Reference(s	5):						Case # (If ap	oplicable)	Incident #
	Received Instruction		Competency Demonstrate	ed	How Remed		al Training		How
	When completed, print full name	Date	When completed, print full name	Date	Demonstrated?	When completed, print	full name	Date	Remediated?
FTO:			 		Field Perform Role Play	1			Field Perform Role Play
					Written Test	 			Written Test
Trainee:			 		☐ Verbal Test	I			☐ Verbal Test
Comments	(field will expand automatically)								
Additional	Information:								
6.6.02	Part A - Reference Agency Po	licies/Proc	cedures, if applicable (600 char	acters max	rimum)				⊠ N/A
6.6.02	Part B - Agency Training Deta	ils (field wi	ill expand automatically)						
	- Demonstrates und	erstanding	g of the crime triangle and e	xplains ho	w repeat offenses	s can be prevented	through p	roactive	policing
			ns and locations from becom	•	•	·			

6.6.03	_	Working with the Community to Solve Problems The trainee shall describe the advantages of working with the community to find solutions to problems related to community safety and quality of life issues.						
Reference(s):						Case # (If applicable)	Incident #
	Received Instruction		Competency Demonstrat	Competency Demonstrated		Remedial Training		How
	When completed, print full name	Date	When completed, print full name	Date	Demonstrated?	When completed, print	t full name Date	Remediated?
FTO:					Field Perform Role Play			Field Perform Role Play
Trainee:					Written Test Verbal Test			Written Test Verbal Test
Comments ((field will expand automatically)							
Additional	Information:							
6.6.03	Part A - Reference Agency Po	olicies/Prod	cedures, if applicable (600 char	racters max	imum)			□ N/A
	MPD Policy - Monterey Po MPD Policy - Community R MPD Policy - Homeless Pe	Relations	tment - Values					
6.6.03	Part B - Agency Training Deta	ails (field w	ill expand automatically)					
	Part B - Agency Training Details (field will expand automatically) - Displays comprehension of the above listed policies and MPD Values - Demonstrates understanding of the value held in a strong relationship between the MPD and the community - Describes the advantages of working with the community to find solutions to problems related to community safety and quality of life issues - Explains his/her understanding of the role the MPD Community Action Team (CAT) plays in this mission							

6.6.04	Leadership in Community-Developed Problem Solving The trainee shall demonstrate leadership in facilitating, assisting, and motivating community members to develop solutions to their problems.								
Reference(s	;):						Case # (If a	ipplicable)	Incident #
	Received Instruction		Competency Demonstrat	ed	How	Remedia	al Training		How
	When completed, print full name	Date	When completed, print full name	Date	Demonstrated?	When completed, print	full name	Date	Remediated?
FTO:					Field Perform Role Play				Field Perform Role Play
					Written Test				Written Test
Trainee:					☐ Verbal Test				☐ Verbal Test
Comments	(field will expand automatically)								
Additional	Information:								
6.6.04	Part A - Reference Agency Po	olicies/Pro	cedures, if applicable (600 char	racters max	(imum)				□ N/A
	MPD Policy - Monterey Po MPD Policy - Community R	•	tment - Values						
6.6.04	Part B - Agency Training Deta	ails (field w	ill expand automatically)						
	- Displays comprehe	ension of t	the above listed policy and M	1PD Value	S				
	- Explains the benef recurrence	it of not o	only assisting the community	with their	problems but alse	o educating them	to develor	p solutior	ns to prevent
		dership in	facilitating, assisting, and mo	otivating c	community memb	ers to develop solu	utions to t	heir prob	lems

FIELD TRAINING PROGRAM GUIDE - VOLUME 2

6.6.05 Problem-Solving Model

The trainee shall explain the agency's problem-solving model [e.g., The SARA Model (Scanning, Analysis, Response and Assessment)], and be able to:

A. Learn the service needs and demands in their patrol area D. Develop plans with citizens to address crime and disorder problems Devise ways to manage information gathered from various community E. Work with citizens to assess the results of their efforts sources C. Learn how to identify crime and disorder problems, and distinguish them from incidents Case # (If applicable) Incident # Reference(s): **Received Instruction Competency Demonstrated Remedial Training** How How Demonstrated? When completed, print full name Remediated? When completed, print full name Date When completed, print full name Date Date Field Perform Field Perform FTO: Role Play Role Play Written Test Written Test Trainee: Verbal Test Verbal Test Comments (field will expand automatically)

Additional Information:

6.6.05	Part A - Reference Agency Policies/Procedures, if applicable (600 characters maximum)	□ N/A
	MPD Policy - Monterey Police Department - Values	
	MPD Policy - Patrol Function	
	MPD Policy - Community Relations	

6.6.05 Part B - Agency Training Details (field will expand automatically)

- Displays comprehension of the above listed policies and MPD Values
- Demonstrates understanding of taking a proactive approach to problem solving
- Explains the SARA Model
- Demonstrates the ability to efficiently address community issues through the above listed strategies
- Explains other strategies which might be utilized by the MPD to address community problem solving

See next page for Attestation

Part 5 - Section 6: Community Relations/Professional Demeanor

ATTESTATION FOR SECTION 6

TO ENTER YOUR ELECTRONIC SIGNATURE:

- Click on the 'X' in the signature line to activate the signature field > Right click and select "Sign" from the menu.
- Click on "Select Image" > Locate your signature file > Click "Open" to place your signature (date appears automatically).
- Enter your full name next to your signature.

YOUR ELECTRONIC SIGNATURES VERIFY that the Field Training Officer (FTO) and Trainee attest to the following:

- 1. The FTO(s) provided all instruction, training, and related feedback/comments to the Trainee in accordance with the agency's training requirements for this portion of the Field Training Program.
- 2. The Trainee demonstrated all competencies required for this portion of the Field Training Program.
- 3. If remedial training was performed, the results were reviewed by the appropriate FTO(s) and accepted by the Trainee.
- 4. The final evaluation of the Trainee's performance for this portion of the Field Training Program were approved by the FTO(s) and accepted by the Trainee.

Primary Field Training Officer:	X	Print Full Name:
Trainee:	X	Print Full Name:

IMPORTANT: After signing the Attestation, the file will be "locked" and **CANNOT BE MODIFIED**. If you need to make changes, both signatures must be removed and re-entered after the final revisions have been made.

To remove the electronic signature: Right click on the signature line > Select "Remove" from the menu.

See the following pages for Instructions to Administrators and FTOs

How to Complete Part 5 (Sections 1–18)

INSTRUCTIONS TO ADMINISTRATORS

VOLUME 2 OF THE FIELD TRAINING GUIDE CONSISTS OF 18 SECTIONS WHICH MAKE UP PART 5. Each section is provided as a separate file on the POST website (https://www.post.ca.gov/field-training--police-training.aspx). Prior to submitting your FTP Guide to POST for review, you must complete all 18 sections and include them as part of your Guide.

- 1. **Set up:** Keep an unchanged copy of each section file as a master for reference. Make a copy of the file to use for your agency-specific entries.
- 2. Front cover (optional): To keep a hard copy of Volume 2 for internal use, you can add your agency name and date to the front cover.
- 3. For each section (1–18):
 - a. Open the applicable file and add your agency name and date to the header on page 1. (DO NOT change any other headers or footers or alter any other sections of the file.)
 - b. Below each table:
 - Part A: Enter applicable references from your agency's Policies & Procedure Manual.
 - Part B: Enter your agency's training details.
- 4. After completing ALL sections (1–18), you MUST submit the following materials via flash drive, CD, or DVD to POST for review and approval (do not send printed copies):
 - 1) Your completed FTP Guide
 - FTP Approval Checklist (<u>POST Form 2-230</u>)
 NOTE: Guides submitted without this form <u>will NOT be reviewed</u>.
 - 3) Your Department's Policy & Procedure Manual
- 5. MAIL YOUR ELECTRONIC MEDIA TO:

Commission on POST 860 Stillwater Road, Suite 100 West Sacramento, CA 95605 Attn: Basic Training Bureau (BTB)

6. You will receive status notification within 90 days from the date received.

See next page for Instructions to Field Training Officers

How to Complete Part 5 (Sections 1-18)

INSTRUCTIONS TO FIELD TRAINING OFFICERS (FTOs)

VOLUME 2 OF THE FIELD TRAINING GUIDE CONSISTS OF 18 SECTIONS WHICH MAKE UP PART 5. Each section has been customized by your agency administrator(s) to include references to policies and procedures and training details to meet your agency's Field Training Program requirements. Each file is provided as a separate file. For each section (1–18), complete all tables for each topic.

- 1. **Set up:** Keep an unchanged copy of each section file as a master for reference. Make a copy of the file to use for your training sessions.
- 2. Tracking your training sessions:
 - a. Upon completing each competency, enter the FTO and trainee names and dates, and how the competency was demonstrated, into the applicable tables.
 - b. Enter any note-worthy comments related to the trainee's performance.
- 3. If trainee requires remedial training:
 - c. Enter the FTO and trainee names and dates, and how the competency was remediated, to show that each competency was completed.
 - d. Enter any additional note-worthy comments related to the trainee's performance.
- 4. **Attestation:** After all competencies have been performed, including any remedial training, the primary FTO and Trainee MUST enter their electronic signatures on the Attestation page (see instructions) to verify that the Trainee has completed this portion of the Field Training Program.

End Section



Radio Communication Systems

7.1 – 7.2 COMPETENCY REQUIREMENTS

Contents

- 7.1 Radio Communication
- 7.2 Information Systems/Telecommunications

List of Subtopics

Attestation

Instructions to Administrators

Instructions to FTOs

Note to Administrators

In order for POST to review and approve your agency's Field Training Guide, you MUST submit the following electronic files:

- 1) The POST FTP Approval Checklist (Form 2-230)
- 2) Your department's Policy & Procedure Manual
- 3) Your completed Guide (Volumes 1 & 2), including ALL competency requirements covered in Part 5, Sections 1–18.

LIST OF SUBTOPICS

7.1 RADIO COMMUNICATION

7.1.01	Agency Policy Regarding Communications
7.1.02	Memorizing Codes
7.1.03	Radio Procedures and Use
7.1.04	Crime Broadcast
7.1.05	Vehicle Pursuit Transmission
7.1.06	Control During In-Progress Assignment

7.2 PROFESSIONAL DEMEANOR AND COMMUNICATIONS

7.2.01	Examples of Inquiries
7.2.02	Law Enforcement Information Systems
7.2.03	System Inquiries to Complete an Investigation
7.2.04	Agency Policy for Use of MCTs and Laptops
7.2.05	Inappropriate Use of Information Systems

5.7 Radio Communication Systems Page **2** of **18**

SECTION	7 RADIO COMMUICA	TION SYS	TEMS							
	CHECK	ONE ONLY:	PHASE 1	PHASI	E 2	PHASE 3 P	HASE 4 PHA	SE 5		
Trainee					FTO					
					-					
7.1	RADIO COMMUNICATION	J								
7.1.01	Agency Policy Regarding Co		ns							
	The trainee shall review and			icy on comm	unications	control and coordin	nation and radio call	numbers.		
Reference(5):							Case # (If appli	icable)	Incident #
	Received Instruction		Competen	cy Demonstrate	ed	How	Remedia	l Training		How
	When completed, print full name	Date	When completed, pr	rint full name	Date	Demonstrated?	When completed, print	full name	Date	Remediated?
FTO:						Field Perform Role Play				Field Perform Role Play
-						Written Test				Written Test
Trainee:						☐ Verbal Test				☐ Verbal Test
Comments	(field will expand automatically)									
Additional	Information:									
7.1.01	Part A - Reference Agency P	olicies/Proc	edures, if applical	ble (600 char	acters max	imum)				□ N/A
	MPD Policy - Department	Owned and	d Personal Prope	erty (Portabl	e Radio Po	olicy)				
	MPD Policy - Monterey Co		•			* *)			
7.1.01	Part B - Agency Training Det	ails (field wi	ll expand automa	tically)						
	- Displays compreh		•							
	- Demonstrates und	derstanding	of radio/call sig	gn procedure	e and etiq	uette				

5.7 Radio Communication Systems Page **3** of **18**

7.1.02	Memorizing Codes The trainee shall memorize the dispatching emergency vehice	-	c alphabet and agency brevity r	adio codes	, including common	ly used Penal Code	Section numbers	and codes for				
Reference(Reference(s): Case # (If applicable) Incident #											
	Received Instruction		Competency Demonstrated		How	Remedia	al Training	How				
FTO:	When completed, print full name	Date	When completed, print full name	Date	Demonstrated? Field Perform Role Play	When completed, print	full name Date	Remediated? Field Perform Role Play				
Trainee:					Written Test Verbal Test			Written Test Verbal Test				
Comments	Comments (field will expand automatically)											
Additional	Information:											
7.1.02	Part A - Reference Agency Po	olicies/Prod	cedures, if applicable (600 chai	racters max	kimum)			⊠ N/A				
7.1.02	Part B - Agency Training Deta	ails (field w	ill expand automatically)									
	- Demonstrates acceptable retention of commonly used radio phonetics and codes - Explains importance of using phonetics and codes when communicating with Monterey County Emergency Communications Center (Dispatch)											

5.7 Radio Communication Systems Page **4** of **18**

7.1.03	Radio Procedures and Use										
	The trainee shall demonstrat	e knowledg	ge of agency radio procedures a	ind proficie	ent use of the radio	including:					
	•		pressing the transmit button and speaking calmly and clearly		 Knowing the meaning of "emergency traffic only" and always saving routine and non-emergency transmissions until "emergency traffic only" status is terminated 						
	C. Avoiding over-modulation by speaking moderately into the microphone E. Knowing the call signs, assignments, and beat locations of other units in the area										
Reference(s	;):						Case # (If ap	plicable)	Incident #		
	Received Instruction Competency Demonstrated			How		ial Training		How			
	When completed, print full name	Date	When completed, print full name	Date	Demonstrated?	When completed, print	full name	Date	Remediated?		
FTO:					Field Perform Role Play				Field Perform Role Play		
Trainee:					Written Test Verbal Test				Written Test Verbal Test		
Comments	(field will expand automatically)										
Additional	Information:										
7.1.03	Part A - Reference Agency Po	olicies/Prod	cedures, if applicable (600 char	acters ma	ximum)				□ N/A		
	Part A - Reference Agency Policies/Procedures, if applicable (600 characters maximum) MPD Policy - Department Owned and Personal Property (Portable Radio Policy) MPD Policy - Monterey County Emergency Communications Center (Radio Communications)										

5.7 Radio Communication Systems Page **5** of **18**

7.1.03	Part I	B - Agency Training Details (field will expand automatically)									
	-	Displays comprehension of the above listed policies									
	-	Demonstrates knowledge of his/her radio's function and compe	etency	y in using it							
	-	Demonstrates proper radio etiquette to include:									
	a.	Waiting for the air to be clear before transmitting									
	b.	Speaking calmly and clearly into microphone									
	c. Avoiding over-modulation by speaking moderately										
	d.	Keeping the air clear during "emergency traffic only" situations									
	e.	Always knowing the call signs, assignments and beat locations of	of oth	er MPD units							
	f.	Always monitor radio traffic and be prepared to respond for as:	sistan	ce							
7.1.04	Crime	e Broadcast									
		n a situation in which there is one or more suspect descriptions, the traine iption shall minimally include:	ee shal	I properly utilize the radio to complete a crime broadcast. This							
	A. T	ype of incident and number of suspects	D.	Weapon(s) used							
	В. С	Complete known description of suspect(s), including height, weight,	E.	Vehicle(s) used							
		nair color and style, eye color, clothing description, and distinguishing characteristics	F.	Direction(s) of flight							

	C. Loss (if any), including approximate value and denomination of bills											
Reference(s):									Incident #			
	Received Instruction	Competency Demonstrat	ed	How	Remedial Training		How					
	When completed, print full name	Date	When completed, print full name	Date	Demonstrated?	When completed, print	full name	Date	Remediated?			
FTO:					Field Perform				Field Perform			
110.					Role Play				Role Play			
Trainee:					Written Test				Written Test			
Trainee.					☐ Verbal Test				☐ Verbal Test			
Comments	(field will expand automatically)											

5.7 Radio Communication Systems Page **6** of **18**

Additional Information:

7.1.04	Part A - Reference Agency Policies/Procedures, if applicable (600 characters maximum)	⊠ N/A

7.1.04 Part B - Agency Training Details (field will expand automatically)

- Trainee shall demonstrate competency while utilizing the radio to complete a crime broadcast
- Trainee's broadcast shall minimally include:
- A. Type of incident and number of suspects
- B. Complete known description of suspect(s), including height, weight, hair color and style, eye color, clothing description, and distinguishing characteristics
- C. Loss (if any), including approximate value and denomination of bills
- D. Weapon(s) used
- E. Vehicle(s) used
- F. Direction(s) of flight

5.7 Radio Communication Systems Page **7** of **18**

7.1.05	Vehicle Pursuit Transmission	1								
	The trainee shall explain the minimally include:	proper use	of the police radio and transmis	ssions to m	naintain control of a	a vehicle pursuit. App	propriate tra	ansmissio	ns shall	
	A. Identification of the vehi	icle in pursi	uit	1	F. Approximate speed					
	B. What the vehicle or occu	upant(s) is v	vanted for	(G. Conditions (light or moderate traffic, dry or wet pavement, damage to					
	C. Complete description of	the vehicle	, including license number		suspect vehicle	•				
	D. Number of occupants an	nd possibilit	y of weapons	I	•	ackup and number o	of units need	ded		
	E. Direction of travel			I	. Location of sto	p				
Reference(s	;):						Case # (If ap	plicable)	Incident #	
	Received Instruction Competency Demonstrated			ed	How	Remedial Training			How	
	When completed, print full name	Date	When completed, print full name	Date	Demonstrated?	When completed, print	full name	Date	Remediated?	
FTO:					Field Perform Role Play				Field Perform Role Play	
Tunings					Written Test				Written Test	
Trainee:					☐ Verbal Test				☐ Verbal Test	
Comments	(field will expand automatically)									
Additional	Information:									
7.1.05	Part A - Reference Agency Po	olicies/Pro	cedures, if applicable (600 char	acters max	imum)				□ N/A	
	MPD Policy - Vehicle Pursu	uits								
	·									

5.7 Radio Communication Systems Page 8 of 18

7.1.05	Part B -	- Agency Training Details (field will expand automatically)							
	_	Displays comprehension of the above listed policy							
	-	Explains the critical information which must be transmitted over the radio to maintain control of a vehicle pursuit. This will minimally							
	include:								
	A.	Identification of the vehicle in pursuit							
	B.	What the vehicle or occupant(s) is wanted for							
	C.	Complete description of the vehicle, including license number							
	D.	Number of occupants and possibility of weapons							
	E.	Direction of travel							
	F.	Approximate speed							
	G.	Conditions (light or moderate traffic, dry or wet pavement, damage to suspect vehicle, etc.)							
	H.	Necessity for backup and number of units needed							
	l.	Location of stop							

7.1.06	Control During In-Progress Assignment Given a situation involving an in-progress assignment, the trainee shall use the police radio to maintain control of the situation. This shall minimally include:									
	A. Voice control so as not to escalate the situation C. Control of response of other police units B. Establishment of perimeter and control of possible escape routes									
Reference(s	5):						Case # (If a	pplicable)	Incident #	
	Received Instruction Competency Demonstrated		ed	How	Remedia	l Training		How		
	When completed, print full name	Date	When completed, print full name	Date	Demonstrated?	When completed, print	full name	Date	Remediated?	
FTO:					Field Perform Role Play				Field Perform Role Play	
Trainee:					☐ Written Test☐ Verbal Test				☐ Written Test☐ Verbal Test	
Comments	(field will expand automatically)								,	

5.7 Radio Communication Systems Page **9** of **18**

Additional Information:

7.1.06 Part A - Reference Agency Policies/Procedures, if applicable (600 characters maximum)	⊠ N/A

7.1.06 Part B - Agency Training Details (field will expand automatically)

- Displays understanding of remaining calm and maintaining control during in-progress assignments
- Demonstrates ability to control voice/emotion
- Demonstrates ability to think ahead by communicating a perimeter to control possible escape routes
- Understands he/she is responsible for the incident as the primary officer. Demonstrates ability to control the response of other police

units

5.7 Radio Communication Systems Page **10** of **18**

7.2	INFORMATION SYSTEMS / TELECOMMUNICATIONS									
7.2.01	Examples of Inquiries									
	The trainee shall give examp	les where i	nquires into a law enforcement	informati	on system would be	necessary. These m	ay include:			
		n lost, stole	n, or recovered property, inclu	ding	E. To determine if	f a person is wanted				
	vehicles				F. To determine the status of a person on parole or probation					
	B. To establish probable ca		earch or an arrest		G. To report or loo	cate a missing perso	n			
	C. To verify the validity of a warrant									
	D. To verify the validity of a driver's license, vehicle registration, or occupational license									
Reference(5):						Case # (If a	pplicable)	Incident #	
	Received Instruction Competency Demonstrated How Remedial Training How									
	When completed, print full name	Date	When completed, print full name	Date	Demonstrated?	When completed, prin		Date	Remediated?	
FTO:					Field Perform Role Play				Field Perform Role Play	
					Written Test				Written Test	
Trainee:					☐ Verbal Test				☐ Verbal Test	
Comments	(field will expand automatically)									
Additional	Information:									
7.2.01	Part A - Reference Agency P	olicies/Pro	cedures, if applicable (600 cha	racters ma	ximum)				□ N/A	
	MPD Policy - Protected In	formation								
	•									
7.2.01	Part B - Agency Training Det	ails (field w	vill expand automatically)							
			the above listed policy							
	•		res into a law enforcement i		•	•				
	 Gives examples w 	here inqui	res into a law enforcement i	information	on system would n	ot be authorized				

5.7 Radio Communication Systems Page **11** of **18**

7.2.02	2.02 Law Enforcement Information Systems								
	The trainee shall be able to identify	y the law enforcement information s	ystems use	d by the agency inc	cluding:				
	A. Automated Property System (A	APS)	1	D. Automated Fire	earms System (AFS)				
	B. Stolen Vehicle System (SVS)		1	E. Domestic Viole	nce Restraining Ordo	er System (DVROS)			
	C. Wanted Persons System (WPS) F. Missing Unidentified Person System (MUPS)								
Reference(s	s):	_				Case # (If applicable)	Incident #		
	Received Instruction	Competency Demonstrat	ed	How	Remedia	al Training	How		
	When completed, print full name Da	te When completed, print full name	Date	Demonstrated?	When completed, print	full name Date	Remediated?		
FTO:				Field Perform Role Play			Field Perform Role Play		
Trainee:				Written Test			Written Test		
	☐ Verbal lest ☐ Verbal lest								
	Comments (field will expand automatically)								
Additional	Information:								
7.2.02	Part A - Reference Agency Policies	/Procedures, if applicable (600 char	acters max	imum)			☐ N/A		
	MPD Policy - Protected Informa	ition							
	·								
7.2.02	Part B - Agency Training Details (fi	eld will expand automatically)							
	The state of the s	n of the above listed policy							
	- Trainee shall identify all	I the law enforcement informatio	n systems	utilized by the M	onterey Police Dep	partment			

5.7 Radio Communication Systems Page 12 of 18

7.2.03	System Inquiries to Complete an Investigation Given an incident in which information is required to complete an investigation, the trainee shall demonstrate a knowledge of the minimum information requirements for generating a system inquiry related to the following categories:								
	A. Wanted persons				D. DMV information	on			
	B. Property, vehicles, and fiC. Criminal histories	rearms			E. Miscellaneous i	nformation			
							Case # (If ap	pplicable)	Incident #
Reference(s):								
	Received Instruction		Competency Demonstrat		How	Remedial Training		How	
	When completed, print full name	Date	When completed, print full name	Date	Demonstrated? Field Perform	When completed, print	full name	Date	Remediated? Field Perform
FTO:					Role Play				Role Play
Trainee:					☐ Written Test☐ Verbal Test				☐ Written Test☐ Verbal Test
Comments	Comments (field will expand automatically)								
Additional	Information:								
7.2.03	Part A - Reference Agency Po	olicies/Pro	cedures, if applicable (600 char	acters max	imum)				⊠ N/A
7.2.03	Part B - Agency Training Deta	ails (field w	ill expand automatically)						
	- Trainee shall demonstrate a knowledge of the minimum information requirements for generating a system inquiry (and which system to inquire within) related to the following categories: A. Wanted persons								
	B. Property, vehicles,	and firea	rms						
	C. Criminal histories								
	D. DMV informationE. Miscellaneous info	ormation							
	L. Wilderhalledas IIIIe	mation							

5.7 Radio Communication Systems Page **13** of **18**

7.2.04	Agency Policy for Use of MCTs and Laptops The trainee shall review and explain agency policy regarding the proper use and/or the misuse of Mobile Computer Terminals (MCTs) and on-board laptop computers.							
Reference(s	;):						Case # (If applicable	Incident #
	Received Instruction		Competency Demonstrated		How	Remedia	Remedial Training	
	When completed, print full name	Date	When completed, print full name	Date	Demonstrated? Field Perform	When completed, print	full name Date	Remediated?
FTO:					Role Play			Role Play
Trainee:					☐ Written Test☐ Verbal Test			☐ Written Test☐ Verbal Test
Comments	Comments (field will expand automatically)							
Additional	Information:							
7.2.04	Part A - Reference Agency Policies/Procedures, if applicable (600 characters maximum)							
	MPD Policy - Mobile Data Terminal Use							
7.2.04	Part B - Agency Training Deta	ails (field wi	ill expand automatically)					
	 Displays comprehension of the above listed policy Demonstrates understanding of the Mobile Data Terminal use privileges, restrictions and requirements Demonstrates competent understanding of the Mobile Data Terminal functions 							

5.7 Radio Communication Systems Page **14** of **18**

7.2.05	Inappropriate Use of Information Systems The trainee shall identify inappropriate use(s) of law enforcement information systems according to agency policy and law.								
Reference(5):						Case # (If a	pplicable)	Incident #
	Received Instruction		Competency Demonstrated		How	Remedial Training		How	
FTO: Trainee: Comments	When completed, print full name (field will expand automatically)	Date	When completed, print full name	Date	Demonstrated? Field Perform Role Play Written Test Verbal Test	When completed, prin	t full name	Date	Remediated? Field Perform Role Play Written Test Verbal Test
Comments	great win expand datematically)								
	Information:								
7.2.05	Part A - Reference Agency Po	licies/Prod	cedures, if applicable (600 chai	racters max	kimum)				∐ N/A
	MPD Policy - Protected Info	ormation							
7.2.05	Part B - Agency Training Deta	ils (field w	ill expand automatically)						
	 Displays comprehension of the above listed policy Demonstrates understanding of law enforcement systems restricted use and shall identify inappropriate uses of said systems 								

See next page for Attestation

5.7 Radio Communication Systems Page **15** of **18**

Part 5 - Section 7: Radio Communication Systems

ATTESTATION FOR SECTION 7

TO ENTER YOUR ELECTRONIC SIGNATURE:

- Click on the 'X' in the signature line to activate the signature field > Right click and select "Sign" from the menu.
- Click on "Select Image" > Locate your signature file > Click "Open" to place your signature (date appears automatically).
- Enter your full name next to your signature.

YOUR ELECTRONIC SIGNATURES VERIFY that the Field Training Officer (FTO) and Trainee attest to the following:

- 1. The FTO(s) provided all instruction, training, and related feedback/comments to the Trainee in accordance with the agency's training requirements for this portion of the Field Training Program.
- 2. The Trainee demonstrated all competencies required for this portion of the Field Training Program.
- 3. If remedial training was performed, the results were reviewed by the appropriate FTO(s) and accepted by the Trainee.
- 4. The final evaluation of the Trainee's performance for this portion of the Field Training Program were approved by the FTO(s) and accepted by the Trainee.

Primary Field Training Officer:	X	Print Full Name:
Trainee:	X	Print Full Name:

IMPORTANT: After signing the Attestation, the file will be "locked" and **CANNOT BE MODIFIED**. If you need to make changes, both signatures must be removed and re-entered after the final revisions have been made.

To remove the electronic signature: Right click on the signature line > Select "Remove" from the menu.

See the following pages for Instructions to Administrators and FTOs

5.7 Radio Communication Systems Page 16 of 18

How to Complete Part 5 (Sections 1–18)

INSTRUCTIONS TO ADMINISTRATORS

VOLUME 2 OF THE FIELD TRAINING GUIDE CONSISTS OF 18 SECTIONS WHICH MAKE UP PART 5. Each section is provided as a separate file on the POST website (https://www.post.ca.gov/field-training--police-training.aspx). Prior to submitting your FTP Guide to POST for review, you must complete all 18 sections and include them as part of your Guide.

- 1. **Set up:** Keep an unchanged copy of each section file as a master for reference. Make a copy of the file to use for your agency-specific entries.
- 2. Front cover (optional): To keep a hard copy of Volume 2 for internal use, you can add your agency name and date to the front cover.
- 3. For each section (1–18):
 - a. Open the applicable file and add your agency name and date to the header on page 1. (DO NOT change any other headers or footers or alter any other sections of the file.)
 - b. Below each table:
 - Part A: Enter applicable references from your agency's Policies & Procedure Manual.
 - Part B: Enter your agency's training details.
- 4. After completing ALL sections (1–18), you MUST submit the following materials via flash drive, CD, or DVD to POST for review and approval (do not send printed copies):
 - 1) Your completed FTP Guide
 - 2) FTP Approval Checklist (POST Form 2-230) NOTE: Guides submitted without this form will NOT be reviewed.
 - 3) Your Department's Policy & Procedure Manual
- 5. MAIL YOUR ELECTRONIC MEDIA TO:

Commission on POST 860 Stillwater Road, Suite 100 West Sacramento, CA 95605

Attn: Basic Training Bureau (BTB)

6. You will receive status notification within 90 days from the date received.

See next page for Instructions to Field Training Officers

5.7 Radio Communication Systems Page 17 of 18

How to Complete Part 5 (Sections 1-18)

INSTRUCTIONS TO FIELD TRAINING OFFICERS (FTOs)

VOLUME 2 OF THE FIELD TRAINING GUIDE CONSISTS OF 18 SECTIONS WHICH MAKE UP PART 5. Each section has been customized by your agency administrator(s) to include references to policies and procedures and training details to meet your agency's Field Training Program requirements. Each file is provided as a separate file. For each section (1–18), complete all tables for each topic.

- 1. **Set up:** Keep an unchanged copy of each section file as a master for reference. Make a copy of the file to use for your training sessions.
- 2. Tracking your training sessions:
 - a. Upon completing each competency, enter the FTO and trainee names and dates, and how the competency was demonstrated, into the applicable tables.
 - b. Enter any note-worthy comments related to the trainee's performance.
- 3. If trainee requires remedial training:
 - c. Enter the FTO and trainee names and dates, and how the competency was remediated, to show that each competency was completed.
 - d. Enter any additional note-worthy comments related to the trainee's performance.
- 4. **Attestation:** After all competencies have been performed, including any remedial training, the primary FTO and Trainee MUST enter their electronic signatures on the Attestation page (see instructions) to verify that the Trainee has completed this portion of the Field Training Program.

End Section

5.7 Radio Communication Systems Page 18 of 18

AGENCY: MONTEREY POLICE DEPARTMENT
FIELD TRAINING PROGRAM GUIDE – VOLUME 2

SECTION 8 Leadership

8.1 COMPETENCY REQUIREMENTS

Contents

8.1 Identifying Leadership

List of Subtopics

Attestation

Instructions to Administrators

Instructions to FTOs

Note to Administrators

In order for POST to review and approve your agency's Field Training Guide, you MUST submit the following electronic files:

- 1) The POST FTP Approval Checklist (Form 2-230)
- 2) Your department's Policy & Procedure Manual
- 3) Your completed Guide (Volumes 1 & 2), including ALL competency requirements covered in Part 5, Sections 1–18.

LIST OF SUBTOPICS

8.1 IDENTIFYING LEADERSHIP

8.1.01	Effective Leadership Strategies
8.1.02	Leadership Attributes
8.1.03	The Role of Leadership

5.8 Leadership Page **2** of **9**

SECTION	8 LEADERSHIP							
	CHECK ON	NE ONLY	: PHASE 1 PHASI	2	PHASE 3 P	HASE 4 PHA	SE 5	
Trainee				FTO				
8.1	IDENTIFYING LEADERSHIP							
8.1.01	Effective Leadership Strategies	S						
	The trainee shall identify and d	evelop ef	fective leadership strategies th	at provide	purpose, direction,	and motivation to o	o-workers and comn	nunity
	members.						C # //£ : - -	The state was #
Reference(s	5):						Case # (If applicable)	Incident #
	Received Instruction		Competency Demonstrate	ed	How	Remedia	al Training	How
	When completed, print full name	Date	When completed, print full name	Date	Demonstrated?	When completed, print	t full name Date	Remediated?
FTO:					Field Perform Role Play			Field Perform Role Play
Trainee:					Written Test			Written Test
	(6: 11 :11				☐ Verbal Test			☐ Verbal Test
Comments	(field will expand automatically)							
Additional	Information:							
8.1.01	1.01 Part A - Reference Agency Policies/Procedures, if applicable (600 characters maximum)							

5.8 Leadership Page **3** of **9**

Identifies leadership strategies they possess or should possess to assist co-workers and community members

Trainee recognizes they can, at any level, develop effective leadership strategies to assist co-workers in better serving the community

Displays understanding of why ALL MPD members should consider themselves leaders and continuously develop effective leadership

8.1.01

Part B - Agency Training Details (field will expand automatically)

strategies to produce the best possible community service

8.1.02 Leadership Attributes The trainee shall illustrate through explanation or example how each of the following leadership competencies can affect his/her officer:	skills and ab	ilities as an					
	skills and ab	ilities as an					
The trainee shall illustrate through explanation or example how each of the following leadership competencies can affect his/her skills and abilities as an officer:							
A. Integrity E. Duty							
B. Credibility F. Loyalty							
C. Trust G. Honesty							
D. Discretion							
Reference(s):	f applicable)	Incident #					
Received Instruction Competency Demonstrated How Remedial Training		How					
When completed, print full name Date When completed, print full name Date Demonstrated? When completed, print full name	Date	Remediated?					
FTO: Field Perform Role Play		Field Perform Role Play					
Trainee: Written Test Verbal Test		Written Test Verbal Test					
Comments (field will expand automatically)		'					
Additional Information:							
8.1.02 Part A - Reference Agency Policies/Procedures, if applicable (600 characters maximum)		☐ N/A					
Law Enforcement Code of Ethics							
MPD Policy - Monterey Police Department - Mission / Vision / Values							

5.8 Leadership Page 4 of 9

8.1.02	Part B - Agency Training Details (field will expand automatically)							
	 Shall demonstrate complete comprehension and acceptance of the MPD Mission Statement, Vision and Values and the Law Enforcement Code of Ethics Demonstrates how the following leadership competencies can affect his/her skills and abilities as an officer: 							
	A. Integrity B. Credibility							
	C. Trust							
	D. DiscretionE. Duty							
	F. Loyalty							
	G. Honesty							
8.1.03	The Role of Leadership The trainee shall assess and explain his/her leadership role within the department with clear consideration of the organization's vision, mission and values statement.							
Reference(s	Reference(s): Case # (If applicable) Incident #						Incident #	
	Received Instruction		Competency Demonstrat	ed	How	Remedia	nl Training	How
	When completed, print full name	Date	When completed, print full name	Date	Demonstrated?	When completed, print	full name Date	Remediated?
FTO:					Field Perform Role Play			Field Perform Role Play
Trainee:					☐ Written Test☐ Verbal Test			☐ Written Test☐ Verbal Test
Comments	(field will expand automatically)							,
Additional	Information:							
8.1.03	Part A - Reference Agency Policies/Procedures, if applicable (600 characters maximum)							
	Part A - Reference Agency Po	olicies/Prod	cedures, if applicable (600 char	acters ma	kimum)			☐ N/A
			cedures, if applicable (600 char tment - Mission / Vision / Va		ximum)			L N/A
					kimum)			□ N/A
					kimum)			□ N/A

5.8 Leadership Page **5** of **9**

8.1.03 Part B - Agency Training Details (field will expand automatically)

- Shall demonstrate complete comprehension and acceptance of the MPD Mission Statement, Vision and Values
- Demonstrates his/her leadership role at MPD with clear consideration of our vision, mission and values statement

See next page for Attestation

5.8 Leadership Page **6** of **9**

Part 5 - Section 8: Leadership

ATTESTATION FOR SECTION 8

TO ENTER YOUR ELECTRONIC SIGNATURE:

- Click on the 'X' in the signature line to activate the signature field > Right click and select "Sign" from the menu.
- Click on "Select Image" > Locate your signature file > Click "Open" to place your signature (date appears automatically).
- Enter your full name next to your signature.

YOUR ELECTRONIC SIGNATURES VERIFY that the Field Training Officer (FTO) and Trainee attest to the following:

- 1. The FTO(s) provided all instruction, training, and related feedback/comments to the Trainee in accordance with the agency's training requirements for this portion of the Field Training Program.
- 2. The Trainee demonstrated all competencies required for this portion of the Field Training Program.
- 3. If remedial training was performed, the results were reviewed by the appropriate FTO(s) and accepted by the Trainee.
- 4. The final evaluation of the Trainee's performance for this portion of the Field Training Program were approved by the FTO(s) and accepted by the Trainee.

Primary Field Training Officer:	X	Print Full Name:
Trainee:	X	Print Full Name:

IMPORTANT: After signing the Attestation, the file will be "locked" and **CANNOT BE MODIFIED**. If you need to make changes, both signatures must be removed and re-entered after the final revisions have been made.

To remove the electronic signature: Right click on the signature line > Select "Remove" from the menu.

See the following pages for Instructions to Administrators and FTOs

5.8 Leadership Page **7** of **9**

How to Complete Part 5 (Sections 1–18)

INSTRUCTIONS TO ADMINISTRATORS

VOLUME 2 OF THE FIELD TRAINING GUIDE CONSISTS OF 18 SECTIONS WHICH MAKE UP PART 5. Each section is provided as a separate file on the POST website (https://www.post.ca.gov/field-training--police-training.aspx). Prior to submitting your FTP Guide to POST for review, you must complete all 18 sections and include them as part of your Guide.

- 1. Set up: Keep an unchanged copy of each section file as a master for reference. Make a copy of the file to use for your agency-specific entries.
- 2. Front cover (optional): To keep a hard copy of Volume 2 for internal use, you can add your agency name and date to the front cover.
- 3. For each section (1–18):
 - a. Open the applicable file and add your agency name and date to the header on page 1. (DO NOT change any other headers or footers or alter any other sections of the file.)
 - b. Below each table:
 - Part A: Enter applicable references from your agency's Policies & Procedure Manual.
 - Part B: Enter your agency's training details.
- 4. **After completing ALL sections (1–18),** you MUST submit the following materials via flash drive, CD, or DVD to POST for review and approval (do not send printed copies):
 - 1) Your completed FTP Guide
 - 2) FTP Approval Checklist (<u>POST Form 2-230</u>)
 NOTE: Guides submitted without this form *will NOT be reviewed*.
 - 3) Your Department's Policy & Procedure Manual
- 5. MAIL YOUR ELECTRONIC MEDIA TO:

Commission on POST 860 Stillwater Road, Suite 100 West Sacramento, CA 95605 Attn: Basic Training Bureau (BTB)

6. You will receive status notification within 90 days from the date received.

See next page for Instructions to Field Training Officers

5.8 Leadership Page 8 of 9

How to Complete Part 5 (Sections 1-18)

INSTRUCTIONS TO FIELD TRAINING OFFICERS (FTOs)

VOLUME 2 OF THE FIELD TRAINING GUIDE CONSISTS OF 18 SECTIONS WHICH MAKE UP PART 5. Each section has been customized by your agency administrator(s) to include references to policies and procedures and training details to meet your agency's Field Training Program requirements. Each file is provided as a separate file. For each section (1–18), complete all tables for each topic.

- 1. **Set up:** Keep an unchanged copy of each section file as a master for reference. Make a copy of the file to use for your training sessions.
- 2. Tracking your training sessions:
 - a. Upon completing each competency, enter the FTO and trainee names and dates, and how the competency was demonstrated, into the applicable tables.
 - b. Enter any note-worthy comments related to the trainee's performance.
- 3. If trainee requires remedial training:
 - c. Enter the FTO and trainee names and dates, and how the competency was remediated, to show that each competency was completed.
 - d. Enter any additional note-worthy comments related to the trainee's performance.
- 4. **Attestation:** After all competencies have been performed, including any remedial training, the primary FTO and Trainee MUST enter their electronic signatures on the Attestation page (see instructions) to verify that the Trainee has completed this portion of the Field Training Program.

End Section

5.8 Leadership Page 9 of 9



California Codes and Laws

9.1 – 9.5 COMPETENCY REQUIREMENTS

Contents								
9.1	Criminal Law							
9.2	Reasonable Suspicion/Probable Cause							
9.3	Laws of Arrest							
9.4	Juvenile Law and Procedure							
9.5	Additional Laws							
List of	Subtopics							
Attesta	ation							
Instruc	ctions to Administrators							
Instruc	ctions to FTOs							

Note to Administrators

In order for POST to review and approve your agency's Field Training Guide, you MUST submit the following electronic files:

- 1) The POST FTP Approval Checklist (Form 2-230)
- 2) Your department's Policy & Procedure Manual
- 3) Your completed Guide (Volumes 1 & 2), including ALL competency requirements covered in Part 5, Sections 1–18.

LIST OF SUBTOPICS

9.1	CRIMINA	AL LAW
	9.1.01	Terminology
	9.1.02	Crime Elements
	9.1.03	Persons Legally Incapable of Committing a Crime
	9.1.04	Crime Identification
9.2	REASON	ABLE SUSPICION/PROBABLE CAUSE
	9.2.01	Reasonable Suspicion
	9.2.02	Probable Cause to Arrest
	9.2.03	Probable Cause Related to Felonies and Misdemeanor Arrests
	9.2.04	Officer's Right to Search a Person
	9.2.05	Recognizing Probable Cause for Police Action
9.3	LAWS O	FARREST
9.3	9.3.01	Authority to Make an Arrest
9.3		
9.3	9.3.01	Authority to Make an Arrest
9.3	9.3.01 9.3.02	Authority to Make an Arrest Arrest Requirements
9.3	9.3.01 9.3.02 9.3.03	Authority to Make an Arrest Arrest Requirements Private Person Arrest
9.3	9.3.01 9.3.02 9.3.03 9.3.04	Authority to Make an Arrest Arrest Requirements Private Person Arrest Miranda Rights
9.3	9.3.01 9.3.02 9.3.03 9.3.04 9.3.05	Authority to Make an Arrest Arrest Requirements Private Person Arrest Miranda Rights Admittance onto Property
9.3	9.3.01 9.3.02 9.3.03 9.3.04 9.3.05 9.3.06	Authority to Make an Arrest Arrest Requirements Private Person Arrest Miranda Rights Admittance onto Property Allowable Use of Force
9.3	9.3.01 9.3.02 9.3.03 9.3.04 9.3.05 9.3.06 9.3.07	Authority to Make an Arrest Arrest Requirements Private Person Arrest Miranda Rights Admittance onto Property Allowable Use of Force Reasonable Force

9.4	JUVENILI	E LAW AND PROCEDURE
	9.4.01	Investigating Juvenile Offenses
9.5	REASON	ABLE SUSPICION/PROBABLE CAUSE
	9.5.01	Alcoholic Beverage Control Act
	9.5.02	Probation/Parole Laws
	9.5.03	Local Ordinance Violations
	9.5.04	Constitutional Amendments Granting Individual Rights
	9.5.05	State Legislative Mandates
	9.5.06	Marsy's Law

SECTION	9 CALIFORNAI CODES	AND LAV	VS								
	СНЕСК О	NE ONLY:	PHASE 1	PHASE 2		PHASE 3	PHASE	4	SE 5		
Trainee					FTO						
9.1	CRIMINAL LAW										
9.1.01	Terminology										
	The trainee shall define certai	n terms as	recognized in Cal	ifornia criminal l	aw. The	se shall minir	nally include				
	A. Accessory				ı	F. Implied in	ntent				
	B. Accomplice				(G. Principal					
	C. Criminal negligence				ı	H. Specific i	ntent				
	D. Corpus delicti				1	I. Transferr	ed intent				
	E. Entrapment										
Reference(-1.								Case # (If a	pplicable)	Incident #
nejerence(5). 										
	Received Instruction		Competer	ncy Demonstrated		How		Remedi	al Training		How
	When completed, print full name	Date	When completed, p	rint full name	Date	Demonstrat		n completed, prin	t full name	Date	Remediated?
FTO:						Field Perf	orm				Field Perform Role Play
Trainee:						Written T					Written Test Verbal Test
Comments	(field will expand automatically)										
Additional	Information:										
Additional	Information: Part A - Reference Agency Po	licies/Proce	edures, if applica	ble (600 charact	ters max	cimum)					⊠ N/A
		licies/Proco	edures, if applica	ble (600 charact	ters max	kimum)					⊠ N/A
		licies/Proce	edures, if applica	ble (600 charact	ters max	kimum)					⊠ N/A
		licies/Proce	edures, if applica	ble (600 charact	ters max	kimum)					⊠ N/A

5.9 California Codes and Laws Page **3** of **31**

- Trainee shall demonstrate their knowledge of terminology as recognized in CA criminal law and explain them through scenario. They shall

9.1.01

minimally include:

Part B - Agency Training Details (field will expand automatically)

	A.	Accessory								
	B.	Accomplice								
	C.	Criminal negligeno	ce							
	D.	Corpus delicti								
	E.	Entrapment								
	F.	Implied intent								
	G.	Principal								
	H.	Specific intent								
	1.	Transferred inten	t							
9.1.02	Crime E	Elements								_
3.2.02			elements o	of a crime or public offense to i	nclude:					
		•								
		y act or omission:								
	1.	Committed by any p								
	2.	In violation of statut								
	3.	For which there is p	unishment							
Reference(s	:): Penal	Code <u>15</u>						Case # (If a	pplicable)	Incident #
		Received Instruction		Competency Demonstrat	ed	How	Remedia	al Training		How
	When co	ompleted, print full name	Date	When completed, print full name	Date	Demonstrated?	When completed, prin	t full name	Date	Remediated?
FTO:						Field Perform				Field Perform
						Role Play Written Test				Role Play Written Test
Trainee:						☐ Verbal Test				☐ Verbal Test
Comments	(field will	expand automatically)								

5.9 California Codes and Laws Page **4** of **31**

Additional	Information:								
9.1.02	Part A - Reference Agency P	olicies/Prod	cedures, if applicable (600 chai	acters max	kimum)				⊠ N/A
9.1.02	Part B - Agency Training Det	ails (field w	ill expand automatically)						
	- Shall demonstrate before proceeding in the i	e, either th investigation	rough scenario or actual inv				ts of crim	es have b	een met
9.1.03	Persons Legally Incapable of The trainee shall describe th		ng a Crime s who are legally incapable of c	ommitting	a crime in the state	of California.			
Reference(s	:): Penal Code <u>26</u>						Case # (If o	applicable)	Incident #
	Received Instruction		Competency Demonstrat	ed	How	Remedia	al Training		How
	When completed, print full name	Date	When completed, print full name	Date	Demonstrated? Field Perform	When completed, prin	t full name	Date	Remediated? Field Perform
FTO:					Role Play				Role Play
Trainee:					☐ Written Test☐ Verbal Test				☐ Written Test☐ Verbal Test
Comments	(field will expand automatically)							'	
Additional	Information:								
9.1.03	Part A - Reference Agency P	olicies/Prod	cedures, if applicable (600 chai	racters max	kimum)				⊠ N/A

9.1.03

Part B - Agency Training Details (field will expand automatically)

	 Shall understand and explain Ca Penal Code 26 Describes those persons who are legally incapable of committing a crime in the state of California as well as any exceptions that apply 									
9.1.04	Crime Identification Given any situation in which a possible crime has occurred, the trainee shall recognize those situations where the crime is complete and shall identify the crime by its common name, code number, and crime classification. These crimes shall minimally include California laws pertaining to:									
	A. Obstruction of Justice				M. Trespassing					
	B. Homicide				N. Arson					
	C. Robbery				O. Vandalism					
	D. Assaults				P. Theft, including	g Identify Theft				
	E. Criminal Threats (forme	rly Terrorist	: Threats)		Q. Forgery and Ch	eck Offenses				
	F. Stalking				R. Disorderly Conduct					
	G. Restraining Order Violat	ions			S. Control and Use of Dangerous Weapons					
	H. Cruelty to Animals				T. Use (including under the influence), Possession, and Sales of Dangerous					
	I. Crimes Against Children				Drugs					
	J. Sex Crimes				U. Receiving or Possession of Stolen Property, including Alteration of					
	K. Disturbing the Peace				Serial Numbers					
	L. Burglary									
Reference(s	;):						Case # (If a	pplicable)	Incident #	
	Received Instruction		Competency Demonstrat	ted	How	Remedia	al Training		How	
	When completed, print full name	Date	When completed, print full name	Date	Demonstrated?	When completed, prin	full name	Date	Remediated?	
FTO:					Field Perform Role Play				Field Perform Role Play	
Trainee:					Written Test Verbal Test				Written Test Verbal Test	
Comments	(field will expand automatically)									

Additional	Information:							
9.1.04	Part A - Reference Agency Po	licies/Prod	cedures, if applicable (600 char	racters max	rimum)			⊠ N/A
9.1.04	Part B - Agency Training Deta	<mark>ils</mark> (field w	ill expand automatically)					
	classification. These should	l minimall	onstrate a knowledge of crir y include the above listed cr mportance of retaining this	imes		•		ime
9.2	REASONABLE SUSPICION/	PROBABL	E CAUSE					
9.2.01	Reasonable Suspicion The trainee shall identify and	explain the	e following elements of "reasor	nable suspi	cion" as those requ	ired to lawfully stop	, detain, or investig	ate a person:
	A. Specific facts which can be	e articulat	ed		C. Involvement by	the person to be d	etained in a crime-r	elated activity
	B. Crime-related activity the occur	at has occu	rred, is occurring, or is about to	0				
Reference(s	5):						Case # (If applicable	Incident #
	Received Instruction		Competency Demonstrat	ed	How	Remedia	al Training	How
	When completed, print full name	Date	When completed, print full name	Date	Demonstrated?	When completed, prin		Remediated?
FTO:					Field Perform			Field Perform
Trainee:					Role Play Written Test Verbal Test			Role Play Written Test Verbal Test
Comments	(field will expand automatically)			•			,	

Additional Information:	
9.2.01 Part A - Reference Agency Policies/Procedures, if applicable (600 characters maximum)	□ N/A
MPD Policy - Detentions and Photographing Detainees	
9.2.01 Part B - Agency Training Details (field will expand automatically)	
 Displays comprehension of the above listed policy Trainee shall demonstrate understanding of Reasonable Suspicion and explain its basic elements as required to LAWFULLY stop, or a superior of the above listed policy 	lotain
or investigate a person	ctairi,
9.2.02 Probable Cause to Arrest	
Probable cause to arrest requires more than the "reasonable suspicion" necessary for a detention and is essentially the same as the probable cause required to make to obtain an arrest warrant or a search warrant. The trainee shall identify and explain the following elements of probable cause as those required to make the probable cause as the probable cause as the probable cause required to make the probable cause as the probable cause required to make the probable cause as those required to make the probable cause as the probable	
valid arrest:	ike a
A. Whether probable case exists to make an arrest depends upon the C. Probable cause exists when the totality of circumstances would lead to the control of	ead a
reasonable conclusions that can be drawn from the facts known to the person of ordinary care and prudence to entertain an honest and	
arresting officer at the time of the arrest. strong suspicion that the person to be arrested is guilty of a crimo	ž.
B. The officer's training and experience are relevant to a determination of probable cause.	
Case # (If applicable) Incident	#
Reference(s):	7
Received Instruction Competency Demonstrated How Remedial Training	ow
The completely print tall halfs	diated?
FTO: Field Perform Field Process Field	Perform Play
Trainee: Written Test Written	ten Test
Comments (field will expand automatically)	al Test

Additional Information: □ N/A 9.2.02 Part A - Reference Agency Policies/Procedures, if applicable (600 characters maximum) MPD Policy - Law Enforcement Authority MPD Policy - Domestic Violence 9.2.02 Part B - Agency Training Details (field will expand automatically) Displays comprehension of the above listed policies Trainee shall demonstrate understanding of Probable Cause and explain its elements as required to LAWFULLY make an arrest 9.2.03 **Probable Cause Related to Felonies and Misdemeanor Arrests** The trainee shall identify and explain how probable cause is used in arrests for felonies and misdemeanors: A. For a felony: An officer may arrest with a warrant, or without a C. For a misdemeanor: See California Penal Code and California Peace warrant, if the officer has probable cause to believe the person to be Officers Legal Sourcebook for situations where officers are allowed by arrested committed the felony, regardless of whether or not the felony statute to make warrantless arrests for certain enumerated was committed in the officer's presence. misdemeanors, even though the misdemeanors were not committed in the officer's presence. B. For a misdemeanor: An officer may arrest with a warrant, or without a warrant, if the officer has probable cause to believe the misdemeanor D. For a private person's arrest: See California Penal Code and California was committed in the officer's presence. Peace Officers Legal Sourcebook for statutes on accepting this type of arrest. Case # (If applicable) Incident # Reference(s): Received Instruction **Competency Demonstrated Remedial Training** How How **Demonstrated?** Remediated? When completed, print full name When completed, print full name Date When completed, print full name Date Date Field Perform Field Perform FTO: ☐ Role Play ☐ Role Play Written Test Written Test Trainee: ☐ Verbal Test ☐ Verbal Test Comments (field will expand automatically)

5.9 California Codes and Laws Page 9 of 31

Additional Information:

9.2.03	Part A - Reference Agency Policies/Procedures, if applicable (600 characters maximum)	□ N/A
	MPD Policy - Law Enforcement Authority	
	MPD Policy - Domestic Violence	
	MPD Policy - Impaired Driving (Warrantless Arrest)	
9.2.03	Part B - Agency Training Details (field will expand automatically)	
	- Displays comprehension of the above listed policies	
	- Trainee shall demonstrate understanding of Ca Penal Code Section 836	
	- Demonstrates complete comprehension of how probable cause is used in arrests for felonies and misdemeanors, to include:	
	A. For a felony: An officer may arrest with a warrant, or without a warrant, if the officer has probable cause to believe the person to	o be
	arrested committed the felony, regardless of whether or not the felony was committed in the officer's presence.	
	B. For a misdemeanor: An officer may arrest with a warrant, or without a warrant, if the officer has probable cause to believe the	
	misdemeanor was committed in the officer's presence.	
	C. For a misdemeanor: See California Penal Code and California Peace Officers Legal Sourcebook for situations where officers are a	llowed
	by statute to make warrantless arrests for certain enumerated misdemeanors, even though the misdemeanors were not committed in the	ne
	officer's presence.	
	D. For a private person's arrest: See California Penal Code and California Peace Officers Legal Sourcebook for statutes on accepting this t	ype of
	arrest.	

9.2.04	Officer's Right to Search a Person The trainee shall recognize and explain the police officer's right to search a person when probable cause to arrest exists.									
Reference(s): Case # (If applicable) Incident										
	Received Instruction		Competency Demonstrat	:ed	How	Remedial Training		How		
	When completed, print full name	Date	When completed, print full name	Date	Demonstrated?	When completed, print full name	Date	Remediated?		
FTO:					Field Perform Role Play			Field Perform Role Play		
Trainee:					☐ Written Test☐ Verbal Test			☐ Written Test☐ Verbal Test		
Comments	(field will expand automatically)									

Additional	Information:							
9.2.04	Part A - Reference Agency P	olicies/Pro	cedures, if applicable (600 char	acters max	kimum)			□ N/A
	MPD Policy - Search and S	eizure						
	MPD Policy - Custody Sear	rches						
9.2.04	Part B - Agency Training Det	raile /field u	vill ovnand automatically)					
9.2.04		-						
			the above listed policies nderstanding of his/her right	t to sparch	n a nerson when n	rohable cause to arrest ev	ictc	
	- Hamee shan dem	Unstrate u	Tiderstanding of his/her right	. to searci	ra person when p	TODADIE Cause to arrest ex	1313	
9.2.05	Recognizing Probable Cause	for Police	Action					
3.2.03			ents, or calls for service depicti	ng instance	es where probable o	cause for police action may or	may not e	xist, the trainee
			and then explain the reasons be	_	•	,	,	,
Reference(5):					Case # (/)	f applicable)	Incident #
	Received Instruction		Competency Demonstrat	ed	How	Remedial Training		How
	When completed, print full name	Date	When completed, print full name	Date	Demonstrated?	When completed, print full name	Date	Remediated?
FTO:					Field Perform Role Play			Field Perform Role Play
Trainee:					☐ Written Test			Written Test
Comments	(field will expand automatically)				☐ Verbal Test			☐ Verbal Test
Comments	There will experie determenedity							
Additional	Information:							
9.2.01	Part A - Reference Agency P	olicies/Pro	cedures, if applicable (600 char	acters max	kimum)			⊠ N/A

5.9 California Codes and Laws Page **11** of **31**

- Trainee shall explain and demonstrate their understanding of the above described scenario as it pertains to the existence of probable cause for

9.2.01

police action

Part B - Agency Training Details (field will expand automatically)

9.3	LAWS OF ARREST										
9.3.01	Authority to Make an Arrest	:									
	The trainee shall explain a pe	ace officer'	s authority to make an arrest.								
Reference(s): Penal Code 836; Vehicle Code 40300.5 through 40302									Incident #		
	Received Instruction Competency Demonstrated How Remedi								How		
	When completed, print full name	Date	When completed, print full name	Date	Demonstrated?	When completed, print	full name	Date	Remediated?		
FTO:					Field Perform				Field Perform		
					Role Play Written Test				Role Play Written Test		
Trainee:					☐ Verbal Test				☐ Verbal Test		
Additional	Comments (field will expand automatically)										
		alisias/Duas	edures, if applicable (600 chai	ractors man	cina coma l				□ N/A		
9.3.01		-		racters max	amum)				∐ N/A		
	MPD Policy - Law Enforcer	ment Auth	ority								
9.3.01	9.3.01 Part B - Agency Training Details (field will expand automatically)										
	 Displays complete comprehension of the above listed policy and Ca Penal Code Section 836 Demonstrates understanding by explaining his/her authority, as a peace officer, to make an arrest 										

5.9 California Codes and Laws Page 12 of 31

9.3.02	O2 Arrest Requirements												
	The trainee shall explain the	various req	uirements related to arrests, to	minimally	include:								
	A. Time of day or night thatB. The information the permust be provided		may be made d must be provided and when i			done with the perso d procedures for ha			ted, and what				
Reference(s	s): Penal Codes <u>825; 840; 841; 8</u>	48; <u>849</u> ; <u>851</u>	.5; <u>853.5</u> ; and <u>853.6</u>				Case # (If ap	plicable)	Incident #				
	Received Instruction		l Training		How								
	When completed, print full name	Date	When completed, print full name	Date	Demonstrated?	When completed, print	full name	Date	Remediated?				
FTO:					Field Perform Role Play				Field Perform Role Play				
Trainee:		+			Written Test				Written Test				
Comments	te: Verbal Test Verbal Test Verbal Test												
Additional	Information:												
9.3.02	Part A - Reference Agency P	olicies/Proc	cedures, if applicable (600 char	acters max	imum)				□ N/A				
	MPD Policy - Law Enforcer		•										
	,		ecution (Custodial Interrogat	ion Requir	rements)								
	MPD Policy - Handcuffing MPD Policy - Seat Belts; M												
	TWI D'I Olloy Gode Bolts,	11 5 1 55,	030 011 0100										
9.3.02	Part B - Agency Training Det	ails (field w	ill expand automatically)										
• 1313		-	the above listed policies										
			g of the various requirement	ts related	to arrests. This she	ould minimally inc	lude:						
			ted to misdemeanor offense			outa							
	•		safety equipment during tra										
	c. Miranda advisement												
	d. Proper handling of prisoner's personal property												
	e. Booking procedures f. Being ever mindful to only use that amount of force that reasonably appears necessary to effect the arrest												
	f. Being ever mindfu	ii to oniy u	se that amount of force that	. reasonab	ly appears necess	ary to effect the a	rrest						

5.9 California Codes and Laws Page **13** of **31**

Private Person Arrest The trainee shall explain the requirements placed upon a private person making the arrest of another and to determine if the "private person" arrest is legal.											
s): Penal Codes <u>837</u> and <u>847</u>						Case # (If applie	cable)	Incident #			
Received Instruction		Competency Demonstrat	ted	How	Remedia	al Training		How			
When completed, print full name	Date	When completed, print full name	Date	Demonstrated?	When completed, prin	full name	Date	Remediated?			
				Field Perform				Field Perform Role Play			
				Written Test				Written Test			
				☐ Verbal Test				☐ Verbal Test			
	olicies/Pro	cedures, if applicable (600 cha	racters max	ximum)				□ N/A			
MPD Policy - Private Perso	ns Arrests										
=,											
Part B - Agency Training Deta	ails (field w	ill expand automatically)									
- Displays comprehension of the above listed policy											
- Demonstrates understanding by explaining the requirements placed upon a private person making the arrest of another and to											
	Received Instruction Received Instruction When completed, print full name (field will expand automatically) Information: Part A - Reference Agency Po MPD Policy - Private Perso Part B - Agency Training Deta Displays comprehe Demonstrates und Demonstrates und	The trainee shall explain the requirements: S): Penal Codes 837 and 847 Received Instruction When completed, print full name Date (field will expand automatically) Information: Part A - Reference Agency Policies/Procember MPD Policy - Private Persons Arrests Part B - Agency Training Details (field well) Displays comprehension of the Demonstrates understanding D	The trainee shall explain the requirements placed upon a private persons. Penal Codes 837 and 847 Received Instruction Competency Demonstrated When completed, print full name Date When completed, print full name	The trainee shall explain the requirements placed upon a private person making to specific person to the trainee shall explain the requirements placed upon a private person making to specific person to the training training to the training training to the training training to the training training training to the training t	The trainee shall explain the requirements placed upon a private person making the arrest of anothers): Penal Codes 837 and 847 Received Instruction Competency Demonstrated How Demonstrated? Penal Codes (Print full name Date When completed, print full name Date Penal Code (Play Written Test Written Test Werbal Test Werbal Test Werbal Test Werbal Test Part A - Reference Agency Policies/Procedures, if applicable (600 characters maximum) MPD Policy - Private Persons Arrests Part B - Agency Training Details (field will expand automatically) Part B - Agency Training Details (field will expand automatically) Displays comprehension of the above listed policy Demonstrates understanding of Ca Penal Code Section 837 Demonstrates understanding by explaining the requirements placed upon a private	The trainee shall explain the requirements placed upon a private person making the arrest of another and to determine is: Penal Codes 837 and 847	The trainee shall explain the requirements placed upon a private person making the arrest of another and to determine if the "private psi: Penal Codes 837 and 847 Received Instruction Competency Demonstrated How Demonstrated? When completed, print full name Date When completed, print full name Date Pield Perform Role Play Written Test Verbal Test	The trainee shall explain the requirements placed upon a private person making the arrest of another and to determine if the "private person spirate state of the "private person making the arrest of another and to determine if the "private person spirate			

5.9 California Codes and Laws Page **14** of **31**

9.3.04	Miranda Rights The trainee shall explain the	requireme	nts for advising a person of his/	her Mirand	da rights.					
Reference(s	5):						Case # (If a	pplicable)	Incident #	
	Received Instruction		Competency Demonstrat	ed	How	Remedi	al Training		How	
FTO:	When completed, print full name	Date	When completed, print full name	Date	Demonstrated? Field Perform	When completed, prin	t full name	Date	Remediated? Field Perform	
FIO:					Role Play Written Test				Role Play Written Test	
Trainee:					☐ Verbal Test				☐ Verbal Test	
Additional	Information:									
9.3.04	Part A - Reference Agency Po	olicies/Pro	cedures, if applicable (600 chai	racters max	kimum)				□ N/A	
	MPD Policy - Investigation MPD Policy - Temporary Co									
9.3.04	Part B - Agency Training Deta	ails (field w	vill expand automatically)							
	 Displays comprehension of the above listed policies Explains the requirements for advising a person of his/her Miranda rights Explain why a routine encounter turned detention may require Miranda advisement 									

5.9 California Codes and Laws Page **15** of **31**

9.3.05	Admittance onto Property The trainee shall explain the	The trainee shall explain the requirements regarding gaining admittance into a location to make an arrest.											
Reference(s	s): Penal Code <u>844</u>						Case # (If applicable	e) Incident #					
	Received Instruction		Competency Demonstrat	ted	How		al Training	How					
FTO: Trainee:	When completed, print full name	Date	When completed, print full name	Date	Demonstrated? Field Perform Role Play Written Test Verbal Test	When completed, prin	t full name Date	Remediated? Field Perform Role Play Written Test Verbal Test					
Comments	(field will expand automatically)												
Additional	Information:												
9.3.05	Part A - Reference Agency Po	olicies/Pro	cedures, if applicable (600 chai	racters max	ximum)			⊠ N/A					
9.3.05	Part B - Agency Training Deta	ails (field w	rill expand automatically)										
	 Trainee shall explain the requirements regarding gaining admittance into a location to make an arrest, to minimally include: a. Consent b. Warrant c. Fresh Pursuit 												

5.9 California Codes and Laws Page **16** of **31**

9.3.06	Allowable Use of Force The trainee shall explain the amount of force that may be used when effecting an arrest.											
Reference(s	· .				<u></u>		Case # (If a	pplicable)	Incident #			
FTO:	Received Instruction When completed, print full name	Date	Competency Demonstrat When completed, print full name	ed Date	How Demonstrated? Field Perform Role Play	Remedia When completed, print	I Training full name	Date	How Remediated? Field Perform Role Play			
Trainee:					Written Test Verbal Test				☐ Written Test☐ Verbal Test			
	(field will expand automatically) Information:											
9.3.06	Part A - Reference Agency Poli	cies/Proc	edures, if applicable (600 char	acters max	imum)				□ N/A			
	MPD Policy - Use of Force											
9.3.06	Part B - Agency Training Detail	s (field wi	ll expand automatically)									
	 Displays complete comprehension of the above listed policy Demonstrates competent understanding of use of force limitations, specifically the amount of force that may be used to effect an arrest 											

9.3.07	Reasonable Force The trainee shall explain the	term "reas	sonable" as it applies to the use	of force.							
Reference(s	s): Penal Code <u>835</u>						Case # (If ap	oplicable)	Incident #		
	Received Instruction		Competency Demonstrat	ted	How	Remedia	al Training		How		
	When completed, print full name	Date	When completed, print full name	Date	Demonstrated?	When completed, prin	t full name	Date	Remediated?		
FTO:					Field Perform Role Play				Field Perform Role Play		
Trainee:					☐ Written Test☐ Verbal Test				☐ Written Test☐ Verbal Test		
Comments	(field will expand automatically)										
Additional	I Information:										
9.3.07	Part A - Reference Agency Po	olicies/Pro	cedures, if applicable (600 char	racters max	ximum)				□ N/A		
	MPD Policy - Use of Force										
9.3.07	Part B - Agency Training Deta	ails (field w	vill expand automatically)								
	- Displays complete	compreh	ension of the above listed po	olicv							
	- Displays understanding of Ca Penal Code Section 835a										
	- Demonstrates understanding of use of force limitations as it applies to the term "reasonable"										
	 Demonstrates con 	nplete und	derstanding that excessive fo	orce has no	o place in professi	onal law enforcen	ent and wi	ill not be	tolerated		

5.9 California Codes and Laws Page **18** of **31**

9.3.08	Use of Physical Force and De The trainee shall review and	-	e lifornia law and department pol	licy conceri	ning the use of phys	ical force and deadl	y force.					
Reference(s	5):						Case # (If a	pplicable)	Incident #			
	Received Instruction		Competency Demonstrat	ted	How	Remedia	dial Training		How			
	When completed, print full name	Date	When completed, print full name	Date	Demonstrated?	When completed, prin	t full name	Date	Remediated?			
FTO:		1			Field Perform Role Play				Field Perform Role Play			
Trainee:					Written Test Verbal Test				Written Test Verbal Test			
Comments	(field will expand automatically)											
Additional	Information:											
9.3.08	Part A - Reference Agency Po	olicies/Pro	cedures, if applicable (600 char	racters ma:	ximum)				□ N/A			
	MPD Policy - Use of Force Federal Case Law - Tennes	see v Gar	ner									
9.3.08	Part B - Agency Training Deta	ails (field w	vill expand automatically)									
	- Displays complete comprehension of the above listed policy											
	 Displays understanding of Ca Penal Code Section 835a Shall explain MPD policy and Ca Law concerning the use of physical force and deadly force 											
			understanding of Tennessee v			, 10100						

5.9 California Codes and Laws Page **19** of **31**

9.3.09	False Imprisonment Liability The trainee shall explain instances where he/she is not civilly liable for false imprisonment arising out of an arrest.										
Reference(s	:): Penal Codes <u>142(c)</u> , <u>836.5</u> , an	d <u>847</u>	<u> </u>				Case # (If app	plicable)	Incident #		
	Received Instruction		Competency Demonstrate	ed	How	Remedia	l Training		How		
	When completed, print full name	Date	When completed, print full name	Date	Demonstrated?	When completed, print	full name	Date	Remediated?		
FTO:					Field Perform Role Play				Field Perform Role Play		
Trainee:					Written Test Verbal Test				Written Test Verbal Test		
Comments	(field will expand automatically)						•				
Additional	Information:										
9.3.09	Part A - Reference Agency Po	olicies/Proc	edures, if applicable (600 chare	acters max	rimum)				⊠ N/A		
9.3.09	Part B - Agency Training Deta	ails (field w	ill expand automatically)								
	- The trainee shall explain instances where he/she is not civilly liable for false imprisonment arising out of an arrest, keeping in mind Probable Cause and Officer/Public Safety										

9.3.10	10 Legal Exceptions to an Arrest											
	The trainee shall explain situ	ations whe	re legal exceptions to an arrest	might exis	t, including:							
	A. Diplomatic immunity (22	2 U.S. Const	titution, Chapter 6)		C. Congressional e	exceptions (<u>Article 1</u>	<u>, Section 6</u> , U.S. Cor	nstitution;				
	B. State misdemeanor rule	(<u>Hill v. Lev</u>	y, 117 Cal. App. 2d, 667; R <u>oyno</u>	<u>n v.</u>	Article 4, Sectio	on 2, California Cons	titution)					
	Battin, 55 CA 2nd 861)											
5.6							Case # (If applicable)	Incident #				
Reference	Reference(s):											
ı	Received Instruction		Competency Demonstrat	ed	How	Remedia	al Training	How				
ı	When completed, print full name	Date	When completed, print full name	Date	Demonstrated?	When completed, print	t full name Date	Remediated?				
FTO:					Field Perform Role Play			Field Perform Role Play				
Tuoinee					Written Test			Written Test				
Trainee:		<u> </u>		<u> </u>	☐ Verbal Test			☐ Verbal Test				
Comments	(field will expand automatically)											
Additional	Information:											
9.3. 10	Part A - Reference Agency P	olicies/Pro	cedures, if applicable (600 char	racters ma	ximum)			□ N/A				
	MPD Policy - Foreign Diplo	omatic and	d Consular Representatives									
	, .		,									
9.3.10	Part B - Agency Training Det	ails (field w	vill expand automatically)									
	- Displays compreh	ension of t	the above listed policy and th	he limitati	ions it imposes on	his/her enforceme	ent action					
					•							
	 Explains the State Misdemeanor Rule (referencing above listed case law), focusing on "committed in his/her presence" Explains how Article 1, Section 6 of the U.S. Constitution affects his/her enforcement action. It reads in part: 											
	"They (Senators and Representatives) shall in all Cases, except Treason, Felony and Breach of Peace, be privileged from Arrest during their											
	Attendance at the Session	of their re	espective Houses, and in goir	ng to and	returning from the	e same; and for an	y Speech or Deba	te in either				
	House, they shall not be q	uestioned	in any other Place."									

5.9 California Codes and Laws Page **21** of **31**

9.4	JUVENILE LAW AND PROCEDUR	RE								
9.4.01	Investigating Juvenile Offenses The trainee shall explain applicable These shall minimally include:	e laws pertaining to the investigation	of juvenile	offenses and to the	e apprehension and (detention of juvenile	e offenders.			
	A. Miranda advisementB. Welfare and Institutions Codes and any additional local ordina	s (WIC) <u>300</u> , <u>305</u> , <u>601</u> , <u>602</u> , <u>625</u> , <u>627</u> , ances and/or curfews	<u>707</u>	Education Code	s <u>48906</u> , <u>48260-66</u> , e	veniles: WIC <u>206</u> , <u>207</u>				
Reference(s):					Case # (If applicable)	Incident #			
	Received Instruction	Competency Demonstrate	ed	How	Remedial	l Training	How			
	When completed, print full name Da	te When completed, print full name	Date	Demonstrated? Field Perform	When completed, print	full name Date	Remediated? Field Perform			
FTO:				Role Play			Field Perform Role Play			
Trainee:				☐ Written Test☐ Verbal Test			☐ Written Test☐ Verbal Test			
	(field will expand automatically)									
	Information:									
9.4.01		s/Procedures, if applicable (600 char	acters max	rimum)			□ N/A			
	MPD Policy - Temporary Custod	dy of Juveniles								
9.4.01	Part B - Agency Training Details (fi	ield will expand automatically)								
	Part B - Agency Training Details (field will expand automatically) - Displays comprehension of the above listed policy - Explains mandates for juvenile Miranda advisement - Demonstrates understanding of Welfare and Institutions Codes (listed above) and Monterey City Codes applicable to juvenile offenses - Demonstrates understanding of laws pertaining to schools (including above listed PC/EC sections) and explain role of MPD School Resource Officer - Demonstrates understanding of MPD policy and procedure for handling juvenile detentions to include Secure vs. Non-secure detentions and juvenile log maintenance									

5.9 California Codes and Laws Page **22** of **31**

9.5	ADDITIONAL LAWS							
9.5.01	Alcoholic Beverage Control Act The trainee shall recognize violations of the Alcoholic Beverage Control Act and will locate the applicable sections including those prohibiting:							
	 A. After-hours sales and/or consumption of alcoholic beverages on licensed premises B. Selling/providing alcoholic liquor to any person under age 21 C. Selling/providing alcoholic liquor to a person who is visibly intoxicated 							
Reference(s	ference(s): Business and Professions Codes 23000 through 25762 Case # (If applicable) Incident #							
	Received Instruction		Competency Demonstrate	ed	How	Remedial Training		How
	When completed, print full name	Date	When completed, print full name	Date	Demonstrated?	When completed, print	t full name Date	Remediated?
FTO:					Field Perform Role Play			Field Perform Role Play
Trainee:		,			Written Test Verbal Test			☐ Written Test☐ Verbal Test
Additional	Information:							
9.5.01	Part A - Reference Agency Po	olicies/Proce	edures, if applicable (600 char	acters max	rimum)			⊠ N/A
9.5.01	Part B - Agency Training Deta	ils (field wil	ll expand automatically)					
	 Demonstrates he/she is familiar with Business and Professions Code 25631 Demonstrates he/she is familiar with Business and Professions Code 25658(a) Demonstrates he/she is familiar with Business and Professions Code 25602(a) Explains process for enforcing these violations 							

5.9 California Codes and Laws Page **23** of **31**

9.5.02	Probation/Parole Laws								
	The trainee shall review and explain the laws regarding probation and parole violations, searches, and holds including:								
	A. Penal Code (PC) <u>1203.2</u>				B. Penal Code (PC	i) <u>3056</u>			
Reference(s):						Case # (If a	pplicable)	Incident #
	Received Instruction		Competency Demonstrated		How	Remedia	al Training		How
	When completed, print full name	Date	When completed, print full name	Date	Demonstrated?	When completed, print	t full name	Date	Remediated?
FTO:					Field Perform Role Play				Field Perform Role Play
Trainee:					Written Test Verbal Test				Written Test Verbal Test
	(field will expand automatically)								
Additional	Information:								
9.5.02	Part A - Reference Agency Pe	olicies/Prod	cedures, if applicable (600 cha	racters max	kimum)				⊠ N/A
9.5.02	Part B - Agency Training Det	ails (field w	ill expand automatically)						
				nd 3455 o	f the California Pe	anal Code			
	 Demonstrates understanding of sections 1203.2, 3056 and 3455 of the California Penal Code Demonstrates understanding of probation/parole/PRCS conditions as they apply to searches Explains the process for requesting or enforcing a hold 								

5.9 California Codes and Laws Page **24** of **31**

9.5.03	Local Ordinance Violations The trainee shall recognize violations of local ordinances and shall be able to locate the applicable sections.							
Reference(s					e the applicable see		Case # (If applicable) Incident #
	Received Instruction		Competency Demonstrated		How	Remedial Training		How
	When completed, print full name	Date	When completed, print full name	Date	Demonstrated?	When completed, print	t full name Date	Remediated?
FTO:					Field Perform Role Play			Field Perform Role Play
Trainee:					Written Test Verbal Test			☐ Written Test ☐ Verbal Test
Comments	(field will expand automatically)			•				
Additional	Information:							
9.5.03	Part A - Reference Agency Po	olicies/Pro	cedures, if applicable (600 char	racters max	(imum)			□ N/A
	MPD Policy - City Code Vio	lations - Is	ssuing Citations and Filing Co	mplaints				
0.5.03	Paul D. Annua Turining Dat	-11- (6:-1-1	ill account describes and a little					
9.5.03	Part B - Agency Training Deta							
	•		ith a list of Monterey City Co	de (MCC)	sections			
	 Demonstrates kno Demonstrates abil 	_	r the MCC s ognize MCC violations and sh	all he ahle	to locate the ann	dicable sections ei	ther from the nro	wided list or the
	City of Monterey web site.		ignize wice violations and sin	an be able	, to locate the app	ileable sections er	ther from the pre	Widea list of the
	-Trainee will know when to complete a civil citation and when to issue a notice to appear citation for city code violations							

5.9 California Codes and Laws Page **25** of **31**

9.5.04	Constitutional Amendments Granting Individual Rights The trainee shall recognize the basic rights of all persons as granted by the United States Constitution and shall at all times adhere to those rights granted by the following amendments:							
	 A. First Amendment – Freedom of religion, speech, press, and public assembly B. Fourth Amendment – Search and seizure only by warrant or good cause C. Fifth Amendment – Right to trial, no double jeopardy, no self-incrimination, no punishment without due process, and no confiscation without compensation 				 D. Sixth Amendment – Right to a speedy trial E. Eighth Amendment – Excessive bail prohibited F. Fourteenth Amendment – Civil rights (see 18 USC Section 242 – Color of law/authority) 			
Reference(s	:): U.S. Constitution, Bill of Right	i <u>s</u>					Case # (If applicable)	Incident #
	Received Instruction When completed, print full name	Date	Competency Demonstrat	ed Date	How Demonstrated?	Remedia When completed, prin	al Training t full name Date	How Remediated?
FTO: Trainee:	when completed, print fail hame	Date	when completed, print fail name	Date	Field Perform Role Play Written Test Verbal Test	when completed, pill	Tull hame Date	Field Perform Role Play Written Test Verbal Test
Comments	(field will expand automatically)						·	
Additional	Information:							
9.5.04 Part A - Reference Agency Policies/Procedures, if applicable (600 characters maximum) **Law Enforcement Code of Ethics** MPD Policy - Oath of Office MPD Policy - Law Enforcement Authority MPD Policy - First Amendment Assemblies; MPD Policy - Search and Seizure								
9.5.04	Part B - Agency Training Det	ails (field w	ill expand automatically)					
	 Part B - Agency Training Details (field will expand automatically) Trainee shall demonstrate comprehension of the above listed policies Recognizes the basic rights of all persons as granted by the US Constitution and shall demonstrate the ability to adhere to those rights at all times 							

5.9 California Codes and Laws Page **26** of **31**

9.5.05	· ·								
	The trainee shall review, expl	ain, and/oi	give examples of any new/rev	ised state l	egislative mandates	5.			
Reference(s): POST Legislative Update Telecourses and CD ROMs; POST Required Updated or Refresher Training Requirements Case # (If applicable) Incide							Incident #		
	Received Instruction		Competency Demonstrated		How	Remedial Training		How	
	When completed, print full name	Date	When completed, print full name	Date	Demonstrated?	When completed, print	full name	Date	Remediated?
FTO:					Field Perform Role Play				Field Perform Role Play
					Written Test				Written Test
Trainee:					☐ Verbal Test				☐ Verbal Test
Comments	(field will expand automatically)								
Additional	Information:								
9.5.05	Part A - Reference Agency Po	olicies/Prod	cedures, if applicable (600 chai	racters max	kimum)				⊠ N/A
9.5.05	Part B - Agency Training Deta	ails (field w	ill expand automatically)						
	- Trainee shall demo	onstrate a	bility to continuously educat	e him/hei	rself on any new/r	evised state legisla	ative mand	lates	
	- Explains any new/revised state legislative mandates								

5.9 California Codes and Laws Page **27** of **31**

9.5.06	Marsy's Law								
	The trainee shall review and exp	olain the	requirements of the Victims' B	ill of Rights	Act of 2008 (Marsy	<u>r's Law</u>) and review t	:he Marsy's	Card.	
Reference(s	Reference(s): California Constitution, Article I, Section 28(b) Case # (If applicable) Incident #								Incident #
	Received Instruction		Competency Demonstrated		How	Remedia	Remedial Training		How
	When completed, print full name	Date	When completed, print full name	Date	Demonstrated?	When completed, print	full name	Date	Remediated?
FTO:					Field Perform Role Play				Field Perform
					Role Play Written Test				Role Play Written Test
Trainee:					☐ Verbal Test				☐ Verbal Test
Comments	(field will expand automatically)								
Additional	Information:								
9.5.06	Part A - Reference Agency Police	ies/Proc	edures, if applicable (600 char	acters max	imum)				⊠ N/A
	3 ,				,				,
9.5.06	Part B - Agency Training Details	(field wi	ll expand automatically)						
	- Trainee shall be prov	ided a s	upply of Marsy's Cards and	educated o	on issuing require	ments			
	- Trainee demonstrates understanding the Victim's Bill of Rights Act and when he/she is required to provide a citizen with a Marsy's Card								

See next page for Attestation

5.9 California Codes and Laws Page **28** of **31**

Part 5 - Section 9: California Codes and Laws

ATTESTATION FOR SECTION 9

TO ENTER YOUR ELECTRONIC SIGNATURE:

- Click on the 'X' in the signature line to activate the signature field > Right click and select "Sign" from the menu.
- Click on "Select Image" > Locate your signature file > Click "Open" to place your signature (date appears automatically).
- Enter your full name next to your signature.

YOUR ELECTRONIC SIGNATURES VERIFY that the Field Training Officer (FTO) and Trainee attest to the following:

- 1. The FTO(s) provided all instruction, training, and related feedback/comments to the Trainee in accordance with the agency's training requirements for this portion of the Field Training Program.
- 2. The Trainee demonstrated all competencies required for this portion of the Field Training Program.
- 3. If remedial training was performed, the results were reviewed by the appropriate FTO(s) and accepted by the Trainee.
- 4. The final evaluation of the Trainee's performance for this portion of the Field Training Program were approved by the FTO(s) and accepted by the Trainee.

Primary Field Training Officer:	X	Print Full Name:
Trainee:	X	Print Full Name:

IMPORTANT: After signing the Attestation, the file will be "locked" and **CANNOT BE MODIFIED**. If you need to make changes, both signatures must be removed and re-entered after the final revisions have been made.

To remove the electronic signature: Right click on the signature line > Select "Remove" from the menu.

See the following pages for Instructions to Administrators and FTOs

5.9 California Codes and Laws Page **29** of **31**

How to Complete Part 5 (Sections 1–18)

INSTRUCTIONS TO ADMINISTRATORS

VOLUME 2 OF THE FIELD TRAINING GUIDE CONSISTS OF 18 SECTIONS WHICH MAKE UP PART 5. Each section is provided as a separate file on the POST website (https://www.post.ca.gov/field-training--police-training.aspx). Prior to submitting your FTP Guide to POST for review, you must complete all 18 sections and include them as part of your Guide.

- 1. **Set up:** Keep an unchanged copy of each section file as a master for reference. Make a copy of the file to use for your agency-specific entries.
- 2. Front cover (optional): To keep a hard copy of Volume 2 for internal use, you can add your agency name and date to the front cover.
- 3. For each section (1–18):
 - a. Open the applicable file and add your agency name and date to the header on page 1. (DO NOT change any other headers or footers or alter any other sections of the file.)
 - b. Below each table:
 - Part A: Enter applicable references from your agency's Policies & Procedure Manual.
 - Part B: Enter your agency's training details.
- 4. **After completing ALL sections (1–18),** you MUST submit the following materials via flash drive, CD, or DVD to POST for review and approval (do not send printed copies):
 - 1) Your completed FTP Guide
 - 2) FTP Approval Checklist (POST Form 2-230)
 NOTE: Guides submitted without this form will NOT be reviewed.
 - 3) Your Department's Policy & Procedure Manual
- 5. MAIL YOUR ELECTRONIC MEDIA TO:

Commission on POST 860 Stillwater Road, Suite 100 West Sacramento, CA 95605 Attn: Basic Training Bureau (BTB)

6. You will receive status notification within 90 days from the date received.

See next page for Instructions to Field Training Officers

5.9 California Codes and Laws Page **30** of **31**

How to Complete Part 5 (Sections 1-18)

INSTRUCTIONS TO FIELD TRAINING OFFICERS (FTOs)

VOLUME 2 OF THE FIELD TRAINING GUIDE CONSISTS OF 18 SECTIONS WHICH MAKE UP PART 5. Each section has been customized by your agency administrator(s) to include references to policies and procedures and training details to meet your agency's Field Training Program requirements. Each file is provided as a separate file. For each section (1–18), complete all tables for each topic.

- 1. **Set up:** Keep an unchanged copy of each section file as a master for reference. Make a copy of the file to use for your training sessions.
- 2. Tracking your training sessions:
 - a. Upon completing each competency, enter the FTO and trainee names and dates, and how the competency was demonstrated, into the applicable tables.
 - b. Enter any note-worthy comments related to the trainee's performance.
- 3. If trainee requires remedial training:
 - c. Enter the FTO and trainee names and dates, and how the competency was remediated, to show that each competency was completed.
 - d. Enter any additional note-worthy comments related to the trainee's performance.
- 4. **Attestation:** After all competencies have been performed, including any remedial training, the primary FTO and Trainee MUST enter their electronic signatures on the Attestation page (see instructions) to verify that the Trainee has completed this portion of the Field Training Program.

End Section

5.9 California Codes and Laws Page **31** of **31**

AGENCY: MONTEREY POLICE DEPARTMENT
FIELD TRAINING PROGRAM GUIDE – VOLUME 2

$\begin{array}{c} \text{Section } 10 \\ \text{Search and Seizure} \end{array}$

10.1 – 10.3 COMPETENCY REQUIREMENTS

	Contents				
10.1	Coardh Canaanta				
10.1	Search Concepts				
10.2	Seizure Concepts				
10.3	Warrants				
List of Subtopics					
Attestation					
Instructions to Administrators					
Instruc	ctions to FTOs				

Note to Administrators

In order for POST to review and approve your agency's *Field Training Guide*, you MUST submit the following electronic files:

- 1) The POST FTP Approval Checklist (Form 2-230)
- 2) Your department's Policy & Procedure Manual
- 3) Your completed Guide (Volumes 1 & 2), including ALL competency requirements covered in Part 5, Sections 1–18.

LIST OF SUBTOPICS

10.1 SEARCH CONCEPTS 10.1.01 Terminology 10.1.02 Circumstances Allowing Legally Authorized Searches 10.1.03 Items Which May Be Legally Searched 10.1.04 Limits of Searches 10.1.05 Exclusionary Rule 10.2 SEIZURE CONCEPTS

10.2.01 Lawful Evidence Seizure

10.3 WARRANTS 10.3.01 Obtaining Search and Arrest Warrants 10.3.02 Serving Search and Arrest Warrants 10.3.03 Demonstrating Proper Procedures for Obtaining and Serving Warrants

5.10 Search and Seizure Page 2 of 16

SECTION	110 SEARCH AND SEIZU	JRE							
	CHECK (ONE ONLY	: PHASE 1 PHAS	E 2	PHASE 3 P	HASE 4 PHA	SE 5		
Trainee				FTO					
Trainee				110					
10.1	SEARCH CONCEPTS								
10.1.01	Terminology								
	The trainee shall review and	explain the	following terms relative to sea	rches:					
	A. Consent			1	E. Instrumentaliti	es of a crime			
	B. Scope of Searches			1	F. Contraband				
	C. Contemporaneous			(G. Knock and Not	ice			
	D. Probable Cause			I	H. Container sear	ch doctrine			
Reference(s	5):						Case # (If applicable)	Incident #	
	.,.								
	Received Instruction Competency Demonstrated How Remedial Training How								
	Received Instruction	T _	Competency Demonstrat	1	How			How	
	Received Instruction Signature	Date	Competency Demonstrate Signature	Date	Demonstrated?	Remedia Signature	Date	Remediated?	
FTO:		Date		1	Demonstrated? ☐ Field Perform ☐ Role Play			Remediated? Field Perform Role Play	
FTO: Trainee:		Date		1	Demonstrated? Field Perform Role Play Written Test			Remediated? Field Perform Role Play Written Test	
	Signature	Date		1	Demonstrated? ☐ Field Perform ☐ Role Play			Remediated? Field Perform Role Play Written Test	
Trainee:	Signature	Date		1	Demonstrated? Field Perform Role Play Written Test			Remediated? Field Perform Role Play Written Test	
Trainee:	Signature	Date		1	Demonstrated? Field Perform Role Play Written Test			Remediated? Field Perform Role Play Written Test	
Trainee:	Signature	Date		1	Demonstrated? Field Perform Role Play Written Test			Remediated? Field Perform Role Play Written Test	
Trainee: Comments	Signature	Date		1	Demonstrated? Field Perform Role Play Written Test			Remediated? Field Perform Role Play Written Test	
Trainee: Comments	Signature Information:			Date	Demonstrated? Field Perform Role Play Written Test Verbal Test			Remediated? Field Perform Role Play Written Test	
Trainee: Comments Additional	Signature Information:		Signature	Date	Demonstrated? Field Perform Role Play Written Test Verbal Test			Remediated? Field Perform Role Play Written Test Verbal Test	
Trainee: Comments Additional	Signature Information:		Signature	Date	Demonstrated? Field Perform Role Play Written Test Verbal Test			Remediated? Field Perform Role Play Written Test Verbal Test	
Trainee: Comments Additional	Signature Information:		Signature	Date	Demonstrated? Field Perform Role Play Written Test Verbal Test			Remediated? Field Perform Role Play Written Test Verbal Test	

5.10 Search and Seizure Page **3** of **16**

10.1.01 Part B - Agency Training Details (field will expand automatically)

- Trainee shall explain the above listed terms relative to searches and demonstrate understanding of search authority and limitations
- Consent: Shall explain when consent should be requested to search and what the limitations are for a consent search
- Scope of Searches: Shall explain when a search could move outside the scope of his/her investigation
- Incident to Arrest: Shall explain through example when a search is incident to arrest
- Probable Cause: Shall explain why probable cause is generally needed for a lawful search, and what constitutes probable cause
- Instrumentalities of a Crime: Shall explain when/why instrumentalities of a crime may be searched (i.e., vehicle, bag) and seized
- Contraband: Shall explain what constitutes contraband and how contraband affects your ability to search (i.e., possession or plain view)
- Knock and Notice: Shall explain knock and notice requirements and instances where knock and notice may not be required (i.e., exigent circumstances, officer safety)
- Container Search Doctrine: Shall explain how containers may be seized if he/she has probable cause to believe evidence of a crime is in the container, but not searched without a warrant

10.1.02	Circumstances Allowing Leg	Circumstances Allowing Legally Authorized Searches							
	The trainee shall recognize a shall minimally include:	The trainee shall recognize and explain the circumstances under which the following types of legally authorized searches may be made. These circumstances shall minimally include:							
	A. Pat searches for weapon	ns		E. Plain sight					
	B. Consent searches					est			
	C. Probable cause search				G. Exigent circum	stances			
	D. A search warrant								
Reference(s):						Case # (If applicable)	Incident #	
	Received Instruction Competency Demonstrated								
	Received Instruction	1	Competency Demonstrat	ted	How	Remedia	al Training	How	
	Received Instruction Signature	Date	Competency Demonstrat Signature	Date	Demonstrated?	Remedia Signature	al Training Date	Remediated?	
FTO:		_		1	Demonstrated? Field Perform		 _	Remediated? Field Perform	
		_		1	Demonstrated? Field Perform Role Play		 _	Remediated?	
FTO: Trainee:		_		1	Demonstrated? Field Perform Role Play		 _	Remediated? Field Perform Role Play	
	Signature	_		1	Demonstrated? Field Perform Role Play Written Test		 _	Remediated? Field Perform Role Play Written Test	
Trainee:	Signature	_		1	Demonstrated? Field Perform Role Play Written Test		 _	Remediated? Field Perform Role Play Written Test	
Trainee:	Signature	_		1	Demonstrated? Field Perform Role Play Written Test		 _	Remediated? Field Perform Role Play Written Test	

5.10 Search and Seizure Page 4 of 16

Additional Information:

10.1.02	Part A - Reference Agency Policies/Procedures, if applicable (600 characters maximum)	□ N/A
	MPD Policy - Search and Seizure	
	MPD Policy - Custody Searches	
	MPD Policy - Warrant Service	

10.1.02 Part B - Agency Training Details (field will expand automatically)

- Trainee shall demonstrate comprehension of the above listed policies
- Pat Searches for Weapons: Shall explain when a pat search for weapons is warranted and what the limitations are for a pat search
- Consent Searches: Shall explain when consent should be requested to search and what the limitations are for a consent search. Shall explain the person's right to rescind consent to search
- Probable Cause Search: Shall explain his/her right to search a person or property once probable cause has been established. Shall explain limitations to this rule
- Search Warrant: Explains the process for obtaining and executing a search warrant. Explains the inherent risks that come with warrant services. Explains the limitations of search warrants (i.e., areas/people to be searched, items being searched for)
- Plain Sight: Shall explain the definition of "plain sight" and how this allows him/her to search for additional contraband
- Incident to Arrest: Shall explain the requirement to search all subjects incident to arrest. Explains ability to search personal property incident to arrest
- Exigent Circumstances: Shall explain his/her authority to search based on exigent circumstances and the potential for evidence to be destroyed
- Probation/Parole Search: Shall explain authority to search based on a person's probation/parole conditions. Explains the need to confirm probation/parole status before executing the search

5.10 Search and Seizure Page 5 of 16

10.1.03	Items Which May Be Legally Searched							
	The trainee shall identify iter	ms for whic	h an officer may legally search.	These items	s shall minimally in	iclude:		
	A. Dangerous weapons				D. Contraband			
	B. Fruits of the crime			Е	. Suspects			
	C. Instruments of the crime	е		F	. Additional victi	ims		
Reference(s	·):						Case # (If applicable)	Incident #
	Received Instruction		Competency Demonstrat	ed	How	Remedia	l Training	How
	Signature	Date	Signature	Date	Demonstrated?	Signature	Date	Remediated?
FTO:					☐ Field Perform ☐ Role Play			Field Perform Role Play
Trainee:					Written Test Verbal Test			☐ Written Test ☐ Verbal Test
Comments:							<u> </u>	
Additional	Information:							
10.1.03	Part A - Reference Agency P	olicies/Pro	cedures, if applicable (600 char	racters maxi	imum)			☐ N/A
	MPD Policy - Search and S	eizure						
10.1.03	Part B - Agency Training Det	ails (field w	vill expand automatically)					
			omprehension of the above		•			
	- Shall items for wh	ich he/she	e may legally search. These sl	hould mini	mally include tho	se listed above		

5.10 Search and Seizure Page **6** of **16**

10.1.04								
	The trainee shall discuss the	limits of se	earches when conducted with po	ersons, veh	icles, and buildings	including:		I
	A. Protective sweeps			(C. Inventory sear	ches		I
	B. Closed containers							I
Reference(s	- ;):						Case # (If applicable)	Incident #
	Received Instruction	1	Competency Demonstrat	ted	How	Remedia	al Training	How
	Signature	Date	Signature	Date	Demonstrated?	Signature	Date	Remediated?
FTO:					Field Perform Role Play			Field Perform Role Play
T-ninos.				+	Written Test			Written Test
Trainee: Comments:					☐ Verbal Test			☐ Verbal Test
Additional	Information:							
10.1.04	Part A - Reference Agency F	olicies/Pro	ocedures, if applicable (600 chai	racters max	amum)			⊠ N/A
10.1.04	Part B - Agency Training De	tails (field v	vill expand automatically)					
		ite undersi	tanding of and explain the lim	nits of sear	ches when condu	ucted with persons	, vehicles, and build	dings to
	include the following:							
	•		plain authority to perform a	protective	sweep search for	r public/officer safe	ety (i.e., sweep a re	sidence during
	a domestic violence investigations. B. Closed Containers	_	plain the need to gain either	concent of	r coarch warrant t	to soarch a closed (container when he	sha haliovas it
	contains evidence of a cri		piant the need to gain either	consent of	Sedicii Walialii (lo search a closed c	Jontainer when he/	she believes it
		es: Shall ex	xplain the limitations of an in earch	ventory se	arch (i.e., prior to	o towing a vehicle).	. Explains how cont	raband in plain

5.10 Search and Seizure Page **7** of **16**

10.1.05	Exclusionary Rule The trainee shall explain the "exclusionary rule" and its effect upon police action and procedures including:									
	A. Court filings B. Prosecution of suspects									
Reference(s	s):						Case # (If applicable)	Incident #		
	Received Instru	uction	Competency Demonst	ated	How	Remedia	al Training	How		
	Signature	Date	Signature	Date	Demonstrated?	Signature	Date	Remediated?		
FTO:					Field Perform Role Play			Field Perform Role Play		
Trainee:					☐ Written Test☐ Verbal Test			☐ Written Test☐ Verbal Test		
Comments:										
Additional	Information:									
10.1.05	1.05 Part A - Reference Agency Policies/Procedures, if applicable (600 characters maximum) N/A									
10.1.05	Part B - Agency Trainin	g Details (field)	vill expand automatically)							
			understanding of the "excluvidence seized through an u	•		missible in a crimir	nal trial			

5.10 Search and Seizure Page 8 of 16

10.2	SEIZURE CONCEPTS											
10.2.01	Lawful Evidence Seizure The trainee shall review and explain the concept of lawful evidence seizure, including instances where force may be justified, such as:											
	A. Preventing a suspect from swallowing evidence B. Inducing a suspect to vomit C. Extracting blood evidence from a suspect D. Extracting fingerprint evidence from a suspect											
Reference(5):						Case # (If a	pplicable)	Incident #			
	Received Instruction		Competency Demonstrat	ed	How	Remedia	al Training		How			
	Signature	Date	Signature	Date	Demonstrated?	Signature		Date	Remediated?			
FTO:					Field Perform Role Play Written Test				Field Perform Role Play Written Test			
Trainee:					☐ Verbal Test				☐ Verbal Test			
Comments												
Additional	Information:											
10.2.01	Part A - Reference Agency P	olicies/Pro	cedures, if applicable (600 chai	racters max	kimum)				□ N/A			
	MPD Policy - Use of Force	(Use of Fo	orce to Seize Evidence)									

5.10 Search and Seizure Page **9** of **16**

10.2.01 Part B - Agency Training Details (field will expand automatically)

- Trainee shall demonstrate comprehension of the above listed policy
- Trainee shall review and explain the concept of lawful evidence seizure, including instances where force may be justified, such as:
- A. Preventing a suspect from swallowing evidence: Shall explain his/her understanding of MPD policy. Understands that although MPD policy does not prohibit him/her from using force to prevent a suspect from swallowing evidence, it is discouraged
- B. Inducing a suspect to vomit: Shall explain his/her understanding that he/she is encouraged to only use techniques and methods taught by the Monterey Police Department. Explains his/her understanding that emergency medical services should be requested if he/she believes a dangerous substance has been ingested by a suspect
- C. Extracting Blood Evidence from a Suspect: Shall explain the process for extracting blood evidence from a suspect to include consent and obtaining a warrant. Explains his/her understanding that no force shall be used to obtain blood evidence
- D. Extracting Fingerprint Evidence from a Suspect: Shall explain the process for obtaining fingerprints from a suspect including incident to arrest and consent

10.3	WARRANTS										
10.3.01	-	Obtaining Search and Arrest Warrants The trainee shall explain the laws and procedures for obtaining search and arrest warrants, to minimally include:									
	A. Probable cause necessity C. Process for obtaining warrants during and after business hours B. Allowable exclusions (including hot pursuit and emergency situations)										
Reference(s	5):						Case # (If a	pplicable)	Incident #		
	Received Instruction	Received Instruction Competency Demonstrated How Remedial Training How									
	Signature	Date	Signature	Date	Demonstrated?	Signature		Date	Remediated?		
FTO:					Field Perform Role Play Written Test				Field Perform Role Play Written Test		
Trainee:					☐ Verbal Test				Verbal Test		
Comments:											

5.10 Search and Seizure Page **10** of **16**

Additional	Information:									
10.3.01	Part A - Reference Agency Policies/Procedures, if applicable (600 characters maximum)									
10.3.01	Part B - Agency Training De	tails (field v	vill expand automatically)							
	comprehension		on local procedure for obtain						above	
10.3.02	Serving Search and Arrest V									
		•	or serving search and arrest wa		_					
	A. Hours of service for feldB. Hours of service for mis	-			E. "Signing off" w	ice for search warrar arrants/return	its, and exc	emptions t	.0	
	C. Hours of service for sea									
Reference(5):						Case # (If o	applicable)	Incident #	
	Received Instruction	1	Competency Demonstra	ted	How	Remedia	al Training		How	
	Signature	Date	Signature	Date	Demonstrated? Field Perform	Signature		Date	Remediated? Field Perform	
FTO:					Role Play				Role Play	
Trainee:					☐ Written Test☐ Verbal Test				☐ Written Test☐ Verbal Test	
Comments										

5.10 Search and Seizure Page **11** of **16**

Additional	Information:									
10.3.02	3.02 Part A - Reference Agency Policies/Procedures, if applicable (600 characters maximum)									
10.3.02	Part B - Agency Training [Details (field	will expand automatically)						
	such as public place and	d subject alı	orized hours of service for ready in custody for unr a and notice for search v	elated bookabl	e charge					
10.3.03	Demonstrating Proper Pr Given an incident and nec the appropriate warrant(s	essary proba			varrant, the trainee	shall follow agenc	y procedures	for obtain	ing and serving	
Reference(5):		_			_	Case # (If	applicable)	Incident #	
	Received Instruct		Competency Dem		How		dial Training		How	
FTO:	Signature	Date	Signature	Date	Demonstrated? Field Perform Role Play Written Test	Signature		Date	Remediated? Field Perform Role Play Written Test	
Trainee: Comments					☐ Verbal Test				☐ Verbal Test	

5.10 Search and Seizure Page 12 of 16

Additional Information:

10.3.03	Part A - Reference Agency Policies/Procedures, if applicable (600 characters maximum)	∐ N/A
	MPD Policy - Warrant Service	
10.3.03	Part B - Agency Training Details (field will expand automatically)	

- Trainee shall demonstrate comprehension of the above listed policy
- Trainee shall demonstrate he/she can follow MPD procedures for obtaining and serving search or arrest warrants when necessary
- probable cause exists as documented in the MPD MPD Policy Warrant Service policy

 Trainee shall demonstrate procedure for serving arrest warrant to include: confirming warrant through Warrant Control, requesting a cover officer, etc.

See next page for Attestation

5.10 Search and Seizure Page 13 of 16

Part 5 - Section 10: Search and Seizure

ATTESTATION FOR SECTION 10

TO ENTER YOUR ELECTRONIC SIGNATURE:

- Click on the 'X' in the signature line to activate the signature field > Right click and select "Sign" from the menu.
- Click on "Select Image" > Locate your signature file > Click "Open" to place your signature (date appears automatically).
- Enter your full name next to your signature.

YOUR ELECTRONIC SIGNATURES VERIFY that the Field Training Officer (FTO) and Trainee attest to the following:

- 1. The FTO(s) provided all instruction, training, and related feedback/comments to the Trainee in accordance with the agency's training requirements for this portion of the Field Training Program.
- 2. The Trainee demonstrated all competencies required for this portion of the Field Training Program.
- 3. If remedial training was performed, the results were reviewed by the appropriate FTO(s) and accepted by the Trainee.
- 4. The final evaluation of the Trainee's performance for this portion of the Field Training Program were approved by the FTO(s) and accepted by the Trainee.

Primary Field Training Officer:	X	Print Full Name:
Trainee:	X	Print Full Name:

IMPORTANT: After signing the Attestation, the file will be "locked" and **CANNOT BE MODIFIED**. If you need to make changes, both signatures must be removed and re-entered after the final revisions have been made.

To remove the electronic signature: Right click on the signature line > Select "Remove" from the menu.

See the following pages for Instructions to Administrators and FTOs

5.10 Search and Seizure Page **14** of **16**

How to Complete Part 5 (Sections 1–18)

INSTRUCTIONS TO ADMINISTRATORS

VOLUME 2 OF THE FIELD TRAINING GUIDE CONSISTS OF 18 SECTIONS WHICH MAKE UP PART 5. Each section is provided as a separate file on the POST website (https://www.post.ca.gov/field-training--police-training.aspx). Prior to submitting your FTP Guide to POST for review, you must complete all 18 sections and include them as part of your Guide.

- 1. Set up: Keep an unchanged copy of each section file as a master for reference. Make a copy of the file to use for your agency-specific entries.
- 2. Front cover (optional): To keep a hard copy of Volume 2 for internal use, you can add your agency name and date to the front cover.
- 3. For each section (1–18):
 - a. Open the applicable file and add your agency name and date to the header on page 1. (DO NOT change any other headers or footers or alter any other sections of the file.)
 - b. Below each table:
 - Part A: Enter applicable references from your agency's Policies & Procedure Manual.
 - Part B: Enter your agency's training details.
- 4. **After completing ALL sections (1–18),** you MUST submit the following materials via flash drive, CD, or DVD to POST for review and approval (do not send printed copies):
 - 1) Your completed FTP Guide
 - 2) FTP Approval Checklist (POST Form 2-230)
 NOTE: Guides submitted without this form will NOT be reviewed.
 - 3) Your Department's Policy & Procedure Manual
- 5. MAIL YOUR ELECTRONIC MEDIA TO:

Commission on POST 860 Stillwater Road, Suite 100 West Sacramento, CA 95605 Attn: Basic Training Bureau (BTB)

6. You will receive status notification within 90 days from the date received.

See next page for Instructions to Field Training Officers

5.10 Search and Seizure Page **15** of **16**

How to Complete Part 5 (Sections 1-18)

INSTRUCTIONS TO FIELD TRAINING OFFICERS (FTOs)

VOLUME 2 OF THE FIELD TRAINING GUIDE CONSISTS OF 18 SECTIONS WHICH MAKE UP PART 5. Each section has been customized by your agency administrator(s) to include references to policies and procedures and training details to meet your agency's Field Training Program requirements. Each file is provided as a separate file. For each section (1–18), complete all tables for each topic.

- 1. **Set up:** Keep an unchanged copy of each section file as a master for reference. Make a copy of the file to use for your training sessions.
- 2. Tracking your training sessions:
 - a. Upon completing each competency, enter the FTO and trainee names and dates, and how the competency was demonstrated, into the applicable tables.
 - b. Enter any note-worthy comments related to the trainee's performance.
- 3. If trainee requires remedial training:
 - c. Enter the FTO and trainee names and dates, and how the competency was remediated, to show that each competency was completed.
 - d. Enter any additional note-worthy comments related to the trainee's performance.
- 4. **Attestation:** After all competencies have been performed, including any remedial training, the primary FTO and Trainee MUST enter their electronic signatures on the Attestation page (see instructions) to verify that the Trainee has completed this portion of the Field Training Program.

End Section

5.10 Search and Seizure Page **16** of **16**

AGENCY: MONTEREY POLICE DEPARTMENT
FIELD TRAINING PROGRAM GUIDE – VOLUME 2

SECTION 11
Report Writing

11.1 – 11.2 COMPETENCY REQUIREMENTS

Contents

- 11.1 Field Notes and Notebook
- 11.2 Report Writing Requirements

List of Subtopics

Attestation

Instructions to Administrators

Instructions to FTOs

Note to Administrators

In order for POST to review and approve your agency's Field Training Guide, you MUST submit the following electronic files:

- 1) The POST FTP Approval Checklist (Form 2-230)
- 2) Your department's Policy & Procedure Manual
- 3) Your completed Guide (Volumes 1 & 2), including ALL competency requirements covered in Part 5, Sections 1–18.

LIST OF SUBTOPICS

11.1 FIELD NOTES AND NOTEBOOK

11.1.01 Necessity for Field Notes
11.1.02 Discoverable Contents
11.1.03 Types of Entries
11.1.04 Recording Pertinent Information

11.2 REPORT WRITING REQUIREMENTS

11.2.01	Flow of Completed Reports
11.2.02	Report Depository
11.2.03	Records Unit
11.2.04	Records Unit
11.2.05	Importance of Police Reports
11.2.06	Components of a Well-Written Police Report
11.2.07	Types of Report Forms
11.2.08	"Cold" Crime Reports
11.2.09	Preparing a Written Report
11.2.10	Completing Reports Following an Arrest

5.11 Report Writing Page 2 of 20

SECTION	11 REPORT WRITING											
	СНЕСК С	ONE ONLY	PHASE 1	PHASE	2	PHASE 3	☐ PH	ASE 4	☐ PHA	SE 5		
Trainee					FTO							
11.1	FIELD NOTES AND NOTEBO	ООК										
11.1.01	Necessity for Field Notes											
	The trainee shall explain the	necessity fo	or field notes. The	explanation sh	hall minim	ally include	:					
	A. References for future inv	estigation			(C. Beat or	area info	rmation				
	B. References for future co	urt appeara	ince									
Reference(s	5):									Case # (If o	applicable)	Incident #
	Received Instruction Competency Demonstrated How Remedial Training How											
	When completed, print full name	Date	When completed, p		Date	How Demonsti	_	When co	mpleted, print		Date	How Remediated?
FTO:						Field Pe						Field Perform
				+		Role Pla	_					Role Play Written Test
Trainee:						☐ Verbal	Test					☐ Verbal Test
Comments	(field will expand automatically)											
Additional	Information:											
11.1.01	Part A - Reference Agency Po	olicies/Proc	edures, if applica	ble (600 chara	acters max	imum)						⊠ N/A

5.11 Report Writing Page **3** of **20**

11.1.01 Part B - Agency Training Details (field will expand automatically)

- Trainee shall demonstrate understanding of the necessity for field notes
- Trainee shall explain the necessity and minimally include:
- Reference for current investigation, reference for future investigation, reference for future court appearance and reference for officer knowledge of beat or area

The trainee shall recognize That the contents of field notes are discoverable in a court proceeding. Reference(s): Case # (If applicable) Incident	11.1.02 Discoverable	rable Contents									
Reference(s): Received Instruction Competency Demonstrated How				and the factor of							
Received Instruction Received Instruction Competency Demonstrated How Demonstrated? When completed, print full name Date Demonstrated? When completed, print full name Date Remerkable Prior Pr	ine trainee s	iee shall recognize That the co	ontents of field notes are discove	erable in a c	ourt proceeding.						
Received Instruction When completed, print full name Date Proc Fro: Trainee: Comments (field will expand automatically) Remedial Training When completed, print full name Date Remedial Training When completed, print full name Date Remedial Training When completed, print full name Proc Gole Play Written Test Verbal Test Verbal Test Additional Information:	Reference(s):						Case # (If applicable)	Incident #			
When completed, print full name Date When completed, print full name Date Demonstrated? When completed, print full name Date Remersia. FTO: Field Perform Role Play Written Test Verbal Test Verbal Test Comments (field will expand automatically) Additional Information:	.,										
FTO: Field Perform Role Play Role Written Test Verbal Test Verbal Test Comments (field will expand automatically) Additional Information:	Re	Received Instruction	Remedia	al Training	How						
Trainee: Comments (field will expand automatically) Additional Information:	When complete	mpleted, print full name Date	When completed, print full name	Date	Demonstrated?	When completed, prin	t full name Date	Remediated?			
Trainee: Role Play Role Written Test Written Test Verbal Test	FTO:				_			Field Perform			
Trainee: Verbal Test Verb Comments (field will expand automatically) Additional Information:					-			Role Play			
Comments (field will expand automatically) Additional Information:	Trainee:							Written Test Verbal Test			
Additional Information:	Comments (field will evnan	expand automatically)									
	Commond (J.C. Tim C. Paris and C. C. P										
11.1.02 Part A - Reference Agency Policies/Procedures, if applicable (600 characters maximum)	Additional Information:	on:									
	11.1.02 Part A - Refe	Reference Agency Policies/Pr	rocedures, if applicable (600 cha	racters max	rimum)			⊠ N/A			
11.1.02 Part B - Agency Training Details (field will expand automatically)											

5.11 Report Writing Page 4 of 20

Trainee shall acknowledge their understanding that their field notes shall remain professional and factual

Trainee shall demonstrate understanding that anything entered into his/her field notes is discoverable in a court proceeding

11.1.03	Types of Entries The trainee shall identify the types of information that may/should be entered into his/her field notes or notebook. This information may include: A. Date, day, time, and vehicle number B. Name(s) of additional personnel and supervisor C. Type of incident Case # (If applicable) Incident #										
nejerence(s	5). 										
	Received Instruction Competency Demonstrated How Remedial Training How										
	When completed, print full name Date When completed, print full name Date Demonstrated? When completed, print full name Date Remediated? Field Perform Fi										
FTO:	Role Play										
Trainee:	ainee: Written Test										
Additional Information:											
11.1.03 Part A - Reference Agency Policies/Procedures, if applicable (600 characters maximum) N/A											
11.1.03	Part B - Agency Training Details	s (field wi	ll expand automatically)								
	 Trainee shall identify all types of information that may/should be entered into his/her field notes. This information may include the above listed items Trainee shall demonstrate competency to create legible thorough field notes 										

5.11 Report Writing Page **5** of **20**

11.1.04	4 Recording Pertinent Information									
	Given an incident, the trained	shall prop	perly use field notes or a notebo	ook to reco	rd pertinent inform	ation.				
Reference(s):						Case # (If app	olicable)	Incident #	
	Received Instruction		Competency Demonstrat	ted	How	Remedia	al Training		How	
	When completed, print full name	Date	When completed, print full name	Date	Demonstrated?	When completed, print	full name	Date	Remediated?	
FTO:					Field Perform Role Play				Field Perform Role Play	
					Written Test				Written Test	
Trainee:					☐ Verbal Test				☐ Verbal Test	
Additional	Additional Information:									
11.1.04	Part A - Reference Agency Po	licies/Pro	cedures, if applicable (600 cha	racters max	kimum)				⊠ N/A	
11.1.04	Part B - Agency Training Deta	ails (field w	vill expand automatically)							
	- Trainee shall demo	nstrate t	norough field note taking for	an actual	call for service in	cident				

5.11 Report Writing Page 6 of 20

11.2	REPORT WRITING REQUIR	REMENTS							
11.2.01	Flow of Completed Reports								
	The trainee shall exhibit an a	ppropriate	knowledge of the flow of comp	oleted repo	rts and the relative	importance of the i	nformation	that they	contain.
Reference('s):						Case # (If o	applicable)	Incident #
	Received Instruction	Remedia	al Training		How				
	When completed, print full name Date When completed, print full name Date When completed, print full name Date Demonstrated?							Date	Remediated?
FTO:					Field Perform Role Play				Field Perform Role Play
Trainee:					Written Test				Written Test
					☐ Verbal Test				☐ Verbal Test
Additiona	Additional Information:								
11.2.01	Part A - Reference Agency Po	olicies/Prod	cedures, if applicable (600 char	racters max	ximum)				⊠ N/A
									
11.2.01	11.2.01 Part B - Agency Training Details (field will expand automatically)								
	- Trainee shall be instructed on the flow of completed reports. Trainee shall demonstrate understanding of this as well as the relative importance of the information that they contain								

5.11 Report Writing Page **7** of **20**

11.2.02	.02 Report Depository										
	The trainee shall give the local	ation of the	e report depository.								
Reference(s	5):						Case # (If a	applicable)	Incident #		
	Received Instruction		Competency Demonstrat	ed	How	Remedia	al Training		How		
	When completed, print full name	Date	When completed, print full name	Date	Demonstrated?	When completed, print	full name	Date	Remediated?		
FTO:					Field Perform				Field Perform		
	Role Play Role Play Role Play Written Test										
Trainee:	Trainee: Verbal Test Verbal Test										
Comments	Comments (field will expand automatically)										
Additional	Additional Information:										
11.2.02 Part A - Reference Agency Policies/Procedures, if applicable (600 characters maximum) N/A											
11.2.02	11.2.02 Part B - Agency Training Details (field will expand automatically)										
	- Trainee shall explain their knowledge of the report submission process and where to access completed reports once approved										

5.11 Report Writing Page 8 of 20

11.2.03	Records Unit The trainee shall describe the function for the records unit in the reporting process.									
Reference(s		runction i	or the records drift in the repor	tilig proces			Case # (If a	ıpplicable)	Incident #	
710) 01 01100 (0	·/·									
	Received Instruction		Competency Demonstrat	ed	How	Remedia	l Training		How	
	When completed, print full name	Date	When completed, print full name	Date	Demonstrated?	When completed, print	full name	Date	Remediated?	
FTO:					Field Perform Role Play				Field Perform	
					Role Play Written Test				Role Play Written Test	
Trainee:					☐ Verbal Test				☐ Verbal Test	
Comments	ments (field will expand automatically)									
Additional Information:										
11.2.03	11.2.03 Part A - Reference Agency Policies/Procedures, if applicable (600 characters maximum)									
11.1.00	Turer Hereremee Agency 11		cedares, ii appiidable (ees enar	accero max	,					
11.2.03	11.2.03 Part B - Agency Training Details (field will expand automatically)									
	- Trainee shall demonstrate understanding of the Records Department functions and their involvement in the reporting process									
	- Trainee shall explain the resources available through the Records Department									

5.11 Report Writing Page 9 of 20

11.2.04	Investigative Units and the District Attorney's Office The trainee shall describe the functions of the investigative unit(s) and the District Attorney's Office in the reporting process.									
	The trainee shall describe the fun	nctions of the investigative	unit(s) and the Distric	Attorney's Office II	n the reporting proc					
Reference(s	5):					Case # (If applicable	?) Incident #			
	Received Instruction	Competency	/ Demonstrated	How	Remedia	l Training	How			
	When completed, print full name	Date When completed, prin	t full name Date	Demonstrated?	When completed, print	full name Date	Remediated?			
FTO:				Field Perform Role Play			Field Perform Role Play			
				Written Test			Written Test			
Trainee:				☐ Verbal Test			☐ Verbal Test			
Comments	(field will expand automatically)	•	,			•	·			
Additional	Additional Information:									
11.2.04	Part A - Reference Agency Policie	es/Procedures, if applicab	le (600 characters max	rimum)			⊠ N/A			
	- ,		·	•						
11.2.04	Part B - Agency Training Details ((field will expand automati	cally)							
	- Trainee shall explain when the investigative unit is utilized in the initial phase of the reporting process as well as the follow up phase									
	- Trainee shall explain the process for forwarding case reports to the District Attorney's Office for prosecution consideration									

5.11 Report Writing Page 10 of 20

11.2.05	1.2.05 Importance of Police Reports The trainee shall discuss the importance of police reports, including these uses:										
	A. Recording facts into perm	anent reco	ord	[D. Providing statis	tical data					
	B. Providing coordination of	follow-up	activities	E	E. Providing a sou	rce for trainee evalu	ıation				
	C. Providing investigative lea	ads		F	Providing refer	ence material					
Reference(s	5):	Case # (If applicable)	Incident #								
	Received Instruction Competency Demonstrated How Remedial Training										
	When completed, print full name Date When completed, print full name Date Demonstrated? When completed, print full name Date Remediated?										
FTO:	FTO: Field Perform Role Play Field Perform Role Play										
Trainee:	□ Written Test □ Written Test										
	Comments (field will expand automatically)										
	Additional Information:										
11.2.05	Part A - Reference Agency Po	licies/Proc	edures, if applicable (600 char	acters max	imum)			□ N/A			
	MPD Policy - Report Prepar	ation									
11.2.05	11.2.05 Part B - Agency Training Details (field will expand automatically)										
	- Trainee shall demonstrate comprehension of the above listed policy										
	- Trainee shall explain the importance of police reports, including the above listed uses										

5.11 Report Writing Page 11 of 20

11.2.06 Components of a Well-Written Police Report											
	•		a well-written police report. T	hese shall ir	nclude:						
	A. Accuracy				F. Objectivity						
	B. Brevity				-	nd structural correct	iness				
	C. Completeness			ı	H. Timeliness						
	D. Clarity			1	. First person/ac	tive voice/past tens	e				
	E. Legibility/Neatness										
Reference(s	Reference(s): Case # (If applicable) Incident #										
	Received Instruction Competency Demonstrated How Remedial Training How										
	When completed, print full name Date When completed, print full name Date Demonstrated? When completed, print full name Date Remediated?										
FTO:	FTO: Field Perform Field Perform Role Play Role Play										
Traince	Traince: Written Test Written Test										
Comments (field will expand automatically)											
Additional Information:											
11.2.06	11.2.06 Part A - Reference Agency Policies/Procedures, if applicable (600 characters maximum)										
	MPD Policy - Report Preparation										
	5 . G. G. Meport i reparation										
11.2.06	11.2.06 Part B - Agency Training Details (field will expand automatically)										
	- Trainee shall demonstrate comprehension of the above listed policy										
	- Trainee shall dem	onstrate c	ompetent report writing skil	ls to includ	de the above liste	d requirements fo	r acceptable	e report	S		

5.11 Report Writing Page 12 of 20

11.2.07	Types of Report Forms The trainee shall identify the proper report forms to be utilized in given situations (e.g., Missing Persons, DUI, Found Property, etc.)										
Reference(s	;):						Case # (If ap	oplicable)	Incident #		
	Received Instruction		Competency Demonstrat	ed	How	Remedia	l Training		How		
	When completed, print full name	Date	When completed, print full name	Date	Demonstrated?	When completed, print	full name	Date	Remediated?		
FTO:					Field Perform				Field Perform		
					Role Play Written Test				Role Play Written Test		
Trainee:					☐ Verbal Test				☐ Verbal Test		
Comments (field will expand automatically)											
Additional	Additional Information:										
11.2.07	11.2.07 Part A - Reference Agency Policies/Procedures, if applicable (600 characters maximum)										
11.2.07	Part B - Agency Training Deta	ils (field w	ill expand automatically)								
11.2.07	 Part B - Agency Training Details (field will expand automatically) Trainee shall demonstrate understanding of which forms are required for each report type Trainee shall demonstrate competency by completing each form thoroughly and legibly Trainee shall demonstrate understanding of where each form is to be submitted once completed (i.e., with report, separate to records department) 										

5.11 Report Writing Page 13 of 20

11.2.08	"Cold" Crime Reports Following the completion of a preliminary investigation of a "cold" crime, the trainee shall record all pertinent information in correct format on the proper report form.								
Reference(Reference(s): Case # (If applicable) Incident #								
	Received Instruction		Competency Demonstrated		How	Remedial Training		How	
	When completed, print full name	Date	When completed, print full name	Date	Demonstrated?	When completed, print	full name	Date	Remediated?
FTO:					Field Perform Role Play				Field Perform Role Play
					Written Test				Written Test
Trainee:					☐ Verbal Test				☐ Verbal Test
Additional	Information:								
11.2.08		olicies/Pro	cedures, if applicable (600 chai	racters max	rimum)				□ N/A
					ŕ				
	MPD Policy - Report Preparation								
11.2.08	Part B - Agency Training Det	ails (field w	ill expand automatically)						
11.1.00		-							
	 Trainee shall demonstrate comprehension of the above listed policy Trainee shall demonstrate competency in a cold case investigation by recording all pertinent information in correct format on the proper report form 								

5.11 Report Writing Page 14 of 20

11.2.09	11.2.09 Preparing a Written Report The trainee shall prepare a report that minimally includes:								
Reference(s	A. Organizing facts in chrorB. Relating facts in appropriC. Correctly filling in all appropri		 D. Properly establishing who, what, when, where, why, how, and how many E. Properly establishing the elements of the crime(s), when appropriate Case # (If applicable) Incident #						
	Received Instruction When completed, print full name	Date	Competency Demonstrat When completed, print full name	Date	How Demonstrated?	When completed, prin	al Training	Date	How Remediated?
FTO:	, ,				Field Perform Role Play				Field Perform Role Play
Trainee:					☐ Written Test☐ Verbal Test				☐ Written Test☐ Verbal Test
Comments	Comments (field will expand automatically)								
Additional	Information:								
11.2.09	11.2.09 Part A - Reference Agency Policies/Procedures, if applicable (600 characters maximum)								
	MPD Policy - Report Preparation								

5.11 Report Writing Page 15 of 20

11.2.09 Part B - Agency Training Details (field will expand automatically)

- Trainee shall demonstrate comprehension of the above listed policy
- Trainee shall demonstrate competency by preparing a complete report that minimally includes:
- A. Organizing facts in chronological order documenting the incident like a story so it can be easily understood by the average person
- B. Relating facts in appropriate sentence form focusing on accuracy, brevity, completeness, clarity, and grammatical and structural correctness
- C. Correctly filling in all appropriate boxes focusing on attention to detail and proofreading forms
- D. Properly establishing who, what, when, where, why, how, and how many focusing on thorough field note taking and transferring information to report properly
- E. Properly establishing the elements of the crime(s), when appropriate demonstrates comprehension of common crime elements and ensuring these elements are met during initial investigation

11.2.10	Completing	Reports	Following ar	n Arrest
---------	------------	---------	--------------	----------

Given an incident in which an arrest is made, the trainee shall demonstrate the ability to satisfactorily complete all the appropriate police reports involved, to minimally include:

- A. Elements constituting the offense
- B. Complete documentation of reasonable/probably cause
- C. Complete description of all physical evidence, where it was found, and its disposition

D.	Complete listing of all suspects, including whether or not they are in
	custody

Reference(s): Case # (If applicable)									Incident #
	Received Instruction When completed, print full name	Date	Competency Demonstrat When completed, print full name	ed Date	How Demonstrated?	Remedia When completed, print	Il Training	Date	How Remediated?
FTO: Trainee:	When completed, print tall raine	Dute	Wich completed, plant to hame	Bate	Field Perform Role Play Written Test Verbal Test	mon completed, pint	Tull Harrie	Dute	Field Perform Role Play Written Test Verbal Test
Comments (field will expand automatically)									

5.11 Report Writing Page 16 of 20

Additional Information:

11.2.10	Part A - Reference Agency Policies/Procedures, if applicable (600 characters maximum)	□ N/A
	MPD Policy - Report Preparation	

11.2.10 Part B - Agency Training Details (field will expand automatically)

- Trainee shall demonstrate comprehension of the above listed policy
- Trainee shall demonstrate ability to satisfactorily complete a police report following an arrest, to minimally include:
- A. Ensuring the elements of the crime have been met
- B. Proper documentation of how he/she established reasonable/probable cause
- C. Descriptive documentation of all physical evidence, location(s) found, and its final disposition (i.e., photographed, physically collected, and where booked)
- D. Descriptive and accurate listing of all suspects, including whether or not they are in custody and final disposition of subjects in custody

See next page for Attestation

5.11 Report Writing Page 17 of 20

Part 5 - Section 11: Report Writing

ATTESTATION FOR SECTION 11

TO ENTER YOUR ELECTRONIC SIGNATURE:

- Click on the 'X' in the signature line to activate the signature field > Right click and select "Sign" from the menu.
- Click on "Select Image" > Locate your signature file > Click "Open" to place your signature (date appears automatically).
- Enter your full name next to your signature.

YOUR ELECTRONIC SIGNATURES VERIFY that the Field Training Officer (FTO) and Trainee attest to the following:

- 1. The FTO(s) provided all instruction, training, and related feedback/comments to the Trainee in accordance with the agency's training requirements for this portion of the Field Training Program.
- 2. The Trainee demonstrated all competencies required for this portion of the Field Training Program.
- 3. If remedial training was performed, the results were reviewed by the appropriate FTO(s) and accepted by the Trainee.
- 4. The final evaluation of the Trainee's performance for this portion of the Field Training Program were approved by the FTO(s) and accepted by the Trainee.

Primary Field Training Officer:	X	Print Full Name:
	X	
Trainee:		Print Full Name:

IMPORTANT: After signing the Attestation, the file will be "locked" and **CANNOT BE MODIFIED**. If you need to make changes, both signatures must be removed and re-entered after the final revisions have been made.

To remove the electronic signature: Right click on the signature line > Select "Remove" from the menu.

See the following pages for Instructions to Administrators and FTOs

5.11 Report Writing Page 18 of 20

How to Complete Part 5 (Sections 1–18)

INSTRUCTIONS TO ADMINISTRATORS

VOLUME 2 OF THE FIELD TRAINING GUIDE CONSISTS OF 18 SECTIONS WHICH MAKE UP PART 5. Each section is provided as a separate file on the POST website (https://www.post.ca.gov/field-training--police-training.aspx). Prior to submitting your FTP Guide to POST for review, you must complete all 18 sections and include them as part of your Guide.

- 1. **Set up:** Keep an unchanged copy of each section file as a master for reference. Make a copy of the file to use for your agency-specific entries.
- 2. Front cover (optional): To keep a hard copy of Volume 2 for internal use, you can add your agency name and date to the front cover.
- 3. For each section (1–18):
 - a. Open the applicable file and add your agency name and date to the header on page 1. (DO NOT change any other headers or footers or alter any other sections of the file.)
 - b. Below each table:
 - Part A: Enter applicable references from your agency's Policies & Procedure Manual.
 - Part B: Enter your agency's training details.
- 4. **After completing ALL sections (1–18),** you MUST submit the following materials via flash drive, CD, or DVD to POST for review and approval (do not send printed copies):
 - 1) Your completed FTP Guide
 - 2) FTP Approval Checklist (POST Form 2-230)
 NOTE: Guides submitted without this form will NOT be reviewed.
 - 3) Your Department's Policy & Procedure Manual
- 5. MAIL YOUR ELECTRONIC MEDIA TO:

Commission on POST 860 Stillwater Road, Suite 100 West Sacramento, CA 95605 Attn: Basic Training Bureau (BTB)

6. You will receive status notification within 90 days from the date received.

See next page for Instructions to Field Training Officers

5.11 Report Writing Page 19 of 20

How to Complete Part 5 (Sections 1-18)

INSTRUCTIONS TO FIELD TRAINING OFFICERS (FTOs)

VOLUME 2 OF THE FIELD TRAINING GUIDE CONSISTS OF 18 SECTIONS WHICH MAKE UP PART 5. Each section has been customized by your agency administrator(s) to include references to policies and procedures and training details to meet your agency's Field Training Program requirements. Each file is provided as a separate file. For each section (1–18), complete all tables for each topic.

- 1. **Set up:** Keep an unchanged copy of each section file as a master for reference. Make a copy of the file to use for your training sessions.
- 2. Tracking your training sessions:
 - a. Upon completing each competency, enter the FTO and trainee names and dates, and how the competency was demonstrated, into the applicable tables.
 - b. Enter any note-worthy comments related to the trainee's performance.
- 3. If trainee requires remedial training:
 - c. Enter the FTO and trainee names and dates, and how the competency was remediated, to show that each competency was completed.
 - d. Enter any additional note-worthy comments related to the trainee's performance.
- 4. **Attestation:** After all competencies have been performed, including any remedial training, the primary FTO and Trainee MUST enter their electronic signatures on the Attestation page (see instructions) to verify that the Trainee has completed this portion of the Field Training Program.

End Section

5.11 Report Writing Page 20 of 20

SECTION 12

Control of Persons/Prisoners/Mentally III

12.1 – 12.7 COMPETENCY REQUIREMENTS

	Contents								
12.1 12.2 12.3 12.4 12.5 12.6	Control/Searching of Persons Handcuffing Legal Responsibilities and Requirements with Prisoners Transporting Prisoners Booking Prisoners People with Disabilities	12.7 Mental Illness Cases List of Subtopics Attestation Instructions to Administrators Instructions to FTOs							

Note to Administrators

In order for POST to review and approve your agency's Field Training Guide, you MUST submit the following electronic files:

- 1) The POST FTP Approval Checklist (Form 2-230)
- 2) Your department's Policy & Procedure Manual
- 3) Your completed Guide (Volumes 1 & 2), including ALL competency requirements covered in Part 5, Sections 1–18.

LIST OF SUBTOPICS

l 2.1	CONTRO	DL/SEARCHING OF PERSONS		12.5.08	Legalities of Prisoner/Inmate Searches
	12.1.01	Safety Tactics		12.5.09	Prisoner Release
	12.1.02	Search Techniques		12.5.10	Response to Jail Emergencies
	12.1.03	Searching the Opposite Sex	12.6	PEOPLE V	WITH DISABILITIES
L 2.2	HANDCU	JFFING			Americans with Disabilities Act (ADA)
	12.2.01	Purpose of Handcuffing		12.6.02	Behavior Due to Disabilities
	12.2.02	Handcuffing/Restraint Device Principles		12.6.03	Dealing with Cognitive Impairment
	12.2.03	Agency Policy Regarding Handcuffing Prisoners		12.6.04	Non-compliance as a Warning Sign
	12.2.04	Handcuffing and Transporting Single or Multiple Suspects		12.6.05	Standard Tactical Assessments and Safeguards
L 2.3	LEGAL RI	ESPONSIBILITIES AND REQUIREMENTS WITH PRISONERS	12.7	MENTAL	ILLNESS CASES
	12.3.01	Protecting Prisoners		12.7.01	State Law and Agency Policy
	12.3.02	Prisoner Provisions		12.7.02	Considerations When Handling or Dealing with Mentally
	12.3.03	Prisoner's Right to Make Calls			III/Emotionally Disturbed Persons
	12.3.04	Property Receipts		12.7.03	Mental Health Facility or Regional Center
	12.3.05	Local Policy/Legal Aspects of Prisoners' Rights and Privileges		12.7.04	72-Hour Hold
	12.3.06	Willful Inhumanity or Oppression toward Prisoners		12.7.05	Required Procedures for WIC 5150
				12.7.06	Alternative Methods
L 2.4		ORTING PRISONERS		12.7.07	Required Documentation and/or Reports
	12.4.01	Agency Policy		12.7.08	Demonstrating Knowledge of Proper Procedure
	12.4.02	Transport of Prisoner(s) in a Patrol Vehicle		12.7.09	Address Issues Related to Stigma
	12.4.03	Prior to Booking a Prisoner			
L 2.5	BOOKING	G PRISONERS			
	12.5.01	Booking Juveniles			
	12.5.02	Jail Facility			
	12.5.03	Securing Weapons Prior to Entering Custody Facility			
	12.5.04	Booking Documents/Procedures			
	12.5.05	Booking Adult Prisoners			
	12.5.06	Other Types of Prisoners			


12.5.07 Inmate Classification

SECTION	12 CONTROL OF PERSO	NS/PRISC	NERS/MENTA	ALLY ILL							
	СНЕСК О	NE ONLY:	PHASE 1	PHASE	2	PHASE 3	PHASI	E 4	SE 5		
+					FTO						
Trainee					FTO						
12.1	CONTROL/SEARCHING OF I	PERSONS									
12.1.01	Safety Tactics										
	The trainee shall be able to sa	fely and eff	ectively control (verbally and ph	nysically) (one or more	suspects, a	pplying all offic	er safety ta	actics, inclu	ıding:
	A. Approach				[watch out				
	B. Cover position with vehicle	le(s) and pe	rson(s)		E	E. Commur	nications wi	th cover office	r/danger sig	gnals	
	C. Position of advantage										
Reference(s):								Case # (If o	applicable)	Incident #
	Received Instruction		Competen	cy Demonstrated	1	How		Remedi	al Training		How
	Received Instruction When completed, print full name	Date	When completed, pr	·	Date	Demonstra		Remedi /hen completed, prin		Date	Remediated?
FTO:		Date		·		_	form			Date	
FTO: Trainee:		Date		·		Demonstra Field Perf	form / Test			Date	Remediated? Field Perform
Trainee:		Date		·		Demonstra Field Peri Role Play Written 1	form / Test			Date	Remediated? Field Perform Role Play Written Test
Trainee:	When completed, print full name	Date		·		Demonstra Field Peri Role Play Written 1	form / Test			Date	Remediated? Field Perform Role Play Written Test
Trainee:	When completed, print full name	Date		·		Demonstra Field Peri Role Play Written 1	form / Test			Date	Remediated? Field Perform Role Play Written Test
Trainee: Comments	When completed, print full name	Date		·		Demonstra Field Peri Role Play Written 1	form / Test			Date	Remediated? Field Perform Role Play Written Test
Trainee: Comments	When completed, print full name (field will expand automatically)		When completed, pr	rint full name	Date	Demonstra Field Peri Role Play Written 1 Verbal Te	form / Test			Date	Remediated? Field Perform Role Play Written Test
Trainee: Comments Additional	When completed, print full name (field will expand automatically) Information: Part A - Reference Agency Pol MPD Policy - Use of Force	licies/Proce	When completed, pr	rint full name	Date	Demonstra Field Peri Role Play Written 1 Verbal Te	form / Test			Date	Remediated? Field Perform Role Play Written Test Verbal Test
Trainee: Comments Additional	When completed, print full name (field will expand automatically) Information: Part A - Reference Agency Pol MPD Policy - Use of Force MPD Policy - Control Device	licies/Proce	When completed, pr	rint full name	Date	Demonstra Field Peri Role Play Written 1 Verbal Te	form / Test			Date	Remediated? Field Perform Role Play Written Test Verbal Test
Trainee: Comments Additional	When completed, print full name (field will expand automatically) Information: Part A - Reference Agency Pol MPD Policy - Use of Force	licies/Proce es and Tec ergy Devic	When completed, pr	ble (600 charac	Date	Demonstra Field Peri Role Play Written 1 Verbal Te	form / Test			Date	Remediated? Field Perform Role Play Written Test Verbal Test

12.1.01 Part B - Agency Training Details (field will expand automatically)

- Trainee shall demonstrate comprehension of the above listed policies
- Trainee shall demonstrate ability to safely and effectively control (verbally and physically) one or more suspects, applying all MPD trained officer safety tactics, including the above listed tactics
- Trainee shall explain the importance for having a cover officer when dealing with multiple subjects and any time a subject will be taken into custody

12.1.02	Search Techniques										
	The trainee shall be able to o	lemonstrate	e effective search techniques fo	or both ma	e and female suspe	cts, including:					
	A. Constant alertness, inclu	ıding keenir	ng hands in view		C. Standing. knee	ling, and prone posit	tion searche	25			
	B. Maintaining control and	position of	advantage		D. Safeguarding of weapons						
Reference(s	5):						Case # (If a	pplicable)	Incident #		
	Received Instruction		Competency Demonstrat	ed	How	Remedia	al Training		How		
	When completed, print full name	Date	When completed, print full name	Date	Demonstrated?	When completed, prin	t full name	Date	Remediated?		
FTO:					Field Perform				Field Perform		
					Role Play				Role Play		
Trainee:					Written Test				Written Test		
					☐ Verbal Test				☐ Verbal Test		
Comments	(field will expand automatically)										
Additional	Information:										
12.1.02	Part A - Reference Agency P	olicies/Proc	cedures, if applicable (600 chai	racters max	kimum)				□ N/A		
	MPD Policy - Search and S	eizure									
	•		raphing Detainees (Pat-Dow	n Saarcha	·c)						
		_	raphing Detainees (Fat-Dow	ii Searche	3)						
	MPD Policy - Custody Sear	cries									



12.1.03	Searching the Opposite Sex The trainee shall review and explain agency policy regarding searching individuals of the opposite sex.												
Reference(s	5):						Case # (If ap	oplicable)	Incident #				
	Received Instruction	Remedia	l Training		How								
	When completed, print full name	Date	When completed, print full name	Date	Demonstrated?	When completed, print	full name	Date	Remediated?				
FTO:					☐ Field Perform☐ Role Play				Field Perform Role Play				
Trainee:					☐ Written Test☐ Verbal Test				☐ Written Test☐ Verbal Test				
Comments	(field will expand automatically)												
Additional	Information:												
12.1.03	Part A - Reference Agency Po	olicies/Proc	cedures, if applicable (600 char	acters max	rimum)				□ N/A				
	MPD Policy - Search and Se MPD Policy - Custody Sear MPD Policy - Portable Bod	ches	meras (BWC) and Mobile Au	dio/Video	(MAV) Recorders								

12.1.03 Part B - Agency Training Details (field will expand automatically)

- Trainee shall demonstrate comprehension of the above listed policies
- Trainee shall review and explain MPD policy regarding searching individuals of the opposite sex
- Trainee shall cover his/her obligation to make a reasonable effort to summon an officer of the same sex as the subject and if one is not available or it is not practicable to summon an officer of the same sex as the subject, the following guidelines should be followed:
- A. Another officer or supervisor should witness the search
- B. The officer should not search areas of the body covered by tight-fitting clothing, sheer clothing or clothing that could not reasonably conceal a weapon
- Trainee shall demonstrate understanding that all searches shall be recorded via BWC

12.2	HANDCUFFING												
12.2.01	Purpose of Handcuffing												
	The trainee shall identify the	purposes o	of handcuffing. These shall mini	mally inclu	de the temporary re	estraint of a suspect	to prevent:						
	A. Attack C. Destruction or concealment of evidence or contraband												
	B. Escape												
Reference(s	5):						Case # (If applicable)	Incident #					
	Received Instruction		Competency Demonstrat	ed	How	Remedia	al Training	How					
	When completed, print full name	Date	When completed, print full name	Date	Demonstrated?	When completed, prin	t full name Date	Remediated?					
FTO:					Field Perform			Field Perform					
					Role Play Written Test			Role Play Written Test					
Trainee:					☐ Verbal Test			☐ Verbal Test					
Comments	(field will expand automatically)												

			٠.	•					- 1	•							
Λ	~	п	п	•	n	n	2	ır	'n	\mathbf{r}	m	m	ıa	т	n	n	٠.
_	v	ч		. "	v		а	 •		·	4 1		ıa	u	·		

12.2.01	.01 Part A - Reference Agency Policies/Procedures, if applicable (600 characters maximum)									
	MPD Policy - Handcuffing	and Restra	ints							
12.2.01	Part B - Agency Training Det	ails (field w	ill expand automatically)							
	- Trainee shall demo	onstrate co	omprehension of the above I	listed poli	су					
			nderstanding of the purpose	s for hand	dcuffing, to minim	ally include the te	mporary re	straint o	of a suspect to	
	prevent the above listed a - Trainee shall demo		ne ability to put officer safety	, first whe	en entering an end	counter with any s	ubiect			
							,			
12.2.02	Handcuffing/Restraint Device	e Principle:	S							
			ffing principles that should be r	met in orde	er to reasonably gua	rantee the tempora	ry restraint	of a susp	ect. The	
	principles shall minimally inc									
	A. Control of the suspect(s)B. Proper positioning of the		indcuffs hands, key outlets, and double			d restraints devices olled removal of har				
	locking mechanisms	e suspect s	nanus, key outlets, and double		i. Sale and contro	oned removal of har	iucuiis aiiu c	other rest	Tailit devices	
	C. Reasonable degree of tig	ghtness								
	D. Observation of restraine	ed suspects								
Reference(s	;):						Case # (If ap	pplicable)	Incident #	
	Received Instruction		Competency Demonstrate	ed	How	Remedi	al Training		How	
	When completed, print full name	Date	When completed, print full name	Date	Demonstrated?	When completed, prin	t full name	Date	Remediated?	
FTO:					Field Perform Role Play				Field Perform Role Play	
Trainee:					☐ Written Test☐ Verbal Test				☐ Written Test☐ Verbal Test	
Comments	(field will expand automatically)				1					

Additional Information:

12.2.02	.02 Part A - Reference Agency Policies/Procedures, if applicable (600 characters maximum)									
	MPD Policy - Handcuffing	and Restra	ints							
12.2.02	Doub D. Assurer Training Date	aila /fialali	II averaged systems stickelly)							
12.2.02	Part B - Agency Training Det									
			emprehension of the above		•					
			handcuffing principals used Impetency of MPD trained or				aint and sa	атету от а	suspect	
			nderstanding of the need to		•	•	handcuff/	hand pos	itioning.	
	handcuff tightness and do		•		,,,,,,,,,,,,,,,,,,,,,,,,,,,,,,,,,,,,,,,	0 1 1	,		<i>0,</i>	
12.2.03	Agency Policy Regarding Har	ndcuffing Pr	isoners							
		•	agency policy regarding the ha	indcuffing o	of prisoners, includin	ng males, females, ju	ıveniles, m	entally ill,	pregnant	
	females, and all other types	of detainees	/prisoners.							
Reference(s):						Case # (If a	ipplicable)	Incident #	
	Received Instruction		Competency Demonstrat	ed	How	Remedia	l Training		How	
	When completed, print full name	Date	When completed, print full name	Date	Demonstrated?	When completed, print	full name	Date	Remediated?	
FTO:					Field Perform Role Play				Field Perform Role Play	
Trainee:					Written Test				Written Test	
					☐ Verbal Test				☐ Verbal Test	
Comments	(field will expand automatically)									

Additional	Information:								
12.2.03	Part A - Reference Agency P	olicies/Prod	cedures, if applicable (600 char	acters max	imum)				□ N/A
	MPD Policy - Handcuffing MPD Policy - Temporary C								
12.2.03	Part B - Agency Training Det	ails (field w	ill expand automatically)						
	Trainee shall demeTrainee shall expla	onstrate co ain how a s	omprehension of the above suspect's gender, age, mentanderstanding that safety, wh	l or physic	cal condition can				
12.2.04	Handcuffing and Transporting The trainee shall be able to sarrest scene.	•	Multiple Suspects ffectively handcuff single or mu	ltiple suspe	ects and, if necessa	ry, transport single a	and multiple	suspects	away from an
Reference(s	5):						Case # (If ap	oplicable)	Incident #
	Received Instruction		Competency Demonstrat	ed	How	Remedia	al Training		How
	When completed, print full name	Date	When completed, print full name	Date	Demonstrated?	When completed, print	full name	Date	Remediated?
FTO: Trainee:					Field Perform Role Play Written Test Verbal Test				Field Perform Role Play Written Test Verbal Test

Comments (field will expand automatically)

Additional Information:

12.2.04	Part A -	Reference Agency Policies/Procedures, if applicable (600 characters maximum)	□ N/A
	MPD P	olicy - Handcuffing and Restraints	
	MPD P	olicy - Seat Belts	
	MPD P	olicy - Custody Searches	
	MPD P	olicy - Prisoner Transport Procedure 3460	
12.2.04	Part B -	Agency Training Details (field will expand automatically)	
	-	Trainee shall demonstrate comprehension of the above listed policies	
	-	Trainee shall demonstrate understanding of MPD policy and practice regarding handcuffing and transporting single or multiple	
	suspec	ts (keeping in mind he/she should always have a cover when detaining a suspect(s))	
	-	Trainee shall physically demonstrate proper and safe handcuffing of single and multiple suspects as well as proper transporting.	This
	should	include:	
	A.	Officer Safety, position of advantage, keeping weapons away from suspect	
	B.	Assuring proper application of handcuffs, proper fit to prevent injury, and double locking the handcuffs	
	C.	Assuring suspect is properly seat belted into rear seat of patrol vehicle	
	D.	Always monitor suspect for medical need after they are taken into custody (especially if force was used)	
	E.	Recognizes the need to have two officers in vehicle when transporting more than one suspect outside MPD jurisdiction (i.e., Cou	unty Jail)

12.3	LEGAL RESPONSIBILITIES AND REQUIREMENTS WITH PRISONERS												
12.3.01	Protecting Prisoners												
	The trainee shall review and explain the legal responsibilities for protecting prisoners.												
Reference(s): Case # (If applicable) Incident #													
	Received Instruction		Competency Demonstrat	ted	How	Remedi	al Training		How				
	When completed, print full name	Date	When completed, print full name	Date	Demonstrated?	When completed, prin	t full name	Date	Remediated?				
FTO:					Field Perform Role Play				Field Perform Role Play				
Trainee:					☐ Written Test☐ Verbal Test				☐ Written Test☐ Verbal Test				
Comments	(field will expand automatically)												

Additional Information:

12.3.01	Part A - Reference Agency Policies/Procedures, if applicable (600 characters maximum)											
	MPD P	olicy - Handcuffing and Restraints										
	MPD P	olicy - Temporary Custody of Juveniles										
	MPD Policy - Seat Belts											
12.3.01	Part B -	Agency Training Details (field will expand automatically)										
	-	Trainee shall demonstrate comprehension of the above listed policies										
	-	Trainee shall explain his/her legal responsibility for protecting prisoners, to include:										
	A.	Use of only enough force that is reasonably necessary to effect the arrest										
	B.	Proper application of handcuffs/restraints to prevent injury										
	C.	Monitoring prisoner for any medical needs while in custody										
	D.	Properly securing prisoner with vehicle seat belts prior to transport to ensure safety										
	E.	Properly search prisoner for contraband/weapons to prevent self inflicted injury or unnecessary use of force										

12.3.02	Prisoner Provisions The trainee shall discuss the legal responsibilities for providing prisoners with shelter, food, and medical care.											
Reference(s):												
	Received Instruction		Competency Demonstrat	ed	How	Remedia	l Training		How			
ı	When completed, print full name	Date	When completed, print full name	Date	Demonstrated?	When completed, print	full name	Date	Remediated?			
FTO:					Field Perform				Field Perform			
					Role Play				Role Play			
Trainee:	1				Written Test				Written Test			
Hamee.					☐ Verbal Test				☐ Verbal Test			
Comments	(field will expand automatically)											

٠.											r						•			
1	м	~		п	•		m	ıa	m	٠.	•	۱v	ш	n	9	•		^	m	٠.
,	-	u	ı	ш	ı	ı	41	ıa		ш	ı	"	ш	ш	а	L		u	ш	١.

12.3.02	Doub A. Deference Agency D.	alisias/Duo	and was if applicable (600 share	actors may	ina una l			□ N/A			
12.3.02			cedures, if applicable (600 char	acters max	amum)			∐ N/A			
	MPD Policy - Use of Force	-	· ·								
			oner Transport (Booking App	oroval & N	/ledical Clearance)						
	MPD Policy - Medical Aid a			\ 4 1\							
	MPD Policy - Monterey Po	lice Depar	tment Jail (Attachment: Jail I	Vianual)							
12.3.02	Part B - Agency Training Det	ails (field w	ill expand automatically)								
	- Trainee shall demo	onstrate c	omprehension of the above	isted poli	cies						
			obligation to ensure his/her			r, food and medica	al care (explains un	derstanding of			
	these obligations)										
12.3.03	Prisoner's Right to Make Cal	lc									
12.5.05			soners' rights to telephone calls								
	The trained shall review and	Схрійії рії.		•			Case # (If applicable)	Incident #			
Reference(s	s):						Case # (IJ applicable)	incident #			
	Received Instruction		Competency Demonstrat	ed	How	Remedia	l Training	How			
	When completed, print full name	Date	When completed, print full name	Date	Demonstrated?	When completed, print		Remediated?			
FTO:					Field Perform			Field Perform			
					Role Play Written Test			Role Play Written Test			
Trainee:					☐ Verbal Test			☐ Verbal Test			
Comments	(field will expand automatically)						<u> </u>				
Additional	Information:										
Additional		olicies/Pro	cedures, if applicable (600 char	acters max	cimum)			N/A			
	Part A - Reference Agency Po					Telephone Calls)		□ N/A			
	Part A - Reference Agency Po	lice Depar	tment Jail (Attachment: Jail	Manual - (03.04.12 Prisoner			□ N/A			
	Part A - Reference Agency Po MPD Policy - Monterey Po MPD Policy - Temporary C	lice Depar ustody of	tment Jail (Attachment: Jail l Juveniles (Advisements, Tem	Manual - (porary Cu	03.04.12 Prisoner Istody Requiremen			□ N/A			
	Part A - Reference Agency Po MPD Policy - Monterey Po MPD Policy - Temporary C MPD Policy - Child and De	lice Depar ustody of pendent A	tment Jail (Attachment: Jail	Manual - (porary Cu ing Proce	03.04.12 Prisoner istody Requirements ss)			□ N/A			

12.3.03	Part B -	Agency Training Details (field will expand automatically)
	-	Trainee shall demonstrate comprehension of the above listed policies and policy attachment
	-	Trainee shall explain his/her prisoner's rights to telephone calls to include:
	A.	Adult prisoner telephone call rights, timeframe restrictions
	B.	Juvenile prisoner telephone call rights, timeframe restrictions
	C.	Child and dependent adult safety related telephone calls
	D.	Persons with disabilities related telephone calls

12.3.04	Property Receipts													
	The trainee shall explain the	requiremer	nts for issuing property receipts	s.										
Reference(s):						Case # (If a	pplicable)	Incident #					
	Received Instruction Competency Demonstrated How Remedial Training How													
	When completed, print full name	Date	When completed, print full name	Date	Demonstrated?	When completed, print	full name	Date	Remediated?					
FTO:					Field Perform				Field Perform					
					Role Play Written Test				Role Play Written Test					
Trainee:					☐ Verbal Test				☐ Verbal Test					
Comments	(field will expand automatically)													
Additional	Information:													
12.3.04	Part A - Reference Agency Po	olicies/Prod	cedures, if applicable (600 chai	racters max	rimum)				□ N/A					
	MPD Policy - Gun Violence MPD Policy - Property and		ng Orders (Court-Ordered Fi	rearms an	d Ammunition Su	rrenders)								
	, , , , , , ,													

12.3.04 Part B - Agency Training Details (field will expand automatically)

- Trainee shall demonstrate comprehension of the above listed policies
- Trainee shall explain requirements for issuing property receipts and give examples of when he/she would be required to do so

12.3.05	Local Policy/Legal Aspects of The trainee shall review and prisoners while in custody.		Rights and Privileges al policy and the legal aspects p	ertaining to	o the rights and priv	ileges of prisoners,	including the const	itutional rights of
Reference(s	;):						Case # (If applicable	Incident #
	Received Instruction		Competency Demonstrat	ed	How	Remedia	l Training	How
	When completed, print full name	Date	When completed, print full name	Date	Demonstrated?	When completed, print	full name Date	Remediated?
FTO:					Field Perform			Field Perform
					Role Play Written Test			Role Play Written Test
Trainee:					☐ Verbal Test			☐ Verbal Test
Additional	Information:							
12.3.05	Part A - Reference Agency Po	olicies/Proc	cedures, if applicable (600 char	acters max	imum)			□ N/A
	MPD Policy - Monterey Po MPD Policy - Prison Rape I	•	tment Jail (Attachment: Jail 1	Manual)				
12.3.05	Part B - Agency Training Det	ails (field w	ill expand automatically)					
		ain MPD po	omprehension of the above policy and the legal aspects po	•			ers, including the	constitutional

12.3.06	Willful Inhumanity or Oppres	sion towa	rd Prisoners						
	The trainee shall identify the p	provisions	pertaining to willful inhumanit	y or oppres	sion toward prisone	ers in the custody of	an officer.		
Reference(s	;):						Case # (If applicab	le)	Incident #
	Received Instruction		Competency Demonstrat	ed	How		al Training		How
FTO:	When completed, print full name	Date	When completed, print full name	Date	Demonstrated? Field Perform Role Play	When completed, prin	t full name Dat)	Remediated? Field Perform Role Play
Trainee:					☐ Written Test☐ Verbal Test				☐ Written Test☐ Verbal Test
Comments	(field will expand automatically)								
Additional	Information:								
12.3.06	Part A - Reference Agency Po	licies/Proc	cedures, if applicable (600 char	racters max	rimum)				□ N/A
	MPD Policy - Monterey Poli	ice Depar	tment Jail (Attachment: Jail	Manual)					
12.2.06	D . D . D	.1 (6: 1.1	., , , , , , , ,						
12.3.06	Part B - Agency Training Deta	ils (field wi	ill expand automatically)						
		in his/her	omprehension of the above obligation to treat every prinis/her prisoner			ect and identify th	e provisions pe	tair	ning to willful

12.4	TRANSPORTING PRISONERS											
12.4.01	Agency Policy											
	The trainee shall review and	explain the	agency's policy regarding the tr	ansportati	ion of prisoners. Thi	s explanation shall	minimally inclu	ude:				
	A. Prisoners restrained with shields, etc.)	h specialty o	devices (e.g., hobble, expectorar			where prisoner is to			•			
	• •	l nhysically	challenged, or pregnant prisone	ore		where prisoner has						
	C. Juveniles with/without a		chancinged, or pregnant prisone		· · · · · ·	ing of officer(s) and		ithin th	e vehicle			
	D. Females	radits		'	I. Close and const	ant observation of	prisoner(s)					
	E. Use of seat belts											
	Case # (If applicable) Incident #											
Reference(s	;):						Case # (IJ uppl	icubiej	meident #			
	Received Instruction		Competency Demonstrate	ed .	How	Remedia	al Training		How			
	When completed, print full name	Date	When completed, print full name	Date	Demonstrated?	When completed, print	full name	Date	Remediated?			
FTO:					Field Perform Role Play				Field Perform Role Play			
Trainee:					Written Test				Written Test			
	(C. 11 · 11 · 1 ·				☐ Verbal Test				☐ Verbal Test			
Comments	(field will expand automatically)											
Additional	Information:											
12.4.01	Part A - Reference Agency P	olicies/Proc	cedures, if applicable (600 chard	acters max	rimum)				□ N/A			
	MPD Policy - Handcuffing	and Restra	aints; MPD Policy - Seatbelts;	MPD Poli	cy - Booking Appr	oval / Prisoner Tra	insport					
			ts/Protocols/Procedures/MO		,		•	0)				
	MPD Policy - Temporary C											
	MPD Policy - Mental Illnes	s Commitr	ments; MPD Policy - Medical /	Aid and R	esponse							
12.4.01	Part B - Agency Training Det	ails (field w	ill expand automatically)									
	- Trainee shall dem	onstrate co	omprehension of the above li	isted polic	cies							
	- Trainee shall expla	ain MPD po	olicy regarding the transporta	ition of pi	risoners as it appli	es to the above lis	sted subjects					

12.4.02	Transport of Prisoner(s) in Given situations in which			natrol vehicle, the t	rainee shall safely n	lace the handcuffed	lif according to agend	cy policy)
	prisoners into the vehicle	•				luce the handeanes	(ii decorating to age	y poncy,
Reference(s	;):						Case # (If applicable)	Incident #
	Received Instructi	ion	Competency D	Demonstrated	How	Remedia	al Training	How
	Signature	Date	Signature	Date	Demonstrated?	Signature	Date	Remediated?
FTO:	I				Field Perform Role Play			Field Perform Role Play
					Written Test			Written Test
Trainee:					☐ Verbal Test			☐ Verbal Test
Comments:								
Additional	Information:							
12.4.02	Part A - Reference Agency	y Policies/P	rocedures, if applicable	(600 characters mo	aximum)			□ N/A
	MPD Policy - Handcuffir	ng and Res	traints					
	MPD Policy - Seatbelts	Ü						
	MPD Policy - Booking A	pproval / P	risoner Transport					
	MPD Policy - Operation	al Agreeme	ents/Protocols/Proced	dures/MOUs/Form	ns - Prisoner Trans	port Procedure (Pr	ocedure-3460)	
12.4.02	Part B - Agency Training [Details (field	I will expand automatica	ılly)				
	- Trainee shall de	monstrate	comprehension of the	e above listed no	licios			
			process for safely hand			and physically dem	onstrate it in the fig	eld

12.4.03	Prior to Booking a Prisoner								
	_	•	egal constraints, agency policy	and proced	dure, and custody fa	acility requirements	relative to m	edical	
Reference(s	5):						Case # (If app	olicable)	Incident #
	Received Instruction		Competency Demonstrat	ed	How	Remedia	l Training		How
	When completed, print full name	Date	When completed, print full name	Date	Demonstrated?	When completed, print	full name	Date	Remediated?
FTO:			I		Field Perform				Field Perform
ı			i		Role Play Written Test				Role Play Written Test
Trainee:			I		☐ Verbal Test				☐ Verbal Test
Comments	(field will expand automatically)								
Additional	Information:								
12.4.03	Part A - Reference Agency Po	olicies/Proc	cedures, if applicable (600 char	acters max	kimum)				☐ N/A
	MPD Policy - Booking Appr MPD Policy - Operational A		oner Transport ts/Protocols/Procedures/MC)Us/Form:	s - Prisoner Transp	oort Procedure (Pr	ocedure-340	60)	
12.4.03	Part B - Agency Training Deta	ails (field wi	ill expand automatically)						
	- Trainee shall demo	onstrate co	omprehension of the above	listed poli	cies				
	 Trainee shall expla 	in his/her	obligation to provide medic	al clearan	ce prior to bookin	g as it applies to M	1PD policy a	nd mor	al obligation

12.5	BOOKING PRISONERS							
12.5.01	 A. Miranda advisement B. Right to phone calls C. What notifications are r D. Secure/non-secure dete E. Strip search of juveniles 	equired ention of juv	y book a juvenile prisoner in co		F. Requirements	pertaining to confinult accused or convic	ement of a child u	nder 16 years of
Reference(s	<i>).</i>							
ı	Received Instruction		Competency Demonstrat	ed	How	Remedia	al Training	How
	When completed, print full name	Date	When completed, print full name	Date	Demonstrated?	When completed, print	t full name Date	Remediated?
FTO:					☐ Field Perform☐ Role Play			Field Perform Role Play
Trainee:					☐ Written Test☐ Verbal Test			☐ Written Test☐ Verbal Test
Comments	(field will expand automatically)							
Additional	Information:							
12.5.01	Part A - Reference Agency P	olicies/Prod	cedures, if applicable (600 cha	racters max	kimum)			□ N/A
	MPD Policy - Temporary C MPD Policy - Custody Sea MPD Policy - Monterey Po	rches (Strip		Manual 2	015)			
12.5.01	Part B - Agency Training Det	ails (field w	ill expand automatically)					
		ain how to	omprehension of the above properly book a juvenile pries			MPD policy, legal (codes, and minin	num jail standards

12.5.02	Jail Facility							
	The trainee shall acquire (pre agency utilizes most often.	eferably thro	ough a tour) an understanding	of the basic	c functions, layout, o	organization, and st	affing of the jail fac	ility his/her
Reference(s	;):						Case # (If applicable) Incident #
	Received Instruction		Competency Demonstrat	ed	How	Remedia	al Training	How
	When completed, print full name	Date	When completed, print full name	Date	Demonstrated?	When completed, print	t full name Date	Remediated?
FTO:					Field Perform Role Play	i		Field Perform Role Play
					Written Test			Written Test
Trainee:					☐ Verbal Test	i		☐ Verbal Test
	(field will expand automatically)							
Additional	Information:							
12.5.02	Part A - Reference Agency Po	olicies/Proc	edures, if applicable (600 char	acters max	imum)			□ N/A
	MPD Policy - Monterey Po	lice Depart	tment Jail (Attachment - Jail	Manual 20	015)			
12 5 02	Post P. Annual Tunining Dat	aila /fialal	ill accorded accident and the last					
12.5.02	Part B - Agency Training Deta	ails (field wi	II expana automatically)					
		onstrate ur	omprehension of the above inderstanding of the basic fullounty Jail	•	•	ı, and staffing of b	oth the Montere	y Police

12.5.03	= -	ecuring Weapons Prior to Entering Custody Facility he trainee will review and explain reasons and procedures for securing his/her weapon prior to entering any custody facility.										
Reference(s	<u> </u>						Case # (If applicable)	Incident #				
	Received Instruction		Competency Demonstrat	1	How		al Training	How				
FTO:	When completed, print full name	Date	When completed, print full name	Date	Demonstrated? Field Perform Role Play	When completed, print	t full name Date	Remediated? Field Perform Role Play				
Trainee:					☐ Written Test☐ Verbal Test			☐ Written Test☐ Verbal Test				
Comments	(field will expand automatically)											
Additional	Information:											
12.5.03	Part A - Reference Agency Poli	icies/Proce	edures, if applicable (600 char	acters max	rimum)			□ N/A				
	MPD Policy - Monterey Police	ce Depart	ment Jail (Attachment - Jail	Manual 2	015)							
12.5.03	Part B - Agency Training Detail	i ls (field wil	ll expand automatically)									
	- Trainee shall review	v and expl	mprehension of the above lain reasons and procedures e proper way to safely secu	s for securi	ing his/her weapo	•						

12.5.04	.04 Booking Documents/Procedures												
	The trainee shall demonstrate	e his/her ab	ility to complete the proper p	rocedure of	f booking an inmate	into a facility, inclu	iding:						
	A. Complete and accurate p probable cause declarationsB. Confirm arrestee is adult	on/stateme	nt to include charges and		 D. Inmate is medically screened and has medical clearance and app form E. Physical condition as to injuries and/or current medical problems (delirium tremens, heart problems, etc.) 								
	C. Valid court and/or warran	nt paperwo	rk										
Reference(s	·):						Case # (If a	pplicable)	Incident #				
	Received Instruction		Competency Demonstrat	ed	How	Remedia	al Training		How				
	When completed, print full name	Date	When completed, print full name	Date	Demonstrated?	When completed, prin	t full name	Date	Remediated?				
FTO:					Field Perform Role Play				Field Perform Role Play				
Trainee:					Written Test Verbal Test				Written Test Verbal Test				
Comments													
Additional	Information:												
Additional	Information: Part A - Reference Agency Po	licies/Proce	edures, if applicable (600 chai	racters max	ximum)				□ N/A				
		oval / Priso	oner Transport						□ N/A				
	Part A - Reference Agency Po	oval / Prisc ice Depart	oner Transport ment Jail (Attachment - Jail						□ N/A				

12.5.05	05 Booking Adult Prisoners											
	The trainee shall explain how	to properly l	book adult prisoners in confo	rmance wit	h agency policy, leg	al codes, and minin	num jail star	ndards, in	cluding:			
	A. Alcoholics			Е	E. Escape Risks							
	B. Narcotic/Drug Users			F	Non-conformist	:S						
	C. Mentally III			(6. Civil Bookings							
	D. Sex Offenders											
Reference(s):						Case # (If a	pplicable)	Incident #			
	Received Instruction		Competency Demonstrate	ed	How	Remedia	al Training		How			
	When completed, print full name	Date	When completed, print full name	Date	Demonstrated?	When completed, print	full name	Date	Remediated?			
FTO:					☐ Field Perform☐ Role Play				Field Perform Role Play			
Trainee:					☐ Written Test☐ Verbal Test				☐ Written Test☐ Verbal Test			
Comments	field will expand automatically)						ļ					
Additional	Information:											
12.5.05	Part A - Reference Agency Pol	icies/Proce	dures, if applicable (600 char	acters max	imum)				□ N/A			
	MPD Policy - Mental Illness	Commitme	ents									
	MPD Policy - Monterey Poli		-	Manual 20	015)							
	MPD Policy - Booking Appro	oval / Priso	ner Transport									
12.5.05	Part B - Agency Training Detail	ils (field will	expand automatically)									
	- Trainee shall demo	nstrate con	nprehension of the above I	isted polic	ries							
			roperly book adult prisone		rmance with MPI	o policy, legal code	es, and mir	nimum N	lonterey			
	Police Jail standards, including the above listed prisoner categories - Trainee shall explain his/her understanding of the need to address the prisoner's personal conditions as well as protect other MPD											
	•			o address	the prisoner's per	rsonal conditions	as well as p	orotect o	ther MPD			
	prisoners from exposure to	another pi	risoner's conditions									

12.5.06	Other Types of Prisoners The trainee shall identify other prisoners who may warrant special consideration, including:											
	The trainee shall identify oth	er prisoner:	s who may warrant special con	sideration,	including:							
	A. Injured or sick				E. Current or former peace officers, judges, etc.							
	B. Females (including pregr	nant female	s)		F. High-profile prisoners							
	C. Elderly				G. Any other priso	ner(s) who may nee	ed specialized	classific	ation/housing			
	D. Gang members or police	informants	5		needs							
Reference(s	s):						Case # (If app	olicable)	Incident #			
	Received Instruction		Competency Demonstrat	ed	How	Remedia	al Training		How			
	When completed, print full name Date When completed, print full name Date				Demonstrated?	When completed, prin	t full name	Date	Remediated?			
FTO:					Field Perform				Field Perform			
					Role Play Written Test				Role Play Written Test			
Trainee:					☐ Verbal Test				☐ Verbal Test			
Additional	Information:											
12.5.06	Part A - Reference Agency Po	olicies/Prod	edures, if applicable (600 char	acters max	kimum)				☐ N/A			
	MPD Policy - Monterey Po	lice Depar	tment Jail (Attachment - Jail	Manual 2	015)							
12.5.06	Part B - Agency Training Det	ails (field w	ill expand automatically)									
	 Trainee shall demonstrate comprehension of the above listed policy Trainee shall identify prisoner who may warrant special consideration, to minimally include the above listed categories Trainee shall explain how treatment would be different for each and how the booking/housing process might differ 											

12.5.07	Inmate Classification The trainee shall explain the concept of inmate classification, to include:											
	A. Sex		I	E. Assaultive behavior								
	B. Age		I	F. Medical disabilities								
	C. Criminal sophistication		(G. Gang affiliation								
	D. Seriousness of offense		I	H. Overt sexual be	havior							
Reference(s):					Case # (If applicable)	Incident #					
	Received Instruction	Competency Demonstrat	ed	How	Remedia	al Training	How					
	When completed, print full name Date	When completed, print full name	Date	Demonstrated?	When completed, prin	t full name Date	Remediated?					
FTO:				Field Perform Role Play			Field Perform Role Play					
Trainee:				☐ Written Test ☐ Verbal Test			Written Test Verbal Test					
	(field will expand automatically) Information:											
12.5.07	Part A - Reference Agency Policies/Pr						□ N/A					
	MPD Policy - Monterey Police Dep	artment Jail (Attachment - Jail	Manual 2	015)								
12.5.07	Part B - Agency Training Details (field	will expand automatically)										
	Trainee shall demonstrateTrainee shall explain the contract	comprehension of the above oncept of inmate classification hese classifications are impor	, to includ	e the above listed		the prisoner and ot	her jail					

12.5.08	08 Legalities of Prisoner/Inmate Searches											
	The trainee shall review and	explain the	legalities of prisoner/inmate se	earches, ind	cluding:							
	A. Search by same sex											
	B. Clothed search											
	C. Strip or skin search, inclu	iding docun	nentation									
Reference(s	;):						Case # (If ap	oplicable)	Incident #			
	Received Instruction		Competency Demonstrat	ed	How	Remedia	l Training		How			
	When completed, print full name	Date	When completed, print full name	Date	Demonstrated?	When completed, print	full name	Date	Remediated?			
FTO:					Field Perform Role Play				Field Perform Role Play			
Trainee:					Written Test Verbal Test				☐ Written Test☐ Verbal Test			
Comments	(field will expand automatically)			L			L					
Additional	Information:											
12.5.08	Part A - Reference Agency Po	olicies/Proc	edures, if applicable (600 char	acters max	imum)				□ N/A			
	MPD Policy - Custody Sear	ches										
12.5.08												
	- Trainee shall demonstrate comprehension of the above listed policy											
	 Trainee shall explain the proper protocol for the above listed searches of prisoners Trainee shall physically demonstrate (if practical and within policy) the above searches of prisoners 											
	- Trainee shall physi	cally defile	Distrate (ii practical and wit	min policy	the above search	ies of prisoriers						

12.5.09	Prisoner Release	Prisoner Release											
	The trainee will review and ex	plain meth	nods and procedures for releasi	ng a prison	ner.								
Reference(s	5):						Case # (If a	pplicable)	Incident #				
	Received Instruction		Competency Demonstrate	ed	How	Remedia	l Training		How				
	When completed, print full name	Date	When completed, print full name	Date	Demonstrated?	When completed, print	full name	Date	Remediated?				
FTO:					Field Perform Role Play				Field Perform Role Play				
Trainee:					Written Test Verbal Test				Written Test Verbal Test				
Comments	(field will expand automatically)						,						
Additional	Information												
Additional	Information:												
12.5.09	Part A - Reference Agency Po	icies/Proc	edures, if applicable (600 char	acters max	rimum)				☐ N/A				
	MPD Policy - Monterey Police Department Jail (Attachment - Jail Manual 2015) MPD Policy - Cite and Release Policy												
12.5.09	Part B - Agency Training Detail	ils (field wi	ll expand automatically)										
			omprehension of the above I for releasing prisoners in th			rey Police Departr	nent Jail						

12.5.10	.10 Response to Jail Emergencies											
	The trainee shall discuss his/	ner agency'	s response, if any, to a jail eme	ergency, inc	luding:							
	A. Fire				C. Civil disorder							
	B. Earthquake				D. Escape							
Reference(Reference(s):											
	Received Instruction		Competency Demonstrat	ted	How	Remedia	al Training		How			
	When completed, print full name	Date	When completed, print full name	Date	Demonstrated?	When completed, prin	t full name	Date	Remediated?			
FTO:					Field Perform Role Play				Field Perform Role Play			
Tuoimaa					Written Test				Written Test			
Trainee:					☐ Verbal Test				☐ Verbal Test			
Additional	I Information:											
12.5.10	Part A - Reference Agency Po	olicies/Proc	edures, if applicable (600 chai	racters max	kimum)				□ N/A			
	2.5.10 Part A - Reference Agency Policies/Procedures, if applicable (600 characters maximum) MPD Policy - Monterey Police Department Jail (Attachment - Jail Manual 2015)											
12.5.10	2.5.10 Part B - Agency Training Details (field will expand automatically)											
	- Trainee shall demo	onstrate co	omprehension of the above olicy and response procedur	•	•	clude the above lis	sted situati	ons				

12.6	PEOPLE WITH DISABILITIE	S										
12.6.01	Americans with Disabilities A	Act (<u>ADA</u>)										
	The trainee shall recognize th	at the ADA a	also covers people with develo	opmental a	nd mental impairme	ents and impacts lav	w enforcement as fo	llows:				
	practices or procedures,	on a case-by			protected durin	ng transport and wh						
	B. Prohibits the arrest of an disability that is not crim		or behavioral manifestations (e	of a [rs to make accommo ept where safety is	odations for persons compromised	with				
Reference(s	crence(s): Case # (If applicable) Incident #											
	Received Instruction		Competency Demonstrat	ed	How	Remedia	al Training	How				
	When completed, print full name	Date	When completed, print full name	Date	Demonstrated?	When completed, prin	t full name Date	Remediated?				
FTO:					☐ Field Perform☐ Role Play			Field Perform Role Play				
Trainee:					☐ Written Test☐ Verbal Test			☐ Written Test☐ Verbal Test				
Comments	(field will expand automatically)											
Additional	Information:											
12.6.01	Part A - Reference Agency Po	olicies/Proce	dures, if applicable (600 char	acters max	imum)			□ N/A				
	MPD Policy - Communicati MPD Policy - Mental Illness MPD Policy - Handcuffing a	s Commitme	ents									
12.6.01	.01 Part B - Agency Training Details (field will expand automatically)											
			mprehension of the above her enforcement actions a			ns with Disability	Act (ADA) and how	MPD policy				

12.6.02	D2 Behavior Due to Disabilities											
	_		e disabilities (including intellec s people with developmental c					_				
Reference(s	5):						Case # (If ap	plicable)	Incident #			
	Received Instruction		Competency Demonstrated		How	Remedia	l Training		How			
	When completed, print full name	Date	When completed, print full name	Date	Demonstrated?	When completed, print	full name	Date	Remediated?			
FTO:					Field Perform				Field Perform			
					Role Play Written Test				Role Play Written Test			
Trainee:					☐ Verbal Test				☐ Verbal Test			
Comments	(field will expand automatically)			•								
Additional	Information:											
12.6.02	Part A - Reference Agency Po	olicies/Pro	cedures, if applicable (600 chai	racters max	kimum)				□ N/A			
	MPD Policy - Communicat	ions with I	Persons with Disabilities									
	,											
12.6.02	Part B - Agency Training Det	ails (field w	ill expand automatically)									
	- Trainee shall demonstrate comprehension of the above listed policy											
	- Trainee shall demonstrate understanding that some people with disabilities may unintentionally present what appears to be resistant or											
			plain different appropriate r	•	•				30.000.00			

12.6.03	.03 Dealing with Cognitive Impairment											
	The trainee shall recognize a	nd demonst	rate effective communications	for persor	with cognitive imp	airments to minima	lly include:					
	A. Give one direction or as B. Allow the person to pro-	· ·	ion at a time ou have said and respond (10-1		E. Avoid questions behavior	s about time, compl	ex sequences, or rea	sons for				
	seconds, then repeat)	,	()		F. Use concrete te	erms and ideas; avoi	d jargon or figures o	f speech				
	C. Avoid questions that tel questions with yes/no a	•	the answer you expect (avoid									
	D. Repeat questions from a	a slightly diff	ferent perspective, if necessary	′								
Reference(s):						Case # (If applicable)	Incident #				
	Received Instruction		Competency Demonstrat	ed	How	Remedia	al Training	How				
	When completed, print full name	Date	When completed, print full name	Date	Demonstrated?	When completed, prin	t full name Date	Remediated?				
FTO:					Field Perform Role Play			Field Perform Role Play				
Trainee:					☐ Written Test☐ Verbal Test			Written Test Verbal Test				
Comments	(field will expand automatically)											
Additional	Information:											
12.6.03	Part A - Reference Agency P	olicies/Proc	edures, if applicable (600 chai	racters max	kimum)			□ N/A				
	MPD Policy - Communicat	ions with P	Persons with Disabilities									
12.6.03	Part B - Agency Training Det	ails (field wi	ill expand automatically)									
	 Trainee shall demonstrate comprehension of the above listed policy Trainee shall demonstrate ability to properly deal / communicate with persons with cognitive impairments. Shall give explanation to minimally include the above listed techniques 											

12.6.04	Non-compliance as a Warning Sign The trainee shall explain how non-compliance is a warning sign that indicates a person may need more time to mentally grasp and respond to what is being said or asked of them and that it may be due to fear, confusion, auditory hallucinations, etc., rather than defiance.											
Reference(s	·):						Case # (If applicable)	Incident #				
	Received Instruction When completed, print full name	Date	Competency Demonstrat When completed, print full name	ed Date	How Demonstrated?	Remedia When completed, print	Il Training	How Remediated?				
FTO: Trainee:	when completed, print full frame	Date	when completed, print full name	Date	Field Perform Role Play Written Test	when completed, print	Tull Harrie Date	Field Perform Role Play Written Test				
	(field will expand automatically)				☐ Verbal Test			☐ Verbal Test				
Additional	Information:	olicies/Proc	redures, if applicable (600 chai	cacters max	imum)			□ N/A				
12.0.04	MPD Policy - Communicati			acters max	muniy			□ 14/A				
12.6.04	Trainee shall demonstratepersons with disabilitiesTrainee shall demonstrate	onstrate co onstrate u	omprehension of the above inderstanding that mere non collity to recognize non-complished being said or asked of the	-complian	ce does not alway a warning sign tha	t indicates a perso	on may need more t	time to				

12.6.05	5 Standard Tactical Assessments and Safeguards											
			oublic safety, and the safety of			he top priority when	dealing wit	h impaire	d people, the			
	·		tandard tactical assessments a	nd safeguar	ds, including:							
	A. His/her own abilities to	ohysically c	ontrol the person		E. The T.A.C.T. Mo							
	B. Escape routes				Tone (Present a calm and firm demeanor/Maintain respect and							
	C. Use of cover				dignity)							
	D. Call for backup 2. Atmosphere (Reduce distractions/Respect persona 3. Communication (Establish contact/Develop rappor											
						down/Reassess)	tacty Develop	ртаррогс	,			
					•	,	Case # (If ap	pplicable)	Incident #			
Reference(s	:): 				1		.,	· · ·				
	Received Instruction		Competency Demonstrat	ed	How	Remedia	l Training		How			
	When completed, print full name	Date	When completed, print full name	Date	Demonstrated?	When completed, print	full name	Date	Remediated?			
FTO:					Field Perform Role Play				Field Perform Role Play			
Trainee:					Written Test				Written Test			
	(field will amound automotion lb.)				☐ Verbal Test				☐ Verbal Test			
Comments	(field will expand automatically)											
Additional	Information:											
12.6.05	Part A - Reference Agency P	olicies/Pro	cedures, if applicable (600 cha	racters max	kimum)				□ N/A			
	MPD Policy - Crisis Interve	ntion Incid	dents									
	,											
12.6.05	Part B - Agency Training Det	ails (field w	ill expand automatically)									
	- Trainee shall demonstrate comprehension of the above listed policy											
	· · · · · · · · · · · · · · · · · · ·								isis			
	 Trainee shall expla 	 Trainee shall explain his/her understanding of the importance to always maintain safety when dealing with a person in crisis Trainee shall explain and demonstrate standard tactical assessments and safeguards, including the above listed tactics 										

12.7	MENTAL ILLNESS CASES									
12.7.01	State Law and Agency Policy									
	The trainee shall review and explain state law and agency policy regarding mental illness cases.									
Reference(s	Reference(s): Case # (If applicable) Incident #									
	Received Instruction		Competency Demonstrat	Competency Demonstrated		Remedial Training		How		
	When completed, print full name	Date	When completed, print full name	Date	Demonstrated?	When completed, print	full name Date	Remediated?		
FTO:					Field Perform Role Play			Field Perform Role Play		
Trainee:					Written Test			Written Test		
					☐ Verbal Test			☐ Verbal Test		
Comments	Comments (field will expand automatically)									
Additional	Information:									
12.7.01	Part A - Reference Agency Policies/Procedures, if applicable (600 characters maximum)									
	MPD Policy - Mental Illness Commitments									
	MPD Policy - Crisis Interve									
	MPD Policy - Communicati		ersons with Disabilities							
	MPD Policy - Homeless Persons									
12.7.01	1 Part B - Agency Training Details (field will expand automatically)									
	- Trainee shall demonstrate comprehension of the above listed policies									
	- Trainee shall review and explain state law and MPD policy regarding mental illness cases									
	- Trainee shall demonstrate ability to deal/communicate with persons with mental illness in a fair, compassionate, safe and effective way									

12.7.02	Considerations When Handling or Dealing with Mentally III/Emotionally Disturbed Persons The trainee shall identify considerations to be made when handling and dealing with mentally ill or emotionally disturbed persons, to minimally include:									
	A. Ignoring verbal abuse				F. Keeping the disturbed person in sight constantly G. Continual alertness					
	_	B. Avoiding excitement								
	C. Avoiding unnecessary de	•			H. Seizing firearm	s for safekeeping				
	D. Requesting backup to m									
	E. Requesting an ambulance	ce prior to c	onfronting subject, if necessary	/						
Reference(s	·):						Case # (If applicable	e) Incident #		
	Received Instruction		Competency Demonstrated		How	Remedial Training		How		
	When completed, print full name	Date	When completed, print full name	Date	Demonstrated?	When completed, print	t full name Date	- " 12		
FTO:					Field Perform Role Play			Field Perform Role Play		
Trainee:					Written Test			Written Test		
	(field will expand automatically)				☐ Verbal Test			☐ Verbal Test		
Additional	Information:									
12.7.02	Part A - Reference Agency P	olicies/Pro	cedures, if applicable (600 char	racters max	imum)			□ N/A		
	MPD Policy - Mental Illnes	s Commitr	nents							
	MPD Policy - Crisis Interve									
	•		Persons with Disabilities; MP							
	MPD Policy - Property and	l Evidence	(Release of Firearms and We	eapons in	Mental Illness Ma	itters)				
12.7.02	Part B - Agency Training Det	ails (field w	ill expand automatically)							
			omprehension of the above	•						
		•	erations to be made when h	andling an	d dealing with me	entally ill or emotion	onally disturbed	persons, to		
	minimally include the abo		cenarios ompetent ability to control h	nis/her em	otion and enviror	nment during enco	unters with mer	stally ill or		
	emotionally disturbed per				Calon and Chillon	ment daring cite	MILES WILLIAME	cany iii oi		
	cinocionany distalbed per	33113 10 011	said saidty of all life of the							

12.7.03	Mental Health Facility or Regional Center The trainee shall identify the appropriate mental health facility or regional center within the agency's jurisdiction to be used for evaluation, treatment,									
l	counseling, or referral.									
Reference(s): Case # (If applicable) Incident #										
	Received Instruction		Competency Demonstrated		How	Remedial Training		How		
	When completed, print full name	Date	When completed, print full name	Date	Demonstrated?	When completed, print	t full name Date	Remediated?		
FTO:					Field Perform			Field Perform		
					Role Play Written Test			Role Play Written Test		
Trainee:					☐ Verbal Test			☐ Verbal Test		
	(field will expand automatically)									
Additional	Information:									
12.7.03	Part A - Reference Agency Policies/Procedures, if applicable (600 characters maximum)									
	MPD Policy - Mental Illness Commitments									
12.7.03	7.03 Part B - Agency Training Details (field will expand automatically)									
	 Trainee shall demonstrate comprehension of the above listed policy Trainee shall explain the process for Mental Health Commitments and his/her knowledge of the mental health facility utilized by the MPD 									

12.7.04	72-Hour Hold The trainee shall identify and This includes: A. Danger to himself/hersel B. Danger to others		e criteria as set forth in the Wel		stitutions Code whi		/ be commi	tted for a	72-hour hold.
Reference(s							Case # (If ap	oplicable)	Incident #
nejerence(s	Received Instruction When completed, print full name	Date	Competency Demonstrate When completed, print full name	ed Date	How Demonstrated?	Remedia When completed, print	l Training	Date	How Remediated?
FTO: Trainee:	when completed, print rull name	Date	when completed, print rull name	Date	Field Perform Role Play Written Test	when completed, print	Tuli name	Date	Field Perform Role Play Written Test
	Comments (field will expand automatically)								
	Information:	lisias/Duas	aduras if applicable (COO eb au		·ina				□ N/A
12.7.04	Part A - Reference Agency Policies/Procedures, if applicable (600 characters maximum) MPD Policy - Mental Illness Commitments								
12.7.04	Part B - Agency Training Deta	ils (field wi	II expand automatically)						
	 Trainee shall demonstrate complete comprehension of the above listed policy Trainee shall demonstrate understanding of Welfare & Institutions Code section 5150 and the minimum criteria which must be met to place an individual on a 72-hour hold 								

FIELD TRAININ	G PROGRAM GUIDE - VOLUME 2						PARTS. POST	FIELD TRAINING WIODEL
12.7.05	Required Procedures for <u>WIC 5150</u> The trainee shall explain procedures required of officers for safeguarding the rights of a person detained under the authority of Welfare & Institutions Code 5150, including:							
	 A. The circumstance under which the person's condition was called to their attention and the observation constituting probable cause for detention must be recorded on the Application for 72-Hour Detention for Evaluation and Treatment B. Advisement of Miranda rights, as appropriate, when criminal action is involved C. Reasonable precaution must be made to safeguard personal property in the possession of, or on the premises occupied by, the person D. The person must be informed of the officer's name and agency and the reason the person is being detained E. If taken into custody at a residence, inform the person of personal items that may be brought along (with approval), right to a telephone call, and right to leave a note to friends or family 						of personal	
Reference(s):						Case # (If applicable)	Incident #
			Remedia When completed, print	al Training full name Date	How Remediated?			
FTO: Trainee:					Field Perform Role Play Written Test			Field Perform Role Play Written Test
	(field will expand automatically)				☐ Verbal Test			☐ Verbal Test
Additional	Information:							
12.7.05	Part A - Reference Agency Po MPD Policy - Mental Illness	-	c edures, if applicable (600 char ments	racters max	rimum)			□ N/A

12.7.05 Part B - Agency Training Details (field will expand automatically)

- Trainee shall demonstrate comprehension of the above listed policy
- Trainee shall explain procedures required of officers for safeguarding the rights of a person detained under the authority of Welfare & Institutions Code 5150, including the above listed procedures

FIELD TRAINING PROGRAM GUIDE - VOLUME 2

PART 5. POST FIELD TRAINING MODEL

12.7.06 Alternative Methods

12.7.06	6 Alternative Methods								
	The trainee shall discuss appropriate alternative methods for handling the situation if involuntary detention for evaluation and treatment is NOT appropriate, including:								
	A. Urgent medical attention			[D. Referral to loca	l developmental dis	abilities agency		
	B. Arrest			E	E. No police action	n required			
	C. Referral for mental health	services							
Reference(s):						Case # (If applicable	Incident #	
	Received Instruction		Competency Demonstrat	ed	How	Remedia	al Training	How	
	When completed, print full name	Date	When completed, print full name	Date	Demonstrated?	When completed, print	full name Date	Remediated?	
FTO:					Field Perform Role Play			Field Perform Role Play	
Trainee:					Written Test			Written Test	
	(field will expand automatically)				☐ Verbal Test			☐ Verbal Test	
Additional	Information:								
12.7.06	Part A - Reference Agency Poli	cies/Proce	edures, if applicable (600 char	acters max	imum)			□ N/A	
	MPD Policy - Mental Illness	Commitm	ents						
	MPD Policy - Medical Aid an								
	MPD Policy - Crisis Intervent		ents						
	MPD Policy - Homeless Person	ons							
12.7.06	Part B - Agency Training Detail	s (field will	l expand automatically)						
			mprehension of the above						
			e methods for dealing with	persons w	ith mental illness	when they do not	meet criteria for	a 72-hour hold	
	or do not volunteer for a ho - Trainee shall discuss		ate solutions to minimally i	nclude the	ose listed above				

12.7.07	Required Documentation an	d/or Repor	rts							
	The trainee shall explain the	required do	ocumentation and/or reports fo	r detainin	g and placing menta	lly ill persons. This o	liscussion shall minin	nally include:		
	A. Application for 72-Hour I MH 302)	Detention f	or Evaluation and Treatment (<u>F</u>	<u>orm</u>	•	•	nental health facility are required by agence	•		
	B. Verbal admonishment and supplementary written documentation as procedure, or Memorandum of Understanding specified in WIC 5150									
Reference(s	;):						Case # (If applicable)	Incident #		
	Received Instruction		Competency Demonstrat	ed	How	Remedia	al Training	How		
	When completed, print full name	Date	When completed, print full name	Date	Demonstrated?	When completed, print	full name Date	Remediated?		
FTO:					Field Perform Role Play			Field Perform Role Play		
Trainee:					☐ Written Test☐ Verbal Test			☐ Written Test ☐ Verbal Test		
Additional	Information:									
12.7.07	Part A - Reference Agency Po	olicies/Proc	cedures, if applicable (600 char	acters max	kimum)			□ N/A		
	MPD Policy - Mental Illnes	s Commitr	nents							
	,									
12.7.07	Part B - Agency Training Deta	ails (field w	ill expand automatically)							
	 Part B - Agency Training Details (field will expand automatically) Trainee shall demonstrate comprehension of the above listed policy Trainee shall demonstrate competency through accurate completion of required documentation during a (WIC 5150) mental illness commitment case 									

40 - 00										
12.7.08	Demonstrating Knowledge of Proper Procedure Given a scenario or an actual incident involving a mentally ill or emotionally disturbed person, the trainee shall take all necessary precautions in dealing with the person, safely take the person into custody (if necessary), assure safe transportation of the person, and properly complete all necessary forms and reports.									
Reference(s):						Case # (If ap	oplicable)	Incident #	
	Received Instruction		Competency Demonstrated		How	Remedia	al Training		How	
	When completed, print full name	Date	When completed, print full name	Date	Demonstrated?	When completed, prin	t full name	Date	Remediated?	
FTO:					☐ Field Perform ☐ Role Play				Field Perform Role Play	
Trainee:					☐ Written Test☐ Verbal Test				☐ Written Test☐ Verbal Test	
	(field will expand automatically) Information:									
12.7.08	Part A - Reference Agency Po	olicies/Prod	cedures, if applicable (600 char	racters max	ximum)				□ N/A	
	MPD Policy - Mental Illness Commitments MPD Policy - Crisis Intervention Incidents MPD Policy - Communications with Persons with Disabilities MPD Policy - Homeless Persons									
12.7.08	 Part B - Agency Training Details (field will expand automatically) Trainee shall demonstrate comprehension of the above listed policies Trainee shall demonstrate competency by properly and safely completing an investigation involving a mentally ill or emotionally disturbed person. This investigation shall include taking all necessary precautions in dealing with the person, to include safely taking the person into custody (if necessary), assuring safe transportation of the person, and properly completing all necessary forms and reports. 									

12.7.09	Address Issues Related to Stig	gma								
	Given a series of scenarios or in conjunction with an actual incident involving a mentally ill or emotionally disturbed person, the trainee shall identify indicators of mental illness, intellectual disability, substance use disorders, neurological disorders, traumatic brain injury, post-traumatic stress disorder, and dementia. The training shall also address: Issues related to stigma Autism spectrum disorder Genetic disorders, including, but not limited to, Down syndrome Conflict resolution and deescalation techniques for potentially dangerous situations Alternatives to the use of force when interacting with potentially dangerous persons with mental illness or intellectual disabilities The perspective of individuals or families who have experiences with persons with mental illness, intellectual disability, and substance use disorders Involuntary holds Community and state resources available to serve persons with mental illness or intellectual disability, and how these resources can be best utilized by law enforcement									
Reference(s):						Case # (If a	oplicable)	Incident #	
	Received Instruction		Competency Demonstrated		How	Remedia	l Training		How	
	When completed, print full name	Date	When completed, print full name	Date	Demonstrated?	When completed, print	full name	Date	Remediated?	
FTO:					Field Perform				Field Perform	
Trainee:					Role Play Written Test Verbal Test				Role Play Written Test Verbal Test	
Comments	(field will expand automatically)									
10 - 00		/5								
12.7.09	Part A - Reference Agency Po	licies/Pro	Part A - Reference Agency Policies/Procedures, if applicable (600 characters maximum)							
	MPD Policy - Mental Illness Commitments									
	•									
	MPD Policy - Mental Illness MPD Policy - Crisis Interven MPD Policy - Communication	ntion Incid	dents							

MPD Policy - Homeless Persons

12.7.09 Part B - Agency Training Details (field will expand automatically)

- Trainee shall demonstrate comprehension of the above listed policies
- Trainee shall, either through scenario or actual incident, identify indicators of mental illness, intellectual disability, substance use disorders, neurological disorders, traumatic brain injury, post-traumatic stress disorder, and dementia. The trainee shall also address the above listed issues

See next page for Attestation

ATTESTATION FOR SECTION 12

TO ENTER YOUR ELECTRONIC SIGNATURE:

- Click on the 'X' in the signature line to activate the signature field > Right click and select "Sign" from the menu.
- Click on "Select Image" > Locate your signature file > Click "Open" to place your signature (date appears automatically).
- Enter your full name next to your signature.

YOUR ELECTRONIC SIGNATURES VERIFY that the Field Training Officer (FTO) and Trainee attest to the following:

- 1. The FTO(s) provided all instruction, training, and related feedback/comments to the Trainee in accordance with the agency's training requirements for this portion of the Field Training Program.
- 2. The Trainee demonstrated all competencies required for this portion of the Field Training Program.
- 3. If remedial training was performed, the results were reviewed by the appropriate FTO(s) and accepted by the Trainee.
- 4. The final evaluation of the Trainee's performance for this portion of the Field Training Program were approved by the FTO(s) and accepted by the Trainee.

Primary Field Training Officer:	X	Print Full Name:
Trainee:	X	Print Full Name:

IMPORTANT: After signing the Attestation, the file will be "locked" and **CANNOT BE MODIFIED**. If you need to make changes, both signatures must be removed and re-entered after the final revisions have been made.

To remove the electronic signature: Right click on the signature line > Select "Remove" from the menu.

See the following pages for Instructions to Administrators and FTOs

How to Complete Part 5 (Sections 1–18)

INSTRUCTIONS TO ADMINISTRATORS

VOLUME 2 OF THE FIELD TRAINING GUIDE CONSISTS OF 18 SECTIONS WHICH MAKE UP PART 5. Each section is provided as a separate file on the POST website (https://www.post.ca.gov/field-training--police-training.aspx). Prior to submitting your FTP Guide to POST for review, you must complete all 18 sections and include them as part of your Guide.

- 1. **Set up:** Keep an unchanged copy of each section file as a master for reference. Make a copy of the file to use for your agency-specific entries.
- 2. Front cover (optional): To keep a hard copy of Volume 2 for internal use, you can add your agency name and date to the front cover.
- 3. For each section (1–18):
 - a. Open the applicable file and add your agency name and date to the header on page 1. (DO NOT change any other headers or footers or alter any other sections of the file.)
 - b. Below each table:
 - Part A: Enter applicable references from your agency's Policies & Procedure Manual.
 - Part B: Enter your agency's training details.
- 4. **After completing ALL sections (1–18),** you MUST submit the following materials via flash drive, CD, or DVD to POST for review and approval (do not send printed copies):
 - 1) Your completed FTP Guide
 - FTP Approval Checklist (<u>POST Form 2-230</u>)
 NOTE: Guides submitted without this form <u>will NOT be reviewed</u>.
 - 3) Your Department's Policy & Procedure Manual
- 5. MAIL YOUR ELECTRONIC MEDIA TO:

Commission on POST 860 Stillwater Road, Suite 100 West Sacramento, CA 95605 Attn: Basic Training Bureau (BTB)

6. You will receive status notification within 90 days from the date received.

See next page for Instructions to Field Training Officers

How to Complete Part 5 (Sections 1-18)

INSTRUCTIONS TO FIELD TRAINING OFFICERS (FTOs)

VOLUME 2 OF THE FIELD TRAINING GUIDE CONSISTS OF 18 SECTIONS WHICH MAKE UP PART 5. Each section has been customized by your agency administrator(s) to include references to policies and procedures and training details to meet your agency's Field Training Program requirements. Each file is provided as a separate file. For each section (1–18), complete all tables for each topic.

- 1. **Set up:** Keep an unchanged copy of each section file as a master for reference. Make a copy of the file to use for your training sessions.
- 2. Tracking your training sessions:
 - a. Upon completing each competency, enter the FTO and trainee names and dates, and how the competency was demonstrated, into the applicable tables.
 - b. Enter any note-worthy comments related to the trainee's performance.
- 3. If trainee requires remedial training:
 - c. Enter the FTO and trainee names and dates, and how the competency was remediated, to show that each competency was completed.
 - d. Enter any additional note-worthy comments related to the trainee's performance.
- 4. **Attestation:** After all competencies have been performed, including any remedial training, the primary FTO and Trainee MUST enter their electronic signatures on the Attestation page (see instructions) to verify that the Trainee has completed this portion of the Field Training Program.

End Section

SECTION 13 Patrol Procedures

13.1 – 13.28 COMPETENCY REQUIREMENTS

	Contents										
13.1 13.2 13.3 13.4 13.5 13.6 13.7 13.8 13.9 13.10 13.11	Police Patrol Techniques Observation Skills Preventing and Detecting Crime Additional Patrol Safety Pedestrian Stops Searching Persons Vehicle Stops Felony/High-Risk Vehicle Stops Searching Vehicles Searching Building Areas Handling Crimes in Progress	13.12 13.13 13.14 13.15 13.16 13.17 13.18 13.19 13.20 13.21 13.22	Domestic Violence Victims of Violent Crime Hate Crimes Gang Awareness Missing Persons Fires Hazardous Occurrences/Major Disasters Bombs/Explosive Devices Aircraft Crashes First Aid Sick, Injured, or Deceased Persons	Attestat Instruct	Lost, Found, and Recovered Property Crowd Control News Media Relations Hostage Situations and Barricaded Suspects Sniper Attack Animal Control Subtopics tion tions to Administrators						

Note to Administrators

In order for POST to review and approve your agency's *Field Training Guide*, you MUST submit the following electronic files:

- 1) The POST FTP Approval Checklist (Form 2-230)
- 2) Your department's Policy & Procedure Manual
- 3) Your completed Guide (Volumes 1 & 2), including ALL competency requirements covered in Part 5, Sections 1–18.

LIST OF SUBTOPICS

13.1	POLICE P	ATROL TECHNIQUES		13.5.04	Positions When Interviewing Suspicious Person(s)	
	13.1.01	Types of Police Patrol		13.5.05	Field Interview Form	
	13.1.02	Preventive Patrol Methods		13.5.06	Use of CLETS (California Law Enforcement Telecommunica	tions
	13.1.03	Foot Patrol and Bicycle Patrol			System)	
	13.1.04	Motorized Patrol		13.5.07	Approach and Disposition	
	13.1.05	Positive Daily Contacts	13.6	SEARCHII	NG PERSONS	
13.2	OBSERV <i>A</i>	ATION SKILLS		13.6.01	Degrees of Searches of Persons	
	13.2.01	Perception Skills		13.6.02	Principles of Searches of Persons	
		·		13.6.03	Weapons and Contraband Concealment	
13.3	PREVENT	TING AND DETECTING CRIME		13.6.04	Legal Pat-Down Search	
	13.3.01	Crime Prevention Techniques		13.6.05	Field Search	
	13.3.02	Becoming Familiar with the Community		13.6.06	Backup Officer Responsibilities	
	13.3.03	Preparing for a Patrol Shift		13.6.07	Serve as Backup Officer	
	13.3.04	Frequent Checks	42.7	VELUCIE	STORS	
	13.3.05	Night Patrol	13.7	VEHICLE		
	13.3.06	Determining If a Parked Vehicle Has Been Recently Operated		13.7.01	Types of Vehicle Stops	
	13.3.07	Conducting Surveillance		13.7.02	Vehicle Stop Locations	
	13.3.08	Locating Vehicle Identification Numbers		13.7.03	Vehicle Information Prior to Stop	
42.4	A D D I TI O	NAL DATECUL CAPETY		13.7.04	Proper Distance and Position of Patrol Vehicle	
13.4		NAL PATROL SAFETY		13.7.05	Gaining Driver's Attention	
	13.4.01	Plain Clothes Officers		13.7.06	Hazards of Vehicle Stops	
	13.4.02	Plain-Clothes and Off-Duty Arrests		13.7.07	Observing Vehicle Occupants	
	13.4.03	Hazards of Silhouetting		13.7.08	Directing Occupants During a Stop	
	13.4.04	Telltale Noises		13.7.09	Approaching Vehicles Other than Automobiles	
	13.4.05	Keeping Subject's Hands in View		13.7.10	Dealing with Violator Reactions	
	13.4.06	Initiating Foot Pursuits		13.7.11	Do Not Argue with Violator	
	13.4.07	Mutual Aid and Jurisdiction		13.7.12	Discretion during Traffic Stops	
13.5	POOVING	G PRISONERS S		13.7.13	Procedure Advantages	
13.3		_		13.7.14	Signature Is a Promise to Appear	
	13.5.01	Consensual Encounters and Reasonable Suspicion		13.7.15	Promoting a Positive Image	
	13.5.02	Lawful Pedestrian Stop				
	13.5.03	Tactical Variables				continues

5.13 Patrol Procedures Page **2** of **167**

13.8	FELONY/HIGH-RISK VEHICLE STOPS	13.14 HATE CRIMES					
	13.8.01 Important Considerations	13.14.01 Hate Crime Indicators					
	13.8.02 Vehicle Positioning	13.14.02 Consequences of Hate Crimes					
	13.8.03 Ordering Suspect(s) from the Vehicle	13.14.03 Enforcement Requirements					
	13.8.04 Use of Verbal Commands	13.14.04 Handling Hate Crimes					
	13.8.05 Waiting for Backup						
	13.8.06 Roles of Primary and Backup Officer(s)	13.15 GANG AWARENESS					
	13.8.07 Demonstrating a Felony/High-risk Stop	13.15.01 Characteristics and Recognizing Gangs					
42.0	CEADOUNIO VELHOLES	13.15.02 Types of Gangs					
13.9	SEARCHING VEHICLES	13.15.03 Reasons for Gang Membership					
	13.9.01 Safe and Effective Vehicle Search	13.15.04 Common Characteristics of Gangs					
	13.9.02 Demonstrating Vehicle Search	13.15.05 Methods Gangs Use to Distinguish Themselves					
13.10	SEARCHING BUILDINGS/AREAS	13.15.06 Gang Graffiti					
13.10		13.15.07 Criminal Activities by Gangs					
	13.10.01 Principles of a Safe and Effective Building Search13.10.02 Demonstrating Safe and Effective Building Searches	13.15.08 educing Gang Activity					
	13.10.02 Demonstrating Sale and Effective Building Searches	13.16 MISSING PERSONS					
13.11	HANDLING CRIMES IN PROGRESS	13.16.01 Requirements for Handling Missing Persons					
	13.11.01 Responding to Crimes in Progress	13.16.02 Search Procedures					
	13.11.02 Responding to Prowler Calls	13.16.03 Thorough Search of a Missing Child's Home and Nearby Area					
		13.16.04 Amber Alert					
13.12	DOMESTIC VIOLENCE	13.16.05 Handling a Missing Person Incident					
	13.12.01 Legal Issues and Officer Duties	13.10.03 Hallaning a Wissing Ferson melacit					
	13.12.02 Inherent Dangers	13.17 FIRES					
	13.12.03 Separating Parties	13.17.01 Types of Fires					
	13.12.04 Differences between Criminal Law and Civil Law	13.17.02 Initial Steps at a Building Fire					
	13.12.05 Mandatory Custody Arrest	13.17.03 Search for Victims					
	13.12.06 Enforcement of Protective Orders	13.17.04 Building Unsafe to Enter					
	13.12.07 Handling Domestic Violence Incident	13.17.05 Handling a Fire Incident					
12 12	VICTIMS OF VIOLENT CRIME						
13.13	13.13.01 Notification of Victim Assistance	13.18 HAZARDOUS OCCURRENCES/MAJOR DISASTERS					
		13.18.01 Responsibilities and Actions Required					
	13.13.02 Crimes Against the Elderly	13.18.02 Hazardous Materials Policy and Procedures					
	13.13.03 Crimes Against the Elderly	13.18.03 First Responders Responsibilities					
	13.13.04 Confiscating Weapons	13.18.04 Major Accident/Disaster Scene					
		13.18.05 Unusual Occurrences					
		13.18.06 Handling of Hazardous Occurrence/Major Disaster					

continues

5.13 Patrol Procedures Page **3** of **167**

13.19 BOMBS/EXPLOSIVE DEVICES	13.24.11 Riot Control Incidents
13.19.01 Agency Policy and Procedures	13.24.12 Agency Philosophy and Policies for RIOT CONTROL Situations
13.19.02 Tactical Considerations	13.24.13 Law Enforcement Conduct
13.19.03 Handling of Bomb Scene	13.24.14 Use of Force in Response to Incidents Involving Crowds
	13.24.15 Agency-Issued Riot Equipment
13.20 AIRCRAFT CRASHES	- 42 OF NEW AFRIA RELATIONS
13.20.01 Agency Policy	13.25 NEWS MEDIA RELATIONS
13.20.02 Tactical Considerations	13.25.01 Common Practices for Release of Information
12.24 FIRST AID	13.25.02 Press Credentials
13.21 FIRST AID	_ 13.25.03 Media Access to Areas Closed to the Public
13.21.01 Knowledge and Skills	13.25.04 Sensitive Information
13.21.02 Agency Policy	42.26 HOSTA OF SITUATIONS AND DARRICADED SUSPECTS
13.21.03 Proficiency Requirements	13.26 HOSTAGE SITUATIONS AND BARRICADED SUSPECTS
13.21.04 Potential Consequences of Improper Application	13.26.01 Tactical Considerations
13.21.05 Handling a First Aid Emergency	13.27 SNIPER ATTACK
13.21.06 Occupational Exposure to Blood and Airborne Pathogens	
13.22 FIRST AID	13.27.01 Initial Response to Attack
	13.27.02 Tactical Actions by Driver under Attack
13.22.01 Providing Aid and Transportation	13.27.03 Firebombed Vehicle
13.22.02 Death Investigations Handled by the Medical Examiner	13.28 ANIMAL CONTROL
13.22.03 Removing Human Body from Death Scene	13.28.01 Agency Policy and Procedures
13.23 LOST, FOUND, AND RECOVERED PROPERTY	13.28.02 Destroying of Vicious, Dangerous, or Injured Animal
13.23.01 Disposition of Property Other than Evidence	13.28.03 Handling an Animal Control Situation
13.23.01 Disposition of Froperty Other than Evidence	25:25:25:25:25:25:25:25:25:25:25:25:25:2
13.24 CROWD CONTROL	_
13.24.01 First Amendment Rights	
13.24.02 Agency Philosophy and Law Enforcement Objective	
13.24.03 Maintaining Objectivity	
13.24.04 Restoring Order	
13.24.05 Crowd Management Incidents	

5.13 Patrol Procedures Page 4 of 167

13.24.06 Agency Philosophy and Policies for CROWD MANAGEMENT

13.24.10 Clarity of Purpose, Objective, Mission, and Policy

13.24.08 Agency Philosophy and Policies for CROWD CONTROL Situations

Situations
13.24.07 Crowd Control Incidents

13.24.09 Crowd Dispersal

SECTION	13 PATROL PROCEDU	RES								
	CHECK (ONE ONLY	: PHASE 1 PHASE	E 2	PHASE 3 PI	HASE 4 PHA	SE 5			
Trainee				FTO						
13.1	POLICE PATROL TECHNIQ	UES								
13.1.01	Types of Police Patrol									
	The trainee shall explain the	principle ty	pes of police patrol (preventive	, directed	enforcement, etc.) a	and their respective	impacts on commun	ity relations.		
Reference(s	5):						Case # (If applicable)	Incident #		
	Received Instruction		Competency Demonstrate	ed	How	Remedia	al Training	How		
	When completed, print full name	Date	When completed, print full name	Date	Demonstrated?	When completed, print		Remediated?		
FTO:					Field Perform			Field Perform		
					Role Play Written Test			Role Play Written Test		
Trainee:					☐ Verbal Test			☐ Verbal Test		
Comments	Comments (field will expand automatically)									
Additional	Information:									
13.1.01	Part A - Reference Agency P	olicies/Proc	cedures, if applicable (600 char	acters max	kimum)			☐ N/A		
	MPD Policy - Patrol Functi	on								
	MPD Policy - Community F	Relations								
	MPD Policy - Traffic Functi	ion and Re	sponsibility							
13.1.01	Part B - Agency Training Det	ails (field w	ill expand automatically)							
	- Trainee shall dem	onstrate co	omprehension of the above I	isted poli	cies					
			ncipal types of police patrol t	•		active), directed e	nforcement, etc., a	nd their		
	respective impacts on cor	nmunity re	elations specific to the City o	f Montere	еу					

5.13 Patrol Procedures Page **5** of **167**

13.1.02	.02 Preventive Patrol Methods										
	The trainee shall review and explain basic preventive patrol methods utilized by an officer:										
	A. Frequent checks and cor	A. Frequent checks and contacts with business premises				D. Maintenance of visibility and personal contact					
	B. Frequent checks of suspi	ícious perso	ns	F	E. Daily individual	patrol and commun	nity action plan				
	C. Fluctuating patrol patter	ns									
Reference(s	- ;):						Case # (If applicable)	Incident #			
	Received Instruction		Competency Demonstrate	ed	How	Remedia	ıl Training	How			
	When completed, print full name	Date	When completed, print full name	Date	Demonstrated?	When completed, print	full name Date	Remediated?			
FTO:					Field Perform Role Play			Field Perform Role Play			
Trainee:					Written Test			Written Test			
					☐ Verbal Test			☐ Verbal Test			
	Comments (field will expand automatically)										
Additional	Information:										
13.1.02	Part A - Reference Agency Pe	olicies/Proc	edures, if applicable (600 char	acters max	rimum)			□ N/A			
	MPD Policy - Patrol Function	on									
	MPD Policy - Community F	Relations									
	MPD Policy - Traffic Functi	on and Res	sponsibility								
13.1.02	Part B - Agency Training Deta	ails (field wi	ll expand automatically)								
	- Trainee shall dem	onstrate co	omprehension of the above I	listed polic	cies						
	•	•	eventive patrol methods wh	nich would	l allow him/her to	best serve the Cit	y of Monterey (ke	eping focus on			
	MPD Vision and Values), ir	ncluding th	e above listed methods								

5.13 Patrol Procedures Page 6 of 167

13.1.03	3.1.03 Foot Patrol and Bicycle Patrol									
	The trainee shall discuss the advantage(s) of foot patrol and bicycle patrol, including:									
	A. Increased personal conta	act between	n police and citizens		C. Increased abilit	y to gather informat	ion			
	B. Increased observation at	oility								
							Case # (If a	nnlicahle)	Incident #	
Reference(s	;):							<i>ppca.z.c</i> ,		
	Received Instruction		Competency Demonstrat	Competency Demonstrated		Remedial Training		How		
	When completed, print full name	Date	When completed, print full name	Date	Demonstrated?	When completed, print	full name	Date	Remediated?	
FTO:					Field Perform Role Play				Field Perform Role Play	
Trainee:					Written Test				Written Test	
					☐ Verbal Test				☐ Verbal Test	
	Comments (field will expand automatically)									
Additional	Information:									
13.1.03	Part A - Reference Agency Po	olicies/Pro	cedures, if applicable (600 char	acters max	kimum)				□ N/A	
	MPD Policy - Community R MPD Policy - Bicycle Patrol									
13.1.03	 Part B - Agency Training Deta Trainee shall discuinclude the above listed ac 	iss the adv	vantage(s) of foot patrol and	bicycle pa	itrol, and how eac	h can help accomp	olish our pa	atrol miss	sion (minimally	

5.13 Patrol Procedures Page **7** of **167**

13.1.04											
	The trainee shall discuss the ac	lvantage(s) of motorized patrol, including	g:							
	A. Increased speed and mobi	lity		I	D. Increased trans	portation capability					
	B. Increased visibility			E	E. Decreased resp	onse time					
	C. Availability of additional ed	quipment		ı	Communication	ns					
Reference(s	s):						Case # (If applic	able)	Incident #		
	Received Instruction		Competency Demonstrat	ed	How	Remedia	lial Training		How		
	When completed, print full name	Date	When completed, print full name	Date	Demonstrated?	When completed, print	full name D	ate	Remediated?		
FTO:					☐ Field Perform☐ Role Play				Field Perform Role Play		
Trainee:					☐ Written Test☐ Verbal Test				Written Test Verbal Test		
Comments	(field will expand automatically)										
Additional	Information:										
13.1.04	Part A - Reference Agency Poli	icies/Proc	edures, if applicable (600 char	acters max	imum)				□ N/A		
	MPD Policy - Patrol Function	า									
13.1.04	.04 Part B - Agency Training Details (field will expand automatically)										
	 Trainee shall demonstrate comprehension of the above listed policy Trainee shall discuss the advantage(s) of motorized patrol, including the above list. Trainee shall also discuss the disadvantages of 										
	motorized patrol within the				-		iiscuss tile uis	uuva	itages of		

5.13 Patrol Procedures Page 8 of 167

13.1.05	Positive Daily Contacts The trainee shall explain the i	mportance	e of positive daily personal con	tact with ci	tizens.				
Reference(s	s):						Case # (If appl	licable)	Incident #
	Received Instruction		Competency Demonstrat	1	How Remedial Training				How
FTO: Trainee:	When completed, print full name	Date	When completed, print full name	Date	Demonstrated? Field Perform Role Play Written Test Verbal Test	When completed, prin	t full name	Date	Remediated? Field Perform Role Play Written Test Verbal Test
Comments	(field will expand automatically)								
	Information:								
13.1.05	MPD Policy - Patrol Function MPD Policy - Community R	on	cedures, if applicable (600 cha	racters max	kimumj				∐ N/A
13.1.05	Part B - Agency Training Deta	i <mark>ls</mark> (field w	vill expand automatically)						
		in the imp	omprehension of the above portance of positive daily pro	•		ıblic, to include: do	eveloping rela	ationsh	nips, trust, and

5.13 Patrol Procedures Page **9** of **167**

13.2	OBSERVATION SKILLS												
13.2.01	Perception Skills The trainee shall identify methods by which perception skills may be improved and demonstrate the ability to describe scene activity, persons, and vehicles with acceptable accuracy.												
Reference(s):						Case # (If a	ipplicable)	Incident #				
	Received Instruction	al Training		How									
	When completed, print full name	Date	When completed, print full name	Date	Demonstrated?	When completed, prin	t full name	Date	Remediated?				
FTO:					Field Perform Role Play				Field Perform Role Play				
Trainee:					☐ Written Test☐ Verbal Test				☐ Written Test ☐ Verbal Test				
Additional	I Information:												
13.2.01	Part A - Reference Agency Pe	olicies/Pro	cedures, if applicable (600 chai	racters ma	ximum)				□ N/A				
	MPD Policy - Community F	Relations											
13.2.01	Part B - Agency Training Det	ails (field w	vill expand automatically)										
	- Trainee shall demonstrate comprehension of the above listed policy - Trainee shall identify methods that can help him/her improve his/her perception skills - Trainee shall demonstrate ability to describe in detail scene activity, subject and vehicle descriptions with acceptable accuracy												

5.13 Patrol Procedures Page 10 of 167

13.3	PREVENTING AND DETECT	TING CRIM	IE								
13.3.01	Crime Prevention Technique	es .									
	The trainee shall explain and	demonstra	te techniques and procedures	that impro	ve a patrol officer's	capabilities in preve	nting and detectir	g crime.			
Reference(s	;):						Case # (If applicable	e) Incident #			
	Received Instruction		Competency Demonstrat	_	How Domonstrate d2		al Training	How Power distant?			
	When completed, print full name	Date	When completed, print full name	Date	Demonstrated? Field Perform	When completed, print	full name Date	Remediated? Field Perform			
FTO:					Role Play			Role Play			
Trainee:					☐ Written Test☐ Verbal Test			☐ Written Test☐ Verbal Test			
Comments	(field will expand automatically)	L					,				
Additional	Information:										
13.3.01	Part A - Reference Agency Po	olicies/Pro	cedures, if applicable (600 cha	racters max	ximum)			□ N/A			
	MPD Policy - Patrol Function	on									
13.3.01	Part B - Agency Training Deta	ails (field w	ill expand automatically)								
	- Trainee shall demo	onstrate c	omprehension of the above	listed poli	су						
	•	ain and de	monstrate techniques and p	rocedures	that improve his/	her capabilities in	preventing and	detecting crime,			
	to include:										
			d regular offenders within h								
		•	ooperation from citizens wit	-	•	and addressing su	snicious circums	tances hefore			
	c. Proactive approach to patrol, including consistent contacts with suspicious subjects and addressing suspicious circumstances before they develop into actual crimes										
			luding probation/parole/co	nsent sear	ches, warrant ched	cks, and enforcem	ent action				
			vestigation process (when p					o surveillance			
	system evidence and gains	s nublic tri	ist and cooperation								

5.13 Patrol Procedures Page 11 of 167

13.3.02	Becoming Familiar with the Co	ommunity							ļ		
	The trainee shall identify factor	ors to consi	ider in becoming familiar with t	the commu	inity, including:						
	A. General population informB. Appropriate geographic inC. Recent criminal activity			I	•	that may influence pitals, high-activity a					
Reference(s	;):						Case # (If appl	icable)	Incident #		
	Received Instruction		Competency Demonstrate	How	Remedia	l Training		How			
	When completed, print full name	Date	When completed, print full name	Date	Demonstrated?	When completed, print	full name	Date	Remediated?		
FTO:					Field Perform Role Play				Field Perform Role Play		
Trainee:					☐ Written Test ☐ Verbal Test				☐ Written Test ☐ Verbal Test		
Comments	(field will expand automatically)										
Additional	Information:										
13.3.02	Part A - Reference Agency Pol	licies/Proc	edures, if applicable (600 char	acters max	rimum)				□ N/A		
	MPD Policy - Community Re	elations									
13.3.02	3.3.02 Part B - Agency Training Details (field will expand automatically)										
		nstrate he	omprehension of the above I e/she is familiar with his/her ctors	•	•	factors to consider	in becoming	g more	familiar it, to		

5.13 Patrol Procedures Page 12 of 167

13.3.03	Preparing for a Patrol Shift								
13.3.03		domonstra	ite how to prepare for a patrol	shift inclu	dina:				
	The trainee shall explain and	demonstra	te now to prepare for a patror	Silit, iliciut	anig.		T = " (15		T
Reference(s	5):						Case # (If a	pplicable)	Incident #
	Received Instruction		Competency Demonstra	ted	How	Remedial Traini			How
	When completed, print full name	Date	When completed, print full name	Date	Demonstrated?	When completed, prin	t full name	Date	Remediated?
FTO:					Field Perform				Field Perform
					Role Play Written Test				Role Play Written Test
Trainee:					☐ Verbal Test				☐ Verbal Test
Comments	(field will expand automatically)			,	•				
Additional	Information:								
13.3.03	Part A - Reference Agency Po	olicies/Pro	cedures, if applicable (600 cha	racters max	kimum)				□ N/A
	MPD Policy - Fitness for Du	ıtv; MPD I	Policy - Personal Appearance	e Standard	S				
	MPD Policy - Uniform Regu	•	, , , , , , , , , , , , , , , , , , , ,						
	MPD Policy - Body Armor								
	MPD Policy - Department (Owned an	d Personal Property; MPD P	olicy - Veh	icle Maintenance				
13.3.03	Part B - Agency Training Deta	ails (field w	rill expand automatically)						
	- Trainee shall demo	nstrate c	omprehension of the above	listed noli	res				
			ne ability to prepare him/he	•		elates to appearan	ice. uniforr	ns and e	guipment
			ne ability to, and explain the		•	• • •	•		• •
	a patrol shift	,	5, 55, 55, 55, 55, 55, 56, 56, 56, 56, 5		, hh0	,	,,	,	, , , , , , , , , , , , , , , , , , , ,
	•	in their u	nderstanding of how a healt	hy lifestyle	contributes to a	safer and more pr	oductive w	ork envi	ronment and
	vice versa		9	,		·			

5.13 Patrol Procedures Page 13 of 167

13.3.04	Frequent Checks The trainee shall identify those locations and/or situations that exist in a "patrol area" that warrant frequent checks.												
Reference(s	<u> </u>		s and or steaders that exist in		Tea that warrant h	equent enecks.	Case # (If a	pplicable)	Incident #				
	Received Instruction		Competency Demonstrat	I	How		l Training		How				
	When completed, print full name	Date	When completed, print full name	Date	Demonstrated?	When completed, print	full name	Date	Remediated?				
FTO:					Field Perform Role Play				Field Perform Role Play				
					Written Test				Written Test				
Trainee:					☐ Verbal Test				☐ Verbal Test				
Comments	(field will expand automatically)												
Additional	Information:												
13.3.04	Part A - Reference Agency Po	olicies/Pro	cedures, if applicable (600 cha	racters max	kimum)				□ N/A				
		is											
	MPD Policy - Crime Analys	is											
		is											
		is											
		is											
		is											
13.3.04			vill expand automatically)										
13.3.04	MPD Policy - Crime Analys Part B - Agency Training Deta	ails (field w		listed noli	CV.								
13.3.04	MPD Policy - Crime Analys Part B - Agency Training Deta - Trainee shall demo	ails (field w	omprehension of the above	•	•	situations that exi	st in a "na:	trol area	' that warrant				
13.3.04	MPD Policy - Crime Analys Part B - Agency Training Deta - Trainee shall demo	ails (field w		•	•	situations that exi	st in a "pa	trol area'	' that warrant				

5.13 Patrol Procedures Page 14 of 167

13.3.05	Night Patrol											
	The trainee shall explain and	demonstra	ate what an officer on nighttime	e patrol sh	ould be looking for, i	ncluding:						
	A. Broken glass				E. Persons on foot	:						
	B. Open doors and window	VS			F. Differences in normal lighting (on or off)							
	C. Pry marks				G. Unusual sounds	5						
	D. Suspicious vehicles				H. Access to roofto	op or upper floors						
Reference(s	5):						Case # (If applicable)	Incident #				
	Received Instruction		Competency Demonstrat	ted	How	Remedia	al Training	How				
	When completed, print full name	Date	When completed, print full name	Date	Demonstrated?	When completed, prin	t full name Date	Remediated?				
FTO:					Field Perform Role Play			Field Perform Role Play				
Trainee:					Written Test			Written Test				
	(field will expand automatically)				☐ Verbal Test			☐ Verbal Test				
Additional	Information:											
13.3.05	Part A - Reference Agency P	olicies/Pro	cedures, if applicable (600 chai	racters ma	ximum)			□ N/A				
	MPD Policy - Patrol Functi	on										
	,											
13.3.05	Part B - Agency Training Det	ails (field w	vill expand automatically)									
	 Trainee shall demonstrate comprehension of the above listed policy Trainee shall explain differences between daytime and nighttime patrol observations/techniques Trainee shall explain and demonstrate what an officer on nighttime patrol should be looking for (taking into account businesses are closed/vacant and residents are generally sleeping), minimally including the above list 											

5.13 Patrol Procedures Page 15 of 167

13.3.06	Determining If a Parked Veh	icle Has Be	en Recently Operated						
	The trainee shall identify way	s to deteri	mine if a parked vehicle has be	en recently	operated.				
			<u> </u>		<u> </u>		Case # (If ap	nlicable)	Incident #
Reference(s	5):						Case # (IJ up)	piicubiej	mcident #
	Received Instruction		Competency Demonstra	ted	How		al Training		How
	When completed, print full name	Date	When completed, print full name	Date	Demonstrated?	When completed, prin	t full name	Date	Remediated?
FTO:					Field Perform				Field Perform
					Role Play Written Test				Role Play Written Test
Trainee:					☐ Written Test☐ Verbal Test				Verbal Test
Commonts	(field will expand automatically)								
Comments	(field will expand datomatically)								
Additional	Information:								
13.3.06	Part A - Reference Agency Po	olicies/Pro	cedures, if applicable (600 cha	racters max	kimum)				⊠ N/A
13.3.06	Part B - Agency Training Deta	ails (field w	vill expand automatically)						
	<i>v</i> , <i>v</i>	U	, , , , , , , , , , , , , , , , , , , ,					_	
									een

5.13 Patrol Procedures Page 16 of 167

13.3.07	7 Conducting Surveillance The trainee shall describe and/or demonstrate how to conduct surveillance, including:												
	The trainee shall describe an	d/or demor	nstrate how to conduct surveill	-									
	A. Invisible deployment				C. Use of surveilla	nce/vision devices							
	B. Radio security												
Reference(Reference(s): Case # (If applicable) Incident #												
	Received Instruction	Remedi	al Training		How								
	When completed, print full name	Date	When completed, print full name	Date	How Demonstrated?	When completed, prin	t full name	Date	Remediated?				
FTO:					Field Perform Role Play				Field Perform Role Play				
Trainee:					Written Test				Written Test				
	(field will expand automatically)				☐ Verbal Test				☐ Verbal Test				
Additional	Information:												
13.3.07	Part A - Reference Agency Po	olicies/Pro	cedures, if applicable (600 chai	racters ma	ximum)				⊠ N/A				
13.3.07	13.3.07 Part B - Agency Training Details (field will expand automatically)												
	 Trainee shall demonstrate how to conduct surveillance, including the above listed techniques Trainee shall explain the different techniques such as: plain clothes surveillance, unmarked vehicles, position of concealment, refraining from transmitting sensitive information over radio (could be intercepted), use of binoculars, video/audio recording devices, etc. 												

5.13 Patrol Procedures Page 17 of 167

42.2.00								
13.3.08	Locating Vehicle Identification							
		cate the ve	ehicle identification number (VI	N) of vario	us vehicles (i.e. auto	os, trucks, trailers, m	notorcycles, recreation	on vehicles, and
	motor homes.							
Reference(s							Case # (If applicable)	Incident #
nejerence(s	7.							
	Received Instruction		Competency Demonstrat	.ed	How	Remedia	al Training	How
	When completed, print full name	Date	When completed, print full name	Date	Demonstrated?	When completed, print	t full name Date	Remediated?
FTO:					Field Perform			Field Perform
					Role Play			Role Play
Trainee:					☐ Written Test☐ Verbal Test			☐ Written Test☐ Verbal Test
Comments	(field will expand automatically)							
Additional	Information:							
13.3.08	Part A - Reference Agency Po	licies/Pro	cedures, if applicable (600 char	racters max	kimum)			⊠ N/A
	,		,,,,,,,,,,,,,,,,,,,,,,,,,,,,,,,,,,,,,,,		,			<u> </u>
13.3.08	Part B - Agency Training Deta	ils (field w	ill expand automatically)					
	- Trainee shall demonstrate	he/she i	s familiar with the general lo	cations of	f vehicle identifica	tion numbers (VIN	l) on various vehicl	es. This should
	minimally include:							
	a. Autos: driver side d	lash, driv	er door jamb					
	b. Commercial Trucks	: driver si	ide dash, driver door jamb					
	c. Motorcycles: right s		· · · · · · · · · · · · · · · · · · ·					
			ash, driver door jamb (or ent	ry door if	no driver door exi	sts)		

5.13 Patrol Procedures Page 18 of 167

13.4	ADDITIONAL PATROL SAFETY											
13.4.01	Plain Clothes Officers											
	The trainee shall explain and	or demons	strate how to react when encou	untering pla	ain-clothes officers i	n the field, including	;					
	A. Not displaying any recog acknowledges his/her pr		ne plain-clothes officer until he/	'she		of his/her self-acknow cical to any other citiz	_	on to him/her				
Reference(s	;):						Case # (If applicable)	Incident #				
	Received Instruction	l Training	How									
	When completed, print full name	Date	When completed, print full name	Date	How Demonstrated?	When completed, print f	full name Date	Remediated?				
FTO:					Field Perform Role Play			Field Perform Role Play				
Trainee:					☐ Written Test ☐ Verbal Test			Written Test Verbal Test				
Comments	(field will expand automatically)											
Additional	Information:											
13.4.01	Part A - Reference Agency Pe	olicies/Pro	cedures, if applicable (600 char	acters max	kimum)			□ N/A				
	MPD Policy - Off-Duty Law	/ Enforcem	nent Actions (Other Consider	ations)								
13.4.01	Part B - Agency Training Deta	ails (field w	vill expand automatically)									
20110		-	omprehension of the above	listed noli	CV							
			e/she is to react when encou	•	•	s in the field						
	•		nderstanding of why he/she				clothes officer in the	he field unless				
	acknowledged by the office		•									
	a. Jeopardizing missi	-	•									
	b. Jeopardizing plain	-clothes of	fficer's safety									

5.13 Patrol Procedures Page 19 of 167

13.4.02	Plain-Clothes and Off-Duty Arrests The trainee shall explain and/or demonstrate how to respond to uniformed officers if the trainee makes a plain-clothes or off-duty arrest.									
Reference(s	· · ·						Case # (If ap		Incident #	
	Received Instruction	Received Instruction Competency Demonstr		ed	How	Remedia	Remedial Training		How	
	When completed, print full name	Date	When completed, print full name	Date	Demonstrated?	When completed, print	t full name	Date	Remediated?	
FTO:					Field Perform Role Play				Field Perform Role Play	
Trainee:					Written Test Verbal Test				Written Test Verbal Test	
Comments	Comments (field will expand automatically)									
Additional	Information:									
13.4.02	Part A - Reference Agency Po	olicies/Pro	cedures, if applicable (600 char	racters max	imum)				□ N/A	
	MPD Policy - Off-Duty Law	Enforcen	nent Actions							
13.4.02	Part B - Agency Training Deta	ails (field w	vill expand automatically)							
			omprehension of the above	listed noli	CV.					
			tervention Procedure" section	•	•	reads, "If involven	nent is reas	sonably i	necessary the	
	•		e someone else call 9-1-1 to			•			•	
	•		be provided a description of		•	•			•	
			Monterey Police Department understanding that no wear		•				· ·	
			/her weapon is drawn, he/sh	•					•	
		•	ged and display official ident						5, 5, 5, 5, 5	

5.13 Patrol Procedures Page **20** of **167**

13.4.03	Hazards of Silhouetting The trainee shall explain and/or demonstrate ways to avoid the hazards of "silhouetting."										
Reference(s	Reference(s): Case # (If applicable) Incident #										
	Received Instruction Competency Demonstrated			How	Remedial Training		How				
	When completed, print full name	Date	When completed, print full name	Date	Demonstrated?	When completed, print	full name	Date	Remediated?		
FTO:					Field Perform				Field Perform		
					Role Play Written Test				Role Play Written Test		
Trainee:					☐ Verbal Test				☐ Verbal Test		
Comments (field will expand automatically)											
Additional	Information:										
13.4.03	Part A - Reference Agency Po	licies/Pro	cedures, if applicable (600 cha	racters max	imum)				⊠ N/A		
13.4.03	Part B - Agency Training Deta	ils (field w	rill expand automatically)								
	- Trainee shall expla	in the pot	tential safety risks of "silhou	etting" his	/her partners						
			monstrate ways to avoid the			o minimally include	2;				
	a. Filtering light by co	vering fla	shlight with hand								
	b. Directing light bea		•								
	c. Only activating flas	shlight on	ce needed								

5.13 Patrol Procedures Page **21** of **167**

13.4.04	Telltale Noises The trainee shall explain and/or demonstrate how to avoid making telltale "police noises" such as:										
	A. Vehicle noises C. Keys and whistle noises B. Radio noises										
Reference(Reference(s): Case # (If applicable) Incident #										
	Received Instruction		Competency Demonstrat	1	How		al Training	How			
	When completed, print full name	Date	When completed, print full name	Date	Demonstrated? Field Perform	When completed, prin	t full name Date	Remediated? Field Perform			
FTO:					Role Play			Role Play			
Trainee:					☐ Written Test☐ Verbal Test			☐ Written Test☐ Verbal Test			
Additional	Comments (field will expand automatically) Additional Information:										
13.4.04	13.4.04 Part A - Reference Agency Policies/Procedures, if applicable (600 characters maximum) N/A										
12.4.04	Dout B. Agoney Training Dat	eile (field v	ill overed automatically)								
13.4.04	 13.4.04 Part B - Agency Training Details (field will expand automatically) - Trainee shall explain and demonstrate how to avoid making telltale "police noises" such as: a. Vehicle noises - Shutting doors softly, accelerating slowly b. Radio noises - Lowing vehicle radio speaker volume on approach to calls, utilizing radio earpieces vs. audible speaker c. Key and whistle noises - Refrain from wearing loose keys on belt, check pockets for loose loud items (keys, change, etc.) 										

5.13 Patrol Procedures Page 22 of 167

13.4.05	Keeping Subject's Hands in View The trainee shall explain the importance of always keeping a subject's hands in view.									
Reference(s	5):						Case # (If applicable	ncident #		
	Received Instruction		Competency Demonstrat	ted	How	Remedial Training		How		
FTO: Trainee:	When completed, print full name	Date	When completed, print full name	Date	Demonstrated? Field Perform Role Play Written Test Verbal Test	When completed, prin	t full name Date	Remediated? Field Perform Role Play Written Test Verbal Test		
Comments	Comments (field will expand automatically)									
Additional Information: 13.4.05 Part A - Reference Agency Policies/Procedures, if applicable (600 characters maximum)								⊠ N/A		
13.4.05	Part B - Agency Training Details (field will expand automatically) - Trainee shall demonstrate understanding of why it is important to always keep a subjects hands in view, to minimally include: a. Minimizes subject's access to weapons b. Allows visual of contents of subject's hands, i.e., weapons or contraband c. Allows him/her to predict subject's movements more easily									

5.13 Patrol Procedures Page 23 of 167

13.4.06	5 Initiating Foot Pursuits										
	The trainee shall explain and/or demonstrate safe and effective tactics for initiating a foot pursuit of a fleeing suspect.										
Reference(s):											
	Received Instruction		Competency Demonstrat	ed	How	Remedia	al Training		How		
	When completed, print full name	Date	When completed, print full name	Date	Demonstrated?	When completed, print	full name Date		Remediated?		
FTO:					Field Perform				Field Perform		
					Role Play Written Test				Role Play Written Test		
Trainee:					☐ Verbal Test				☐ Verbal Test		
Comments	Comments (field will expand automatically)										
Additiona	Information:										
13.4.06	Part A - Reference Agency Po	olicies/Pro	cedures, if applicable (600 chai	racters max	kimum)				□ N/A		
	MPD Policy - Foot Pursuits										
	MPD Policy - Obtaining Air Support										
	m 2 r one, a support										

5.13 Patrol Procedures Page **24** of **167**

13.4.06 Part B - Agency Training Details (field will expand automatically)

- Trainee shall demonstrate comprehension of the above listed policy
- Trainee shall demonstrate understanding of and explain safe and effective tactics for initiating a foot pursuit of a fleeing suspect, to minimally include:
- a. Balance test...crime committed/need for immediate capture versus risk to safety of officer, public and suspect
- b. Consider his/her physical condition, knowledge of area, and condition of radio equipment and ability to maintain communication with Monterey Dispatch
- c. Consider surveillance and containment as a safer alternative to initiating a foot pursuit, including:
- 1. Containment of area
- 2. Saturation of the area with Law Enforcement personnel, including assistance from other agencies
- 3. A canine search
- 4. Thermal imaging or other sensing technology
- 5. Air support
- 6. Apprehension at another time when the identity of the suspect is known or there is information available that would likely allow for a later apprehension, and the need to immediately apprehend the suspect does not reasonably appear to outweigh the risk of continuing the foot pursuit

13.4.07	A. Use of official vehicles ou	The trainee shall review and explain department policies on mutual aid and jurisdiction, including: Use of official vehicles outside the agency's jurisdiction Responding to calls for assistance outside the agency's jurisdiction								
Reference(s	Reference(s): Case # (If applicable)							oplicable)	Incident #	
	Received Instruction When completed, print full name	Date	Competency Demonstrate When completed, print full name	Competency Demonstrated When completed, print full name Date De		Remedial Training When completed, print full name Date		How Remediated?		
FTO: Trainee:					Field Perform Role Play Written Test Verbal Test				Field Perform Role Play Written Test Verbal Test	
Comments	Comments (field will expand automatically)									

5.13 Patrol Procedures Page 25 of 167

Additional Information:

13.4.07	Part A -	Reference Agency Policies/Procedures, if applicable (600 characters maximum)	□ N/A
		olicy - Outside Agency Assistance olicy - Law Enforcement Authority	
		olicy - Warrant Service	
13.4.07	Part B -	Agency Training Details (field will expand automatically)	
	-	Trainee shall demonstrate comprehension of the above listed policies	
	-	Trainee shall demonstrate understanding of MPD jurisdiction and MPD outside agency assistance, to include:	
	a.	Use of official vehicles outside MPD jurisdiction: outside agency assistance, initiated activity, court, jail transport	
	b.	Responding to calls for assistance outside MPD jurisdiction: supervisor approval	
	C.	Assisting other agencies with arrests within MPD jurisdiction: with approval, assist until sufficient outside agency personnel are	on scene

13.5	PEDESTRIAN STOPS									
13.5.01	Consensual Encounters and Reasonable Suspicion									
	The trainee shall explain the concepts of a consensual encounter and reasonable suspicion to stop and detain. The trainee will also explain, demonstrate, or otherwise give examples of how a consensual encounter or reasonable suspicion can be elevated to probable cause, allowing for an arrest to be made.									
Reference(s	:):	Case # (If a	pplicable)	Incident #						
	Received Instruction		Competency Demonstrated		How	Remedial Training			How	
	When completed, print full name	Date	When completed, print full name	Date	Demonstrated?	When completed, print	full name	Date	Remediated?	
FTO:					Field Perform Role Play				Field Perform Role Play	
Trainee:					☐ Written Test☐ Verbal Test				☐ Written Test☐ Verbal Test	
Comments	(field will expand automatically)									

5.13 Patrol Procedures Page **26** of **167**

Additional Information:

13.5.01	Part A - Reference Agency Policies/Procedures, if applicable (600 characters maximum)	□ N/A
	MPD Policy - Detentions and Photographing Detainees	

13.5.01 Part B - Agency Training Details (field will expand automatically)

- Trainee shall demonstrate comprehension of the above listed policy
- Trainee shall explain the concepts of a consensual encounter and reasonable suspicion to stop and detain:
- a. Consensual Encounter Occurs when an officer contacts an individual but does not create a detention through words, actions or other means. In other words, a reasonable individual would believe that his/her contact with the officer is voluntary
- b. Reasonable Suspicion Occurs when, under the totality of the circumstances, an officer has articulable facts that criminal activity may be afoot and a particular person is connected with that possible criminal activity
- Trainee shall demonstrate understanding of how a consensual encounter or reasonable suspicion can be elevated to probable cause, allowing for an arrest to be made, to minimally include:
- a. Positive identification of detainee/consensual encounter as subject who committed a crime
- b. Discovery of evidence during contact creating probable cause to believe the subject has committed a crime
- c. Admission of involvement in, or commission of, a crime by the detainee or consensual encounter

5.13 Patrol Procedures Page 27 of 167

13.5.02	Lawful Pedestrian Stop									
	The trainee shall explain the circumstances of making a lawful pedestrian stop. This explanation shall minimally include:									
	A. The existence of suspicion	ous activity			C. Reasonable sus	spicion to believe th	at the perso	on being st	topped may be	
	B. The time of day or night				involved in crin	ninal activity				
Reference(s	s):						Case # (If a	ipplicable)	Incident #	
	Received Instruction		Competency Demonstrat	ed	How	Remedia	al Training		How	
	When completed, print full name	Date	When completed, print full name	Date	Demonstrated?	When completed, prin	t full name	Date	Remediated?	
FTO:					Field Perform Role Play				Field Perform Role Play	
					Role Play Written Test				Written Test	
Trainee:					☐ Verbal Test				☐ Verbal Test	
Comments	(field will expand automatically)									
Additional	Information:									
13.5.02	Part A - Reference Agency P	olicies/Pro	cedures, if applicable (600 chai	racters ma	ximum)				□ N/A	
	MPD Policy - Detentions and Photographing Detainees									

5.13 Patrol Procedures Page **28** of **167**

13.5.02 Part B - Agency Training Details (field will expand automatically) - Trainee shall demonstrate comprehension of the above listed policy - Trainee shall explain the circumstances for making a lawful pedestrian stop, to minimally include the above listed circumstances - Trainee shall discuss taking the following into consideration when determining to make a pedestrian stop: a. The appearance or demeanor of an individual suggests that he/she is part of a criminal enterprise or is engaged in a criminal act b. The actions of the suspect suggest that he/she is engaged in a criminal activity c. The hour of the day or night is inappropriate for the suspect's presence in the area d. The suspect's presence in the particular area is suspicious e. The suspect is carrying a suspicious object

- f. The suspect's clothing bulges in a manner that suggests he/she is carrying a weapon g. The suspect is located in proximate time and place to an alleged crime
- h. The officer has knowledge of the suspect's prior criminal record or involvement in criminal activity
- Trainee shall demonstrate understanding that he/she may initiate the stop of a person when there is articulable, reasonable suspicion to do so. And that, a person should not be detained longer than is reasonably necessary to resolve his/her suspicions.

13.5.03	•	tical Variables trainee shall identify and discuss tactical variables to consider when encountering a person on foot. The discussion shall minimally include determining: Whether or not to stop the person C. Methods to utilize in stopping the person (approach on foot vs. in the								
	A. Whether or not to stop tB. When and where to stop	•	1	person (app	roach on	foot vs. in the				
Reference(s	Reference(s):						Case # (If ap	oplicable)	Incident #	
	Received Instruction		Competency Demonstrat	ed	How	Remedia	l Training		How	
	When completed, print full name	Date	When completed, print full name	Date	Demonstrated?	When completed, print	full name	Date	Remediated?	
FTO:					Field Perform Role Play				☐ Field Perform☐ Role Play	
Trainee:					☐ Written Test☐ Verbal Test				☐ Written Test☐ Verbal Test	
Comments	(field will expand automatically)									

5.13 Patrol Procedures Page 29 of 167

Additional Information: 13.5.03 Part A - Reference Agency Policies/Procedures, if applicable (600 characters maximum) N/A MPD Policy - Detentions and Photographing Detainees 13.5.03 Part B - Agency Training Details (field will expand automatically) - Trainee shall demonstrate comprehension of the above listed policy - Trainee shall discuss tactical variables to consider when encountering a person on foot. Trainee shall elaborate on the above list to include: a. Determine quickly if stop is to be consensual or if reasonable suspicion/probable cause exists to detain b. Determine quickly if additional units will be needed to safely stop/contact this subject (keep in mind a consensual encounter would likely become a detention with additional units)

Project ahead to determine a safe location to stop the subject and whether it is best to wait for cover or initiate the stop alone

Determine if situation and surroundings dictate a quick approach in his/her vehicle or stealthy approach on foot

c. d.

13.5.04	Positions When Interviewing Suspicious Person(s) The trainee shall describe and demonstrate positions that one or two officers can take while interviewing one or more suspicious persons to minimize the possibility of attack.									
Reference(s	s):						Case # (If o	applicable)	Incident #	
	Received Instruction		Competency Demonstrat	ed	How	Remedia	Remedial Training		How	
	When completed, print full name	Date	When completed, print full name	Date	Demonstrated?	When completed, prin	t full name	Date	Remediated?	
FTO:					Field Perform Role Play				Field Perform Role Play	
Trainee:					☐ Written Test☐ Verbal Test				☐ Written Test☐ Verbal Test	
Comments	(field will expand automatically)									

5.13 Patrol Procedures Page 30 of 167

Additional Information:

13.5.04	Part A - Reference Agency Policies/Procedures, if applicable (600 characters maximum)	⊠ N/A
13.5.04	Part B - Agency Training Details (field will expand automatically)	

13.5.05	Field Interview Form The trainee shall properly an	ne trainee shall properly and legibly complete the field interview (FI) report form.								
Reference(s): Case # (If applicable) Inciden									Incident #	
	Received Instruction		Competency Demonstrat	ed	How	Remedia	l Training		How	
	When completed, print full name	Date	When completed, print full name	Date	Demonstrated?	When completed, print	full name	Date	Remediated?	
FTO:					Field Perform				Field Perform	
					Role Play				Role Play	
Trainee:					Written Test Verbal Test				Written Test Verbal Test	
Comments	(field will expand automatically)				Versurvesc				Versus rest	

5.13 Patrol Procedures Page **31** of **167**

Additional Information:

13.5.05	Part A -	Reference Agency Policies/Procedures, if applicable (600 characters maximum)	□ N/A
	MPD P	olicy - Bias-Based Policing (Reason for contact)	
40 - 0-			
13.5.05	Part B -	Agency Training Details (field will expand automatically)	
	-	Trainee shall demonstrate comprehension of the above listed policy	
	-	Trainee shall explain the need to complete a field interview card after field contacts, to minimally include:	
	a.	To record date, time, location, vehicles and information of subjects contacted should reports of related crimes be reported at a	ater
	time		
	b.	To record subject/vehicle information should their identity be needed for a separate investigation	
	C.	To record subjects as associated with known criminals or gang members	
	d.	To record history of number of contacts or calls for service with subjects or locations	
	-	Trainee shall demonstrate he/she can properly and legibly complete a field interview card	

13.5.06	Use of CLETS (California Law Enforcement Telecommunications System) The trainee shall explain the role and use of the CLETS in determining a person's wanted status.									
Reference(s): Case # (If applicable) Incider									Incident #	
	Received Instruction		Competency Demonstrated		How	Remedia	l Training		How	
	When completed, print full name	Date	When completed, print full name	Date	Demonstrated?	When completed, print	full name	Date	Remediated?	
FTO:					Field Perform Role Play				☐ Field Perform☐ Role Play	
Trainee:					☐ Written Test☐ Verbal Test				☐ Written Test☐ Verbal Test	
Comments	(field will expand automatically)									

5.13 Patrol Procedures Page 32 of 167

Additional	Information:								
13.5.06	Part A - Reference Agency P	olicies/Prod	cedures, if applicable (600 char	acters max	imum)				⊠ N/A
13.5.06	Part B - Agency Training Det	ails (field w	ill expand automatically)						
	- Trainee shall be certified to access CLETS								
	·		e and use of CLETS in determ						
	- Trainee shall expla	ain and dei	monstrate the process for re	questing a	subject's wanted	d status through M	lonterey C	County Wa	irrant Control
13.5.07	Approach and Disposition								
	_		suspicious persons on foot, the		_		fely and eff	ectively ap	proach,
	contact, interview the persor	n(s), and co	mplete a field interview (FI) rep	ort or mak	e any other proper	disposition.			
Reference(s	5):						Case # (If a	applicable)	Incident #
	Received Instruction		Competency Demonstrat	ed	How	Remedia	l Training		How
	When completed, print full name	Date	When completed, print full name	Date	Demonstrated?	When completed, print	full name	Date	Remediated?
					Field Perform				Field Perform

Role Play ☐ Written Test

☐ Verbal Test

Role Play
Written Test
Verbal Test

FTO:

Comments (field will expand automatically)

Trainee:

5.13 Patrol Procedures Page **33** of **167**

Additional	Information:

13.5.07	Part A - Reference Agency Policies/Procedures, if applicable (600 characters maximum)	⊠ N/A
13.5.07	Part B - Agency Training Details (field will expand automatically) - Trainee shall perform an actual pedestrian stop - Trainee shall assess sufficient cause, communicate actions to Monterey Dispatch, safely and effectively approach, contact, interthe person(s), and complete a field interview card - Trainee shall provide a proper disposition	view

13.6	SEARCHING PERSONS								
13.6.01	Degrees of Searches of Perso	ons							
	The trainee shall identify and	explain th	e basic degrees of searches of p	erson(s). T	hese shall minimall	y include:			
	A. Visual/cursory search				D. Strip search				
	B. Pat-down search				E. Body cavity sea	arch			
	C. Field search (standing, kneeling, prone)								
Reference(s	eference(s): Case # (If applicable) Incident #								
			Competency Demonstrated						
	Received Instruction		Competency Demonstrat	ed	How	Remedia	l Training		How
	Received Instruction When completed, print full name	Date	Competency Demonstrat When completed, print full name	ed Date	How Demonstrated?	Remedia When completed, print		Date	How Remediated?
FTO:		Date	· ·		Demonstrated? Field Perform			Date	Remediated? Field Perform
FTO: Trainee:		Date	· ·		Demonstrated? Field Perform			Date	Remediated? Field Perform
Trainee:		Date	· ·		Demonstrated? Field Perform Role Play Written Test			Date	Remediated? Field Perform Role Play Written Test
Trainee:	When completed, print full name	Date	· ·		Demonstrated? Field Perform Role Play Written Test			Date	Remediated? Field Perform Role Play Written Test
Trainee:	When completed, print full name	Date	· ·		Demonstrated? Field Perform Role Play Written Test			Date	Remediated? Field Perform Role Play Written Test

5.13 Patrol Procedures Page **34** of **167**

Additional Information:

13.6.01	Part A - Reference Agency Policies/Procedures, if applicable (600 characters maximum)	□ N/A
	MPD Policy - Detentions and Photographing Detainees	
	MPD Policy - Search and Seizure	
	MPD Policy - Custody Searches	

13.6.01 Part B - Agency Training Details (field will expand automatically)

- Trainee shall demonstrate comprehension of the above listed policies
- Trainee shall identify, explain and demonstrate the basic degrees of searches of person(s). These shall minimally include:
- a. Visual/cursory search Visual inspection of subject's hands and clothing for weapons/contraband. Cursory search is a very brief search for weapons (even more abbreviated than a pat-down)
- b. Pat-down search A non invasive, outside the clothing search for weapons. There is to be no manipulation of the clothing and no entry into pockets, waistband, etc.
- c. Field search (standing, kneeling, prone) Field search positions vary dependent on the circumstances. He/she may search a cooperative subject standing, while he/she may search an uncooperative subject (or one suspected of having weapons) in a kneeling or prone position. He/she needs to evaluate the circumstances and determine which search position is best suited for that given situation.
- d. Strip search All strip searches require Watch Commander authorization, prisoner must be suspected of concealing weapons or contraband, officers involved must be of same gender as prisoner, and the search must be visual only.
- e. Body cavity search All body cavity searches require Watch Commander approval and a search warrant. Only a physician, nurse practitioner, registered nurse, licensed vocational nurse or Emergency Medical Technician Level II licensed to practice in California may conduct a physical body cavity search.
- Trainee shall demonstrate understanding that, whenever practicable, subjects should be searched by an officer of the same gender

5.13 Patrol Procedures Page 35 of 167

13.6.02	2 Principles of Searches of Persons							
	The trainee shall explain the common principles of the search of an individual. These principles shall minimally include:							
	A. Constant alertness C. Thoroughness of the search							
	B. Maintain control and pos	sition of ad	lvantage (contact and cover)		D. Safeguarding w	eapons		
2-6/	1						Case # (If applicable)	Incident #
Reference(s	;): 				T			
	Received Instruction		Competency Demonstrat	ed	How	Remedia	al Training	How
 -	When completed, print full name	Date	When completed, print full name	Date	Demonstrated?	When completed, prin	t full name Date	Remediated?
FTO:					☐ Field Perform☐ Role Play			Field Perform Role Play
Trainee:					Written Test			Written Test
				<u> </u>	☐ Verbal Test			☐ Verbal Test
Comments	(field will expand automatically)							
Additional	Information:							
13.6.02	Part A - Reference Agency Po	olicies/Pro	cedures, if applicable (600 char	acters max	(imum)			□ N/A
	MPD Policy - Detentions ar	nd Photog	raphing Detainees					
	MPD Policy - Search and Se	_	,					
	MPD Policy - Custody Sear	ches						
13.6.02	Part B - Agency Training Deta	ails (field w	ill expand automatically)					
	- Trainee shall demo	onstrate c	omprehension of the above	listed poli	cies			
	•		mmon principles of the searc		•	•	•	
			splay constant alertness to su	uspect's m	novements as well	as his/her surrou	ndings (i.e., suspec	t's associates,
	agitated bystanders, vehic				t. t.b. a	t at a community a	Laborated assessed	1 11.
			on of advantage - Maintain co Iring search, and always have					holds.
			- Always follow the same pro					d formation
			tion of the grid thoroughly as		-		5 or profile, in a grie	Torridation.
	•				_		e safeguarded from	n the suspect's
i .								

5.13 Patrol Procedures Page **36** of **167**

13.6.03	Weapons and Contraband Co	oncealmer	nt									
	The trainee shall identify tho	se places o	n the person of both males and	d females v	where dangerous we	apons or contraban	d may be co	oncealed.				
Reference(s):						Case # (If a	ipplicable)	Incident #			
	Received Instruction		Competency Demonstra	ted	How	Remedia	al Training		How			
	When completed, print full name	Date	When completed, print full name	Date	Demonstrated?	When completed, prin	t full name	Date	Remediated?			
FTO:					Field Perform				Field Perform			
					Role Play Written Test				Role Play Written Test			
Trainee:					Verbal Test				☐ Verbal Test			
Comments	(field will expand automatically)		1									
	ments fred in its expanse data matterny,											
Additional	Information:											
13.6.03	Part A - Reference Agency Po	olicies/Pro	cedures, if applicable (600 cha	racters ma	ximum)				□ N/A			
	MPD Policy - Detentions a	nd Photos	graphing Detainees									
	MPD Policy - Search and So		5. op8 = comcc									
	MPD Policy - Custody Sear											
13.6.03	Part B - Agency Training Deta	ails (field w	vill expand automatically)									
	- Trainee shall demo	onstrate c	omprehension of the above	listed poli	icies							
	- Trainee shall identify those places on the person of both males and females where dangerous weapons or contraband may be											
	concealed, to minimally in	•							•			
	*		ts, waistband, hat band, mou	uth, under	genitalia, conceal	ed between butto	cks or in re	ectum				
		•	kets, waistband, hat band, m	•	•				ks or in rectum			

5.13 Patrol Procedures Page **37** of **167**

13.6.04	Legal Pat-Down Search The trainee shall safely and effectively conduct a legal pat-down search of one or more suspect(s).									
Reference(s	·						Case # (If applied	able)	Incident #	
	Received Instruction		Competency Demonstrat	1	How		al Training		How Remediated?	
FTO: Trainee:	When completed, print full name	Date	When completed, print full name	Date	Demonstrated? Field Perform Role Play Written Test Verbal Test	When completed, prin	full name [ate	Field Perform Role Play Written Test Verbal Test	
Comments	(field will expand automatically)				U verbar rest				U Verbai Test	
Additional	Information:									
13.6.04	Part A - Reference Agency Po	licies/Pro	cedures, if applicable (600 chai	racters max	rimum)				□ N/A	
	MPD Policy - Detentions an	d Photog	raphing Detainees							
13.6.04	Part B - Agency Training Deta	<mark>ils</mark> (field w	ill expand automatically)							
	 Trainee shall demonstrate comprehension of the above listed policy Trainee shall safely and effectively conduct a legal pat-down search of one or more suspect(s), demonstrating trained tactics and following MPD protocol of having a cover officer (other than FTO) present 									

5.13 Patrol Procedures Page **38** of **167**

13.6.05	Field Search The trainee shall safely and e	The trainee shall safely and effectively conduct a field search (standing, kneeling, or prone) of one or more suspect(s).										
Reference(s	5):						Case # (If applicab	le) Incident #				
	Received Instruction		Competency Demonstrat	ted	How	Remedia	l Training	How				
	When completed, print full name	Date	When completed, print full name	Date	Demonstrated?	When completed, print	full name Dat					
FTO:					Field Perform Role Play			Field Perform Role Play				
					Written Test			Written Test				
Trainee:					☐ Verbal Test			☐ Verbal Test				
	Comments (field will expand automatically)											
	Information:	/-										
13.6.05	MPD Policy - Detentions an MPD Policy - Search and Se	nd Photog	cedures, if applicable (600 chai	racters max	imum)			∐ N/A				
13.6.05	Part B - Agency Training Deta	ails (field w	vill expand automatically)									
	- Trainee shall demonstrate comprehension of the above listed policies											
	- Trainee shall safely and effectively conduct a field search of one or more suspect(s) in each search position (standing, kneeling, and prone), demonstrating trained tactics and following MPD protocol of having a cover officer (other than FTO) present											

5.13 Patrol Procedures Page **39** of **167**

13.6.06	Backup Officer Responsibilit	ies											
	The trainee shall explain the	responsibili	ities of the backup officer durin	ig the searc	h of one or more po	ersons. The respons	ibilities shou	uld minim	ially include:				
	 A. Protecting the searching officer from outside interference and from those subjects being searched B. Assisting in control of the person(s) being searched, as needed 												
Reference(s): Case # (If applicable) Incident #													
Received Instruction Competency Demonstrated How Remedial Training How When completed gript fell games Date Remediated?													
	When completed, print full name Date When completed, print full name Date Demonstrated? When completed, print full name Date Remediated? Field Perform Fi												
FTO:	FTO: Field Perform Field Perform Role Play Role Play Role Play												
Trainee:	Role Play Role Play Written Test Written Test												
Comments	(field will expand automatically)												
Additional	Information:												
Additional	information:												
13.6.06	Part A - Reference Agency Po	olicies/Proc	cedures, if applicable (600 char	acters max	:imum)				⊠ N/A				
13.6.06	Part B - Agency Training Deta	ails (field w	ill expand automatically)										
- Trainee shall explain the need for MPD officers to work as a team, be alert to other officer's radio traffic, respond as needed to cover each other													
	- Trainee shall explain the responsibilities of the backup officer during the search of one or more persons. The responsibilities should minimally include the above list												

5.13 Patrol Procedures Page **40** of **167**

13.6.07	Serve as Backup Officer									
	The trainee shall safely and ef	fectively s	erve as a backup officer while a	nother offi	cer conducts a sear	ch of one or more s	ubjects.			
Reference(s	5):						Case # (If a	ipplicable)	Incident #	
	Received Instruction		Competency Demonstrat	ed	How	Remedia	l Training		How	
	When completed, print full name	Date	When completed, print full name	Date	Demonstrated?	When completed, print	full name	Date	Remediated?	
FTO:					Field Perform Role Play				Field Perform Role Play	
					Written Test				Written Test	
Trainee:					☐ Verbal Test				☐ Verbal Test	
Comments	(field will expand automatically)									
Additional	Information:									
13.6.07	Part A - Reference Agency Po	licies/Proc	edures, if applicable (600 char	acters max	rimum)				⊠ N/A	
13.6.07	Part R. Agoney Training Data	ile (field w	ill aynand automatically)							
13.0.07	Part B - Agency Training Deta									
	- Trainee shall demonstrate his/her understanding of the role of a backup officer by safely and effectively covering his/her partner while they conduct a search of one or more subjects									

5.13 Patrol Procedures Page **41** of **167**

13.7	VEHICLE STOPS								
13.7.01	Types of Vehicle Stops								
	The trainee shall explain the	various typ	es of vehicle stops to minimally	/ include:					
	A. Traffic violations			,	C. High-risk				
	B. Investigative								
Reference(s							Case # (If appl	licable)	Incident #
	Received Instruction		Competency Demonstrat	:ed	How	Remedia	al Training		How
	When completed, print full name	Date	When completed, print full name	Date	Demonstrated?	When completed, print	full name	Date	Remediated?
FTO:					☐ Field Perform☐ Role Play				Field Perform Role Play
Trainee:					Written Test Verbal Test				Written Test Verbal Test
Comments	(field will expand automatically)								
Additional	Information:								
13.7.01	Part A - Reference Agency Po	olicies/Proc	cedures, if applicable (600 char	racters max	amum)				⊠ N/A
13.7.01	Part B - Agency Training Deta								
	- The trainee shall explain	the variou	s types of vehicle stops to m	inimally in	nclude:				
	a. Traffic violations -	A violation	n of the Ca. Vehicle Code has	s been obs	served by him/her	or another officer	r		
	b. Investigative - Rea	sonable su	uspicion exists to believe the	vehicle's	occupant(s) may h	nave been involved	d in criminal	activity	/
	c. High-risk - Probabl higher level of enforcemen		xists to believe the vehicle's ories higher level of risk	occupant(s) have committed	d a violent (or pote	entially viole	nt) crin	ne. Requires

5.13 Patrol Procedures Page **42** of **167**

13.7.02	3.7.02 Vehicle Stop Locations												
	The trainee shall identify and	d discuss th	e following elements to be con	sidered wh	en selecting the pro	pper location for a ve	ehicle stop.						
	A. Traffic hazards				D. Lighting condit	ions							
	B. Escape routes					n of primary and bac	kup units						
	C. Number of people prese	ent				. ,	•						
	Case # (If applicable) Incident #												
Reference(Reference(s):												
	Received Instruction Competency Demonstrated How Remedial Training How												
	When completed, print full name	Date	When completed, print full name	Date	Demonstrated?	When completed, prin	t full name	Date	Remediated?				
FTO:					Field Perform Role Play				Field Perform Role Play				
					Written Test				Written Test				
Trainee:					☐ Verbal Test				☐ Verbal Test				
Comments	(field will expand automatically)												
Additional	Information:												
13.7.02	Part A - Reference Agency P	olicies/Pro	cedures, if applicable (600 chai	racters max	ximum)				⊠ N/A				

5.13 Patrol Procedures Page **43** of **167**

13.7.02 Part B - Agency Training Details (field will expand automatically)

- Trainee shall identify and discuss major elements to be considered when selecting the proper location for a vehicle stop, to minimally include:

- a. Traffic hazards Be mindful of traffic hazards that can endanger you (while out of your vehicle), the violator (you are responsible for their safety while detained), and the public should the traffic stop escalate to a pursuit
- b. Escape routes Plan ahead when committing to a stop location. Look for a location that provides cover/concealment and accessible escape routes should the stop escalate to a life threatening scenario
- c. Number of people present When looking for a safe stop location, try to avoid locations with heavy pedestrian traffic. Although unavoidable at times, less pedestrian traffic allows him/her to focus more on the violator. He/she should always utilize backup officers if he/she is uncomfortable with the subjects around his/her traffic stop, or if there are multiple occupants in the violator vehicle
- d. Lighting conditions When looking for a safe stop location (generally during darkness), he/she should select an area which is well lit. This will not only allow him/her a greater visual of the violator vehicle and it's occupants, but the surrounding area. It is important to be able to see your surroundings to prevent possible ambush
- e. Proper position of primary and backup units Planning vehicle position is extremely important for executing a safe traffic stop. The primary unit should allow a safe space cushion and be offset from the violator vehicle to allow better angle of view and cover should the stop escalate to a life threatening scenario. Backup units should position behind the primary unit and offset (offset depends of the roadway conditions)
- In most cases, time is not a major factor. He/she should take his/her time to ensure a safe, well planned traffic stop


5.13 Patrol Procedures Page 44 of 167

13.7.03	Vehicle Information Prior to Stop The trainee shall explain the advantages of recording the license number and description of the vehicle prior to the stop.											
Reference(s):						Case # (If a	pplicable)	Incident #			
	Received Instruction		Competency Demonstrat	ted	How	Remedia	al Training		How			
	When completed, print full name	Date	When completed, print full name	Date	Demonstrated?	When completed, prin	t full name	Date	Remediated?			
FTO:	FTO: Field Perform Field Perform Role Play Role Play											
Trainee:					☐ Written Test☐ Verbal Test				☐ Written Test☐ Verbal Test			
Comments	(field will expand automatically)								'			
Additional	Additional Information:											
13.7.03	Part A - Reference Agency Policies/Procedures, if applicable (600 characters maximum) N/A											
13.7.03	Part B - Agency Training Deta	ils (field w	ill expand automatically)									
	Part B - Agency Training Details (field will expand automatically) - Trainee shall identify all information to be transmitted to Monterey Dispatch prior to initiating a traffic enforcement stop, to minimally include: a. His/her call sign, intent to initiate a traffic enforcement stop, and the location of the intended stop											
	b. The license plate number (and state if not California), make, model, color of violator vehicle, and number of occupants. Include any major unique identifier for the violator vehicle (i.e., black primered hood) in case the driver evades the stop and the vehicle needs to be identified at a later time											
	- Trainee shall perform a proper traffic enforcement stop and provide all pertinent information to Monterey Dispatch prior to initiating the stop											

5.13 Patrol Procedures Page **45** of **167**

13.7.04	.04 Proper Distance and Position of Patrol Vehicle												
	The trainee shall demonstrat	e the prope	er distance to initiate the stop of	of another	vehicle. The distanc	e should be:							
	A. Not so great as to encourage an escape attempt B. Not so close as to present a hazard C. Enough to create a safety corridor (patrol vehicle offset left or right) for the safety of the officer(s) and vehicle occupant(s)												
Reference(Reference(s): Case # (If applicable) Incident #												
	Received Instruction Competency Demonstrated How When completed print full name Date When completed print full name Date When completed print full name Date Remedial Training When completed print full name Remediated?												
When completed, print full name Date When completed, print full name Date Demonstrated? When completed, print full name Date													
FTO:													
Role Play													
Trainee:					☐ Verbal Test				☐ Written Test☐ Verbal Test				
Comments	(field will expand automatically)												
Additional	Information:												
13.7.04	3.7.04 Part A - Reference Agency Policies/Procedures, if applicable (600 characters maximum)												

5.13 Patrol Procedures Page **46** of **167**



5.13 Patrol Procedures Page **47** of **167**

42 T OF Calabar Dalam Ja Attacklar												
13.7.05	13.7.05 Gaining Driver's Attention The trainee shall identify techniques for gaining the attention of the driver when making a vehicle stop. Techniques shall minimally include:											
	The trainee shall identify tech	niques for	gaining the attention of the dr	iver when	making a venicle sto	p. Techniques shall	minimally inc	lude:				
	A. Use of emergency lights				G. Proper use of s	potlight to include:						
	B. Use of siren				 Not blindir 	ng the driver while v	ehicle is movi	ing				
	C. Use of horn					g the interior of the						
	D. Use of headlights				•	n rear and side mirr	ors to blind th	ne occup	oants of the			
	E. Use of hand signal				officer's ap	proach						
	F. Use of public address (PA	a) system										
Reference(s): Case # (If applicable) Incident #												
Rejerence(s). I											
	Received Instruction		Competency Demonstrat	ted	How	Remedia	al Training		How			
	When completed, print full name Date When completed, print full name Date Demonstrated? When completed					When completed, prin	t full name	Date	Remediated?			
FTO:					Field Perform Role Play				Field Perform Role Play			
					Written Test				Written Test			
Trainee:					☐ Verbal Test				☐ Verbal Test			
Comments	(field will expand automatically)											
Additional	Information:											
13.7.05	Part A - Reference Agency Po	licies/Pro	cedures, if applicable (600 chai	racters max	ximum)				⊠ N/A			

5.13 Patrol Procedures Page **48** of **167**

13.7.05 Part B - Agency Training Details (field will expand automatically)

- Trainee shall identify techniques for gaining the attention of the driver when making a traffic enforcement stop, to minimally include:

- a. Use of emergency lights A solid forward facing red light is the minimum requirement for a traffic enforcement stop, however, if the violator does not respond the full "code-3" lights can be activated to get their attention. It is recommended that all traffic enforcement stops are initiated with full "code-3" lights and then reduced once the driver acknowledges the stop
- b. Use of siren The use of a siren is not only for code-3 operation, the siren can be utilized to get the attention of a driver not responding to emergency lighting. Once the driver has acknowledged the stop the siren should be deactivated
- c. Use of horn Although the vehicle horn can be used to get the attention of a driver, this can create other issues. Because every other vehicle on the roadway is equipped with a standard horn, the distracted driver may not realize the alert is coming from a police vehicle. Instead, he/she should utilize the air-horn installed in the patrol vehicle. This horn is unique and easily related to the police
- d. Use of headlights Headlights will generally be a combined function of emergency lighting activation however, when utilizing the solid forward facing red light only he/she can flash headlights to gain attention of the driver. The use of headlights is generally not the most effective way to get the attention of a driver when making a traffic stop
- e. Use of hand signal When drivers are unsure of what they are being directed to do, he/she can use hand signals out the driver window to direct the driver to pull over, pull further ahead, stop, etc.
- f. Use of public address (PA) system The PA system can be used to verbally/loudly direct the driver to pull over, pull further ahead, stop, etc.
- g. Proper use of spotlight as listed above

5.13 Patrol Procedures Page 49 of 167

13.7.06	·											
	The trainee shall identify the inherent hazards involved when an officer conducts a vehicle stop. These hazards shall minimally include: A. Location of the stop B. Reason for the stop C. Officer's approach Case # (If applicable) Incident #											
Reference(Reference(s): Case # (If applicable) Incident #											
Received Instruction Competency Demonstrated How Remedial Training How												
FTO:	When completed, print full name	Date	When completed, print full name	Date	Demonstrated? Field Perform Role Play Written Test	When completed, prin	t full name	Date	Remediated? Field Perform Role Play Written Test			
Trainee:					☐ Verbal Test				☐ Verbal Test			
Comments	(field will expand automatically)											
Additional	Information:											
13.7.06	3.7.06 Part A - Reference Agency Policies/Procedures, if applicable (600 characters maximum) N/A											

5.13 Patrol Procedures Page **50** of **167**



5.13 Patrol Procedures Page 51 of 167

13.7.07	13.7.07 Observing Vehicle Occupants												
	•		ices of failing to closely watch t	he movem	ents of the occupar	nts of a vehicle prior	to, during,	and after	the stop. These				
	A. Attack from suspects				C. Escape of occu	pants							
	B. Destruction or concealment of evidence												
Reference(s	Reference(s): Case # (If applicable) Incident #												
	Received Instruction		Competency Demonstrat	ed	How	Remedia	al Training		How				
	When completed, print full name	Date	When completed, print full name	Date	Demonstrated?	When completed, print	full name	Date	Remediated?				
FTO:					Field Perform Role Play				Field Perform				
					Written Test				Role Play Written Test				
Trainee:					☐ Verbal Test				☐ Verbal Test				
Comments	(field will expand automatically)												
Additional	Information:												
13.7.07	Part A - Reference Agency P	olicies/Pro	cedures, if applicable (600 chai	racters ma	ximum)				⊠ N/A				

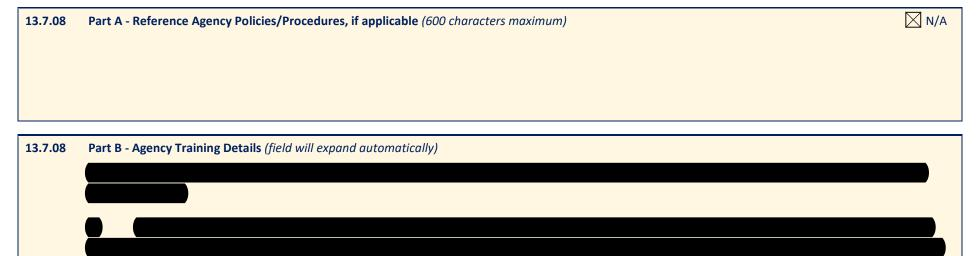
5.13 Patrol Procedures Page **52** of **167**

13.7.07	Part B - Agency Training Details (field will expand automatically)

13.7.08		recting Occupants During a Stop e trainee shall explain the advantages, disadvantages, and legal aspects of directing the occupants to remain in or to exit the vehicle during a stop.									
Reference(s): Case # (If applicable) Incider									Incident #		
	Received Instruction		Competency Demonstrat	ed	How	Remedia	l Training		How		
	When completed, print full name	Date	When completed, print full name	Date	Demonstrated?	When completed, print	full name	Date	Remediated?		
FTO:					Field Perform Role Play				Field Perform Role Play		
Trainee:					☐ Written Test☐ Verbal Test				☐ Written Test☐ Verbal Test		
Comments	(field will expand automatically)										

5.13 Patrol Procedures Page **53** of **167**

Additional Information:



5.13 Patrol Procedures Page 54 of 167

13.7.09	9 Approaching Vehicles Other than Automobiles									
	The trainee shall explain and	or safely o	lemonstrate how to safely stop	and appro	oach vehicles other t	han automobiles su	ch as:			
	A. Motorcycles and bicycle	S			D. Trucks					
	B. Campers and vans E. Tractor/Trailers									
	C. Buses									
Reference(s):						Case # (If a	ipplicable)	Incident #	
	Received Instruction		Competency Demonstrat	ted	How	Remedia	al Training		How	
	When completed, print full name	Date	When completed, print full name	Date	Demonstrated?	When completed, prin	full name	Date	Remediated?	
FTO:					Field Perform Role Play				Field Perform Role Play	
Trainee:					Written Test				Written Test	
					☐ Verbal Test				☐ Verbal Test	
Comments	(field will expand automatically)									
Additiona	Information:									
13.7.09	Part A - Reference Agency P	olicies/Pro	cedures, if applicable (600 chai	racters ma	ximum)				⊠ N/A	

5.13 Patrol Procedures Page **55** of **167**

13.7.09	Part B - Agency Training Details (field will expand automatically)

13.7.10	Dealing with Violator Reactions The trainee shall identify common violator reactions and shall discuss techniques for appropriately dealing with those reactions, which may include:									
	A. Embarrassment			1	D. Rationalization or excuse for violation					
	B. Anger	1	E. Refusal to sign	citation						
	C. Fear									
Reference(s	5):						Case # (If o	ipplicable)	Incident #	
	Received Instruction	Received Instruction Competency Demonstrated		ed	How	Remedial Training			How	
	When completed, print full name	Date	When completed, print full name	Date	Demonstrated?	When completed, prin	t full name	Date	Remediated?	
FTO:					Field Perform Role Play				Field Perform Role Play	
Trainee:					Written Test Verbal Test				Written Test Verbal Test	
Comments	Comments (field will expand automatically)									

5.13 Patrol Procedures Page **56** of **167**

Additional Information:

13.7.10	Part A - Reference Agency Policies/Procedures, if applicable (600 characters maximum)	⊠ N/A

13.7.10 Part B - Agency Training Details (field will expand automatically)

- Trainee shall recognize that violators react differently when contacted by law enforcement. He/she shall discuss techniques for appropriately dealing with those reactions, which may include:
- a. Embarrassment Do not speak condescendingly or down on the person, rather educate the subject and explain the need for enforcement
- b. Anger Refrain from matching the subject's intensity and calmly educate them on the dangers of their violation.
- c. Fear Attempt to build a rapport with the subject and calmly explain that the enforcement action is for their safety and the safety of the entire public
- d. Rationalization or excuse for violation Calmly educate the subject on the dangers of the observed violation and potential outcomes. Explain process for contesting citation in court
- e. Refusal to sign citation Calmly explain to the subject they have an obligation to sign the citation without admitting guilt. If they still refuse, explain your obligation to arrest. Do not explain this in a threatening manner. Always stay professional and call a supervisor if needed

5.13 Patrol Procedures Page 57 of 167

13.7.11	Do Not Argue with Violator The trainee shall explain why an officer should not argue with a violator.									
Reference(s	5):						Case # (If appl	licable)	Incident #	
	Received	Instruction	Competency Demonstra	Competency Demonstrated		Remedia	al Training		How	
	When completed, print	full name Date	When completed, print full name	Date	Demonstrated? Field Perform	When completed, print	t full name	Date	Remediated?	
FTO:					Role Play				Role Play	
Trainee:					☐ Written Test☐ Verbal Test				☐ Written Test☐ Verbal Test	
Comments	(field will expand auto	omatically)	•	•						
Additional	Information:									
13.7.11	Part A - Reference Agency Policies/Procedures, if applicable (600 characters maximum)									
	MPD Policy - Star	MPD Policy - Standards of Conduct								
13.7.11	Part B - Agency Tr	aining Details (field	d will expand automatically)							
	- Trainee	shall demonstrate	e comprehension of the above	e listed pol	icy					
	- Trainee s	shall explain why	he/she should never argue w	ith a violat	or. to minimally in	ıclude:				
			· ·		,					
	a. Arguing	will ALWAYS esca	llate the situation							
	b. He/she v	vill not be able to	accomplish his/her goal of ed	ducating th	e violator and pre	venting further vic	olations			
	c. He/she c	pens herself up t	to service complaints and disc	ipline						
	d. Destroys	trust with the vi	olator and the observing publ	ic, and tarı	nishes the reputati	ion of the Montere	y Police Dep	artme	nt	

5.13 Patrol Procedures Page **58** of **167**

13.7.12	Discretion during Traffic Stops The trainee shall explain discretion during a car stop by giving examples of traffic situations where a warning may be more beneficial.									
Reference(s	5):						Case # (If applicable)	Incident #		
	Received Instruction		Competency Demonstrated		How	Remedia	al Training	How		
	When completed, print full name	Date	When completed, print full name	Date	Demonstrated?	When completed, prin	t full name Date	Remediated?		
FTO:					Field Perform Role Play			Field Perform Role Play		
Trainee:					Written Test Verbal Test			Written Test Verbal Test		
Comments	(field will expand automatically)		_		•		,			
Additional	Information:									
13.7.12	Part A - Reference Agency Po	licies/Pro	cedures, if applicable (600 chai	racters max	kimum)			□ N/A		
	MPD Policy - Traffic Function	on and Re	sponsibility							
	, , , , , , , , , , , , , , , , , , , ,		-,-							
13.7.12	Part B - Agency Training Deta	ils (field w	ill expand automatically)							
	- Trainee shall demo	onstrate c	omprehension of the above	listed poli	су					
	- Trainee shall expla	in discreti	ion during a traffic stop AND	give exan	nples of traffic situ	uations where a w	arning may be mo	e beneficial, for		
	example:									
	a. Hardship would be	greater t	han the lesson learned for tl	he violato	r					
	b. A verbal warning v	vould hav	e a greater impact on the vic	olator (i.e.	, unaware they co	mmitted a violatio	on)			

5.13 Patrol Procedures Page **59** of **167**

13.7.13	Procedure Advantages									
	The trainee shall explain the	advantages	of the following procedures:							
	A. Obtaining the violator's of insurance as soon as pos		ense, registration, and proof of making the stop	C. Checking the signature of the violator on the citationD. Issuing the proper copy of the citation to the violator						
	B. Not accepting the violate driver's license	or's wallet i	n response to a request for a							
Reference(s	5):						Case # (If applicable)	Incident #		
	Received Instruction Com		Competency Demonstrate	ed	How	Remedia	l Training	How		
ı	When completed, print full name	Date	When completed, print full name	Date	Demonstrated?	When completed, print	full name Date	Remediated?		
FTO:					Field Perform Role Play			Field Perform Role Play		
Trainee:					Written Test Verbal Test			Written Test Verbal Test		
Comments	(field will expand automatically)									
Additional	Information:									
13.7.13	Part A - Reference Agency Po	olicies/Proc	cedures, if applicable (600 chare	acters max	imum)			⊠ N/A		
	,		,		,					

5.13 Patrol Procedures Page **60** of **167**

13.7.13	Part B - Agency Training Details (field will expand automatically)	

13.7.14	•	trainee shall recognize that the required signature of the violator on a citation is not an admission of guilt, but a promise to appear (PTA).									
Reference(s	5):						Case # (If a	pplicable)	Incident #		
	Received Instruction		Competency Demonstrat	ed	How	Remedia	l Training		How		
	When completed, print full name	Date	When completed, print full name	Date	Demonstrated?	When completed, print	full name	Date	Remediated?		
FTO:					Field Perform Role Play				☐ Field Perform☐ Role Play		
Trainee:					☐ Written Test☐ Verbal Test				☐ Written Test☐ Verbal Test		
Comments	(field will expand automatically)										

5.13 Patrol Procedures Page **61** of **167**

Additional	Information:								
13.7.14	Part A - Reference Agency Po	olicies/Pro	cedures, if applicable (600 cha	racters max	kimum)				⊠ N/A
13.7.14	Part B - Agency Training Deta	ails (field w	vill expand automatically)						
	- Trainee shall recognize that the violator is required to sign an issued citation, but is not required to admit guilt. He/she shall recognize that the violator's signature is not an admission of guilt, but a promise to appear. He/she shall explain the process for handling a refusal to sign a citation								
13.7.15	Promoting a Positive Image Given an incident involving a traffic violation, the trainee shall safely and effectively conduct a traffic stop and assess whether to issue a citation or warning in a manner that promotes a positive image of law enforcement.								
Reference(5):						Case # (If o	applicable)	Incident #
	Received Instruction		Competency Demonstrated		How	Remedia	al Training		How
	When completed, print full name	Date	When completed, print full name	Date	Demonstrated? Field Perform	When completed, prin	t full name	Date	Remediated? Field Perform
FTO:					Role Play				Role Play
Trainee:					☐ Written Test☐ Verbal Test				☐ Written Test☐ Verbal Test
Comments	(field will expand automatically)								
Additional	Information:								
13.7.15	Part A - Reference Agency Po	olicies/Pro	cedures, if applicable (600 cha	racters max	kimum)				□ N/A
	MPD Policy - Standards of	Conduct							

5.13 Patrol Procedures Page **62** of **167**

13.7.15

Part B - Agency Training Details (field will expand automatically)

Trainee shall demonstrate comprehension of the above listed policy

	 Trainee shall express understanding that the first step in promoting a positive image of law enforcement is professionalism Trainee shall demonstrate a safe and effective traffic stop and assess whether to issue a citation or warning in a manner the positive image of law enforcement - issuing a citation does not automatically translate to a negative perception of law enforcement the officer to promote a positive understanding of the violation and enforcement action 							:hat promotes a	
13.8	FELONY/HIGH-RISK VEHIC	CLE STOPS							
13.8.01	Important Considerations The trainee shall identify and discuss the important considerations taken when about to make a felony/high-risk vehicle stop. These elements shall minimally include:								
	A. Seriousness of the crime	e(s)			G. Placement of a	dditional units away	from the st	top to con	trol traffic
	B. Availability of Backup				and/or to provi	de additional safety	for the stop	ρ	
	C. Where to make the stop	(location)			H. Use of public ac	ddress (PA) system			
	D. Tactics to be used after i	making the	stop		I. Use of addition	al resources (K-9 un	its, air supp	ort, etc.)	
	E. Number of suspects invo	_							
	F. Placement of subsequen		ne stop itself						
Reference(s):						Case # (If a	pplicable)	Incident #
	Received Instruction		Competency Demonstrated		How	Remedia	l Training		How
	When completed, print full name	Date	When completed, print full name	Date	Demonstrated?	When completed, print	full name	Date	Remediated?
FTO:					☐ Field Perform ☐ Role Play				Field Perform Role Play
					Written Test				Written Test
Trainee:					☐ Verbal Test				☐ Verbal Test
Comments	(field will expand automatically)								

5.13 Patrol Procedures Page **63** of **167**

Additional Information:

13.8.01	Part A - Reference Agency Policies/Procedures, if applicable (600 characters maximum)	⊠ N/A

13.8.01	Part B - Agency Training Details (field will expand automatically)

5.13 Patrol Procedures Page **64** of **167**

13.8.02	Vehicle Positioning The trainee shall discuss the proper positioning of the police vehicle for a felony/high-risk vehicle stop.								
Reference(s	<u> </u>	oper posi	tioning of the police vehicle for	а тегопу/т	iigii-iisk veilicie stop	J.	Case # (If a	applicable)	Incident #
nejerence(s	5).								
	Received Instruction		Competency Demonstrat	ed	How	Remedia	l Training		How
	When completed, print full name	Date	When completed, print full name	Date	Demonstrated?	When completed, print	full name	Date	Remediated?
FTO:					Field Perform				Field Perform
					Role Play Written Test				Role Play Written Test
Trainee:					☐ Verbal Test				☐ Verbal Test
Comments	(field will expand automatically)							•	
Additional	Information:								
13.8.02	Part A - Reference Agency Pol	icies/Proc	edures, if applicable (600 char	acters max	(imum)				⊠ N/A
	-	-			,				_ -
13.8.02 Part B - Agency Training Details (field will expand automatically)									
	- Trainee shall discuss (and demonstrate) the proper positioning of the police vehicle for a felony/high-risk vehicle stop as learned in the "High-Risk Stop" portion of Field Training Orientation								

5.13 Patrol Procedures Page **65** of **167**

13.8.03	Ordering Suspect(s) from the Vehicle The trainee shall discuss the advantages of verbally ordering the suspect(s) from the vehicle prior to approaching on foot.									
Reference(s	5):						Case # (If applica	ıble)	Incident #	
	Received Instruction		Competency Demonstrat	ted	How	Remedia	al Training	l Training		
	When completed, print full name	Date	When completed, print full name	Date	Demonstrated? Field Perform	When completed, prin	t full name Da	ite	Remediated? Field Perform	
FTO: Trainee:					Role Play Written Test Verbal Test				Role Play Written Test Verbal Test	
Comments	(field will expand automatically)				versur rest				- Verbur rest	
Additional	Additional Information:									
13.8.03	.8.03 Part A - Reference Agency Policies/Procedures, if applicable (600 characters maximum)									
13.8.03	Part B - Agency Training Deta	ile /field w	ill avaged automatically)							
15.6.05	Part B - Agency Training Deta	alis (jieiu w	т ехрапа айсотассану)							
					_					

5.13 Patrol Procedures Page **66** of **167**

13.8.04	Use of Verbal Commands The trainee shall explain verbal commands that should be used when removing suspect(s) from a vehicle prior to approaching on foot. These commands minimally include having the suspect:									
	A. Keep hands in sight at al	l times	I		C. Assume position	n of disadvantage o	utside of the	e vehicle		
	B. Exit the vehicle (in accor	dance with	agency policy)							
Reference(s	s):						Case # (If ap	plicable)	Incident #	
	Received Instruction		Competency Demonstrat	ed	How	Remedia	dial Training		How	
	When completed, print full name	Date	When completed, print full name	Date	Demonstrated?	When completed, print	t full name	Date	Remediated?	
FTO:					Field Perform Role Play				Field Perform Role Play	
Trainee:					☐ Written Test ☐ Verbal Test				Written Test Verbal Test	
Comments	(field will expand automatically)									
Additional	Information:									
13.8.04	Part A - Reference Agency P	olicies/Pro	cedures, if applicable (600 char	racters max	ximum)				⊠ N/A	
42.0.04	D . D	1 /6: 11	:11							
13.8.04	Part B - Agency Training Det	ails (field w	ill expand automatically)							

5.13 Patrol Procedures Page **67** of **167**

13.8.05	Waiting for Backup The trainee shall discuss the advantages of waiting for additional backup before approaching the vehicle or the occupants.										
Reference(s	5):						Case # (If applicable)	Incident #			
	Received Instruction		Competency Demonstrat	1	How		al Training	How			
FTO:	When completed, print full name	Date	When completed, print full name	Date	Demonstrated? Field Perform Role Play	When completed, prin	t full name Date	Remediated? Field Perform Role Play			
Trainee:					☐ Written Test☐ Verbal Test			☐ Written Test☐ Verbal Test			
	(field will expand automatically)										
Additional	Additional Information:										
13.8.05	Part A - Reference Agency Po	licies/Proc	edures, if applicable (600 char	racters max	rimum)			⊠ n/a			
13.8.05	Part B - Agency Training Deta	ils (field w	ill expand automatically)								
		-	s of waiting for additional ba	ackup befo	ore approaching t	he vehicle or the c	occupants, to minin	nally include:			
	a. Slows the scenario down and allows for a methodical approach										
	b. Minimizes risk of attack										
	c. Allows the entire v	. Allows the entire vehicle/occupants to be controlled									

5.13 Patrol Procedures Page **68** of **167**

13.8.06	Roles of Primary and Backup Officer(s)										
	The trainee shall explain the officer:	roles of bot	th the primary and backup offic	cer(s) befor	re, during, and after	the stop. This discus	ssion shall r	minimally	include which		
	A. Has radio responsibilitie	S			C. Communicates to the occupants						
	B. Assumes shotgun respon	ccupants and/or veh	or vehicle								
Reference(s): Case # (If applicable) Incident											
	Received Instruction		Competency Demonstrat	ted	How	Remedia	al Training		How		
	When completed, print full name	When completed, print	t full name	Date	Remediated?						
FTO:					Field Perform Role Play				Field Perform Role Play		
Trainee:					☐ Written Test☐ Verbal Test				☐ Written Test☐ Verbal Test		
Comments	Comments (field will expand automatically)										
Additional	Information:										
13.8.06 Part A - Reference Agency Policies/Procedures, if applicable (600 characters maximum)									⊠ N/A		

5.13 Patrol Procedures Page **69** of **167**

13.8.06

Part B - Agency Training Details (field will expand automatically)

13.8.07	Demonstrating a Felony/Hig	h_Risk Ston	<u> </u>						
13.0.07			, h-risk vehicle stop, the trainee	shall safely	ston the suspect ve	hicle remove the o	ccupant(s)	and nlace	the
			e without the officer(s) being p				ccaparit(3),	aria piace	tile
						·	Case # (If a)	pplicable)	Incident #
Reference(s	s): 						,,,,,,,,,,,,,,,,,,,,,,,,,,,,,,,,,,,,,,,	·	
	Received Instruction		Competency Demonstrat	ted	How	Remedia	l Training		How
	When completed, print full name	Date	When completed, print full name	Date	Demonstrated?	When completed, print	full name	Date	Remediated?
FTO:					Field Perform				Field Perform
					Role Play Written Test				Role Play Written Test
Trainee:					☐ Verbal Test				☐ Verbal Test
Comments	(field will expand automatically)								

5.13 Patrol Procedures Page **70** of **167**

	Information:								
13.8.07	Part A - Reference Agency Po	olicies/Pro	cedures, if applicable (600 chai	racters ma	kimum)				⊠ N/A
13.8.07	Part B - Agency Training Det					to a fall of a the			
			te (in scenario unless presen t(s) in a position of disadvant		· · · · · · · · · · · · · · · · · · ·		•		
13.9	SEARCHING VEHICLES								
13.5	SLARCHING VEHICLES								
12.0.01	Cofe and Effective Vehicle Co	- u - l							
13.9.01	Safe and Effective Vehicle Se The trainee shall identify and		inciples of a safe and effective	vehicle sea	rch. These principle:	s shall minimally inc	lude:		
13.9.01		l explain pr	•		rch. These principle: B. A systematic m	•			
13.9.01 Reference(s	The trainee shall identify and A. Proper control and remo	l explain pr	•		•	•		applicable)	Incident #
	The trainee shall identify and A. Proper control and remo	l explain pr	•		B. A systematic m	ethod of conducting	g a search	applicable)	
	The trainee shall identify and A. Proper control and remo	l explain pr	upants		•	ethod of conducting	Case # (If c	applicable) Date	Incident # How Remediated?
	The trainee shall identify and A. Proper control and remo	explain proval of occu	Competency Demonstrat	ed	B. A systematic m How Demonstrated? Field Perform	ethod of conducting	Case # (If c		How Remediated?
Reference(s	The trainee shall identify and A. Proper control and remo	explain proval of occu	Competency Demonstrat	ed	B. A systematic m How Demonstrated?	ethod of conducting	Case # (If c		How Remediated?

5.13 Patrol Procedures Page **71** of **167**

Additional Information:

13.9.01	Part A - Reference Agency Policies/Procedures, if applicable (600 characters maximum) MPD Policy - Search and Seizure	□ N/A
13.9.01	Part B - Agency Training Details (field will expand automatically)	

13.9.02	_	Demonstrating Vehicle Search Given an incident, the trainee shall safely and effectively conduct a vehicle search.										
Reference(s): Case # (If applicable) Incident												
	Received Instruction	Remedial Training		How								
	When completed, print full name	Date	When completed, print full name	Date	Demonstrated?	When completed, print full name	Date	Remediated?				
FTO:					Field Perform			Field Perform				
110.					Role Play			Role Play				
Trainee:					Written Test			Written Test				
- Traineer					☐ Verbal Test			☐ Verbal Test				
Comments	(field will expand automatically)											

5.13 Patrol Procedures Page **72** of **167**

Additional Information:										
13.9.02	Part A - Reference Agency Po	olicies/Prod	cedures, if applicable (600 char	acters max	kimum)				□ N/A	
	MPD Policy - Search and S	eizure								
	·									
13.9.02	Part B - Agency Training Deta	ails (field w	ill expand automatically)							
20.5.02										
	- Trainee shall demonstrate comprehension of the above listed policy									
	- Trainee shall demonstrate ability to perform a safe and effective vehicle search during an actual traffic stop									
13.10	SEARCHING BUILDINGS/A	REAS								
13.10.01	Principles of a Safe and Effect		_							
	The trainee shall identify and include:	l explain the	e principles of a safe and effect	ive search (of a building that m	ay contain a suspect	These pri	nciples sha	all minimally	
	A. Containment of the build	ding			D. Safe searching	techniques				
	B. Containment of area(s) a	already sear	rched		E. Appropriate us	e of specialized assis	stance (K-9)	, air suppo	rt, etc.)	
	C. Utilization of a systemat	ic method								
Reference(s	;):						Case # (If o	applicable)	Incident #	
	Received Instruction		Competency Demonstrat	ed	How	Remedia	al Training		How	
	When completed, print full name	Date	When completed, print full name	Date	Demonstrated?	When completed, print	full name	Date	Remediated?	
FTO:					Field Perform Role Play				Field Perform Role Play	
Trainee:					☐ Written Test☐ Verbal Test				Written Test Verbal Test	
Comments	(field will expand automatically)				verbar rest					
	0,,									

5.13 Patrol Procedures Page **73** of **167**

Additional	Information:									
13.10.01	Part A - Reference Agency I	Policies/Pro	ocedures, if applicable	(600 characters ma	ıximum)				□ N/A	
	MPD Policy - Search and	Seizure								
13.10.01 Part B - Agency Training Details (field will expand automatically)										
	- Trainee shall demonstrate comprehension of the above listed policy									
	Trainee shan den	iioiisti ate	comprehension or the	e above listea poi	icy					
	- Trainee shall identify and explain the principles of a safe and effective search of a building that may contain a suspect, to minimally									
	include the above listed p	orinciples								
13.10.02	Demonstrating Safe and Eff		_							
	Given an incident, the train	ee shall saf	ely and effectively cond	luct a building/area	search.					
Reference(s	s):						Case # (If	applicable)	Incident #	
	Received Instruction	n	Competency Do	emonstrated	How	Remedia	l Training		How	
	Signature	Date	Signature	Date	Demonstrated?	Signature		Date	Remediated?	
FTO:					Field Perform Role Play				Field Perform Role Play	
Tuelines					Written Test				Written Test	
Trainee:					☐ Verbal Test				☐ Verbal Test	
Comments										
1										

5.13 Patrol Procedures Page **74** of **167**

	Received Instruction		Competency Demonstrat	ed	How	Remedial Training		How	
	When completed, print full name	Date	When completed, print full name	Date	Demonstrated?	When completed, print full name	Date	Remediated?	
FTO: Trainee:					Field Perform Role Play Written Test Verbal Test			Field Perform Role Play Written Test Verbal Test	
Comments	(field will expand automatically)			1	1				
Additional Information:									
13.10.02	Part A - Reference Agency P	olicies/Pro	cedures, if applicable (600 char	racters max	rimum)			□ N/A	
	MPD Policy - Search and S	eizure							
13.10.02	13.10.02 Part B - Agency Training Details (field will expand automatically)								
	- Trainee shall demonstrate comprehension of the above listed policy								
	- Trainee shall safel	y and effe	ctively coordinate/conduct a	a building/	area search				


5.13 Patrol Procedures Page **75** of **167**

13.11	HANDLING CRIMES IN PRO	OGRESS								
13.11.01	Responding to Crimes in Pro	gress								
	The trainee shall explain age	ncy policy a	and factors to consider when res	ponding to	o crimes in progress	s. These may include	:			
	A. Proceeding directly to th	ie scene as	quickly and silently as possible	1	H. Traffic and envi	ironmental condition	ns			
	B. Proceeding directly to the	ie scene uti	ilizing emergency lights and/or si	iren l	I. Concern for possible lookouts and/or accomplices					
	C. Proceeding to the location	on most like	ely to intercept fleeing suspects		J. Watching for flo	eeing suspects				
		and coordi	inating arrival and/or deploymer	nt I	K. Parking and sec	curing vehicle				
	with other units			I	L. Apprehension of	of suspect(s)				
	E. Distance to location			1	M. Broadcasting a	dditional information	1			
	F. Availability of assisting units N. Securing the scene									
	G. Nature of crime									
Reference(s	Case # (If applicable) Incident #									
	Received Instruction		Competency Demonstrate	ed	How	Remedia	l Training		How	
	When completed, print full name	Date	When completed, print full name	Date	Demonstrated?	When completed, print	full name D	ate	Remediated?	
FTO:					Field Perform Role Play				Field Perform Role Play	
					Written Test				Written Test	
Trainee:					☐ Verbal Test				☐ Verbal Test	
Comments	(field will expand automatically)									
Additional	Information:									
13.11.01	Part A - Reference Agency Po	olicies/Pro	cedures, if applicable (600 chard	acters max	rimum)				☐ N/A	
	MPD Policy - Officer Respo	onse to Cal	lls							
	= . oo, oooeopo									
13.11.01	1.01 Part B - Agency Training Details (field will expand automatically)									
	- Trainee shall demonstrate comprehension of the above listed policy									
			,	•	•					
	 Trainee shall expla 	ain MPD po	olicy and factors to consider v	when resp	oonding to crimes	in progress, to inc	lude the abov	e list		

5.13 Patrol Procedures Page **76** of **167**

13.11.02	2 Responding to Prowler Calls											
			and procedures to be followed v	when respo	nding to a prowler	call. These may inclu	ıde:					
	A. Coordination of respondB. Using a quiet and/or "bl	_	approach	1	F. Advantages and disadvantages of immediately contacting the reporting party (RP)							
	C. Containment of the area		a property of the contract of	(G. Controlled sear	ch of the area or loc	ation					
	D. Parking and securing the	H. Looking for tell	tale signs, footprints	, barking dogs,	etc.							
	E. Locating "warm" vehicles											
Reference(s	Case # (If applicable) Incident #											
	Received Instruction		Competency Demonstrat	ed	How	Remedia	l Training		How			
	When completed, print full name	Demonstrated?	When completed, print		Date	Remediated?						
FTO:					Field Perform Role Play				Field Perform Role Play			
Trainee:					Written Test Verbal Test				Written Test Verbal Test			
Comments	(field will expand automatically)						·					
Additional	Information:											
13.11.02	Part A - Reference Agency P	olicies/Pro	cedures, if applicable (600 char	racters max	imum)				⊠ N/A			

5.13 Patrol Procedures Page **77** of **167**



5.13 Patrol Procedures Page 78 of 167

13.12	DOMESTIC VIOLENCE										
13.12.01	Legal Issues and Officer Duti	es									
	The trainee shall explain the	legal issues	and a law enforcement officer'	s duties in	response to a dom	estic violence situati	ion to minima	lly inclu	de:		
	A. Difference between dom	nestic violer	nce and domestic dispute	(and authority with te	enancy issues	related	to domestic		
	B. Impact of domestic viole	nce on vict	ims, children, and suspects		violence						
	C. Essential elements of Pe	nal Code Se	ctions 13700 and 13519	1	H. Determine if a crime has been committed and if arrest is mandatory						
			on to the victim from abuse	I	•	appropriate docume		•	•		
	(emergency protective order) J. Making appropriate victim's assistance information referrals for medical aid, personal safety, community resources, legal options, and										
	the District Attorney's Office										
	F. Verification and enforcement of active restraining orders and stay-away orders K. Taking temporary custody of firearms										
	orders					, ,					
Reference(s	r):						Case # (If appl	licable)	Incident #		
	Received Instruction		Competency Demonstrate	ed.		Remedia	al Training				
	When completed, print full name	Date	When completed, print full name	Date	How Demonstrated?	When completed, print		Date	How Remediated?		
FTO:					Field Perform				Field Perform		
					Role Play Written Test				Role Play Written Test		
Trainee:					☐ Verbal Test				☐ Verbal Test		
Comments	(field will expand automatically)										
Additional	Information:										
13.12.01	Part A - Reference Agency Po	olicies/Prod	edures, if applicable (600 chare	acters max	imum)				☐ N/A		
	MPD Policy - Domestic Violence										
	MPD Policy - Victim and W	itness Ass	istance; MPD Policy - Proper	ty and Evi	dence						

5.13 Patrol Procedures Page **79** of **167**

Trainee shall explain the legal issues and his/her duties in response to a domestic violence situation to minimally include the above list

Trainee shall explain his/her understanding of his/her obligation to enforce domestic violence offenses

13.12.01 Part B - Agency Training Details (field will expand automatically)

Trainee shall demonstrate comprehension of the above listed policies

13.12.02	Inherent Dangers										
	The trainee shall recognize the inherent dangers to officers who enter the residence of parties involved in a dispute.										
Reference(s):						Case # (If o	applicable)	Incident #		
	Received Instruction		Competency Demonstra	ted	How	Remedia	al Training		How		
	When completed, print full name	Date	When completed, print full name	Date	Demonstrated?	When completed, prin	t full name	Date	Remediated?		
FTO:					Field Perform Role Play				Field Perform Role Play		
Trainee:					☐ Written Test☐ Verbal Test				☐ Written Test☐ Verbal Test		
Comments	Comments (field will expand automatically)										
Additional	Information:										
13.12.02	Part A - Reference Agency Po	olicies/Pro	cedures, if applicable (600 cha	racters ma	ximum)				□ N/A		
	MPD Policy - Domestic Vio	lence									

5.13 Patrol Procedures Page 80 of 167

Trainee shall recognize the inherent dangers to officers who enter the residence of parties involved in a dispute, to minimally include:

13.12.02 Part B - Agency Training Details (field will expand automatically)

Trainee shall demonstrate comprehension of the above listed policy

	a. Involved subjects are already agitated and unstable											
	b. Involved subjects are inside their own homes and have knowledge of, and access to, weapons or items which could be used as weapons against officers											
13.12.03	Separating Parties											
	The trainee shall discuss the	advantages	s and disadvantages of separati	ng parties	in a domestic disput	e and gathering info	rmation fr	om them i	ndividually.			
Reference(s	Reference(s): Case # (If applicable) Incident #											
	Received Instruction Competency Demonstrated How Remedial Training How											
	When completed, print full name	Date	When completed, print full name	Date	Demonstrated?	When completed, print	t full name	Date	Remediated?			
FTO:					Field Perform Role Play				Field Perform Role Play			
					Written Test				Written Test			
Trainee:					☐ Verbal Test				☐ Verbal Test			
Comments	Comments (field will expand automatically)											
Additional	Information:											
13.12.03	Part A - Reference Agency P	olicies/Pro	cedures, if applicable (600 chai	racters max	ximum)				□ N/A			
	MPD Policy - Domestic Vic	olence										
	MPD Policy - Domestic Violence											

5.13 Patrol Procedures Page 81 of 167

13.12.03 Part B - Agency Training Details (field will expand automatically)

Trainee shall demonstrate comprehension of the above listed policy

	- Trainee shall discuss advantages and disadvantages of separating parties in a domestic dispute and gathering information from them individually, to minimally include:													
	a. Separating parties	allows off	ficers to diffuse the situation	ı										
	b. Separating parties	allows off	ficers to get uninfluenced sta	atements										
	c. Separating parties requires more officers to be on scene. Request additional units if needed													
13.12.04	2.04 Differences between Criminal Law and Civil Law The trainee shall explain the differences between criminal and civil law that apply during domestic dispute situations.													
Reference(s): Case # (If applicable) Incident #														
nejerence(s	-			Received Instruction Competency Demonstrated How Remedial Training How										
nejerence(s			Competency Demonstrat	ted	_	Remedia	l Training							
rejerence(s		Date	Competency Demonstrat When completed, print full name	Date	Demonstrated?	Remedia When completed, print		Remediated?						
FTO:	Received Instruction	Date		1	_									
	Received Instruction	Date		1	Demonstrated? Field Perform			Remediated? Field Perform						
FTO: Trainee:	Received Instruction	Date		1	Demonstrated? Field Perform Role Play Written Test			Remediated? Field Perform Role Play Written Test						
FTO: Trainee:	Received Instruction When completed, print full name	Date		1	Demonstrated? Field Perform Role Play Written Test			Remediated? Field Perform Role Play Written Test						
FTO: Trainee:	Received Instruction When completed, print full name	Date		1	Demonstrated? Field Perform Role Play Written Test			Remediated? Field Perform Role Play Written Test						
FTO: Trainee: Comments	Received Instruction When completed, print full name	Date		1	Demonstrated? Field Perform Role Play Written Test			Remediated? Field Perform Role Play Written Test						
FTO: Trainee: Comments	Received Instruction When completed, print full name (field will expand automatically) Information:			Date	Demonstrated? Field Perform Role Play Written Test Verbal Test			Remediated? Field Perform Role Play Written Test						

5.13 Patrol Procedures Page 82 of 167

13.12.04 Part B - Agency Training Details (field will expand automatically)

Trainee shall demonstrate comprehension of the above listed policy

Trainee shall explain the differences between criminal and civil law

13.12.05	Mandatory Custody Arrest								
	The trainee shall discuss the	mandatory	y custody arrest requirements re	elated to do	omestic disputes an	nd domestic violence	situations.		
Reference(s): Case # (If applicable) Incident #									
Received Instruction Competency Demonstrated How Remedial Training									
	Signature	Date	Signature	Date	Demonstrated?	Signature	Date	Remediated?	
FTO:					Field Perform			Field Perform	
					Role Play Written Test			Role Play Written Test	
Trainee:					☐ Verbal Test			☐ Verbal Test	
Comments:									
			T		T				
	Received Instruction		Competency Demonstrat	ed	How	Remedia	al Training	How	
	When completed, print full name	Date	When completed, print full name	Date	Demonstrated?	When completed, print	t full name Date	Remediated?	
FTO:					Field Perform Role Play			Field Perform Role Play	
Trainee:					☐ Written Test☐ Verbal Test			☐ Written Test☐ Verbal Test	
Comments	(field will expand automatically)			1	<u> </u>				

5.13 Patrol Procedures Page 83 of 167

Additional	Information:									
13.12.05	Part A - Reference Agency P	olicies/Pro	cedures, if applicable (600 char	acters max	kimum)				□ N/A	
	MPD Policy - Domestic Vic	olence								
13.12.05	Part B - Agency Training Det	ails (field w	vill expand automatically)							
	- Trainee shall demonstrate comprehension of the above listed policy									
	- Trainee shall discuss his/her obligation to arrest the primary aggressor									
	- Trainee shall discuss the difference between 273.5 PC and 243(e)(1) PC									
13.12.06	Enforcement of Protective C	Orders								
		explain the	e law and procedures relating to	enforcem	ent of active restrai	ning orders, stay-aw	ay orders,	and emer	gency	
	protective orders.						- " (15		T	
Reference(s):						Case # (If o	ipplicable)	Incident #	
	Received Instruction		Competency Demonstrat	ed	How	Remedia	l Training		How	
	When completed, print full name	Date	When completed, print full name	Date	Demonstrated?	When completed, prin	full name	Date	Remediated?	
FTO:					Field Perform Role Play				Field Perform Role Play	
Trainee:					Written Test				Written Test	
					☐ Verbal Test				☐ Verbal Test	
Comments	(field will expand automatically)									

5.13 Patrol Procedures Page **84** of **167**

Additional Information:

13.12.06	Part A - Reference Agency Policies/Procedures, if applicable (600 characters maximum)
	MPD Policy - Domestic Violence
	Monterey Police Department Patrol Procedure - Restraining Order Violations
13.12.06	Part B - Agency Training Details (field will expand automatically)
	- Trainee shall demonstrate comprehension of the above listed policy
	- Trainee shall discuss the process for offering, requesting, serving and enforcing emergency protective orders as they apply to domestic violence cases
	- Trainee shall demonstrate comprehension of the Monterey Police Department Patrol Procedure for Restraining Order Violations

13.12.07	Handling Domestic Violence Incident Given a domestic dispute or domestic violence incident, the trainee shall be able to assess and handle the situation safely and effectively.										
Reference(s	Reference(s): Case # (If applicable) Incident #										
	Received Instruction	Received Instruction Competency Demonstrated How Remedial Training									
	When completed, print full name	Date	When completed, print full name	Date	Demonstrated?	When completed, print	full name	Date	Remediated?		
FTO:					Field Perform				Field Perform		
110.					Role Play				Role Play		
Trainee:					Written Test				Written Test		
Trainee.					☐ Verbal Test				☐ Verbal Test		
Comments	(field will expand automatically)										

5.13 Patrol Procedures Page **85** of **167**

Additional Information: 13.12.07 Part A - Reference Agency Policies/Procedures, if applicable (600 characters maximum) l I N/A MPD Policy - Domestic Violence Monterey Police Department Patrol Procedure - Domestic Violence 273.5PC 13.12.07 Part B - Agency Training Details (field will expand automatically) Trainee shall demonstrate comprehension of the above listed policy Trainee shall assess and handle a domestic dispute or domestic violence incident safely and effectively by following the Monterey Police Department Patrol Procedure for Domestic Violence 13.13 **VICTIMS OF VIOLENT CRIME** 13.13.01 Notification of Victim Assistance The trainee shall examine and explain the California requirements upon law enforcement officers to notify victims of violent crimes and/or their families of the availability of state funds and other assistance (California Government Code). This description shall minimally include: Who is eligible for such aid (GC 13955-13956) C. Whom to contact (GC 13953 and 13957.7) B. The time limitations upon the victim in filing a claim (GC 13952) Case # (If applicable) Incident # Reference(s):

Received Instruction Competency Demonstrated Remedial Training How How **Demonstrated?** Remediated? When completed, print full name Date When completed, print full name Date When completed, print full name Date Field Perform Field Perform FTO: Role Play Role Play Written Test Written Test Trainee: Verbal Test ☐ Verbal Test Comments (field will expand automatically)

5.13 Patrol Procedures Page 86 of 167

Additiona	I Information:	
-----------	----------------	--

13.13.01	1 Part A - Reference Agency Policies/Procedures, if applicable (600 characters maximum)											
13.13.01	Part B - Agency Training Det	ails (field w	rill expand automatically)									
	- Trainee shall expla	ain his/her	understanding of his/her ol	oligation t	o notify victims of	violent crimes and	d/or their f	amilies c	of the availability			
	of state funds and other assistance per the California Government Code.											
	- Trainee shall explain his/her understanding of his/her obligation to provide victims of a crime with a Victims Bill of Rights - Marcy's Law											
	card											
	- Trainee shall phys	ically prov	ide a Victims Bill of Rights - I	Marcy's La	w card to a victim	of a crime						
	Trainee shan phys	ically prov	ide a victims bill of Rights - I	ivial cy 3 Le	iw card to a victin	TOTA CHITIE						
13.13.02	Crimes Against Children											
	_	proper han	ndling of cases of child abuse, n	eglect, or s	exual exploitation o	of children, including	:					
	A. Initial receipt and evalua	ation of info	ormation		D. Follow-up inve	stigative procedures						
	B. Preliminary investigation	n procedure	es			itional support agen	cies (Child I	Protective	Services, Social			
	C. Reporting laws				Services, etc.)							
Reference(s	5):						Case # (If a	pplicable)	Incident #			
	Received Instruction		Competency Demonstrat	hed		Remedia	l Training					
	When completed, print full name	Date	When completed, print full name	Date	How Demonstrated?	When completed, print		Date	How Remediated?			
FTO:					Field Perform Role Play				Field Perform Role Play			
Trainee:					☐ Written Test				Written Test			
	(field will expand automatically)				☐ Verbal Test				☐ Verbal Test			
Comments	утега win ехрапа аасотастсану)											

5.13 Patrol Procedures Page 87 of 167

Additional Information:													
13.13.02	Part A - Reference Agency Po	olicies/Prod	cedures, if applicable (600 char	acters max	rimum)				□ N/A				
	MPD Policy - Child Abuse												
	, ,												
13.13.02	Part B - Agency Training Det												
	- Trainee shall demonstrate comprehension of the above listed policy												
- Trainee shall explain (and demonstrate if incident occurs) the proper handling of cases of child abuse, neglect, or sexual assault of													
children, to include the above listed procedures													
13.13.03	Crimes Against the Elderly												
	The trainee shall explain the	proper han	dling of cases of elder abuse, n	eglect, or s	exual or fiduciary e	xploitation, including	g:						
	A. Initial receipt and evalua	ation of info	ormation		D. Follow-up inves	stigative procedures							
	B. Preliminary investigation	n procedure	es es			itional support agen	cies (Adult	Protective	e Services,				
	C. Reporting laws				Public Guardiar	n, etc)							
Reference(s	;):						Case # (If o	applicable)	Incident #				
	Received Instruction		Competency Demonstrat	ed	U	Remedia	l Training		Have				
	When completed, print full name	Date	When completed, print full name	Date	How Demonstrated?	When completed, print		Date	How Remediated?				
FTO:					Field Perform Role Play				Field Perform Role Play				
Trainee:					Written Test				Written Test				
	(field will assessed asstance ticelly)				☐ Verbal Test				☐ Verbal Test				
Comments	(field will expand automatically)												

5.13 Patrol Procedures Page 88 of 167

Additional	Information:											
13.13.03	Part A - Reference Agency P	olicies/Pro	cedures, if applicable (600 chai	racters max	ximum)				□ N/A			
	MPD Policy - Adult Abuse											
13.13.03	Part B - Agency Training Det	t <mark>ails</mark> (field w	vill expand automatically)									
	- Trainee shall demonstrate comprehension of the above listed policy											
	- Trainee shall explain (and demonstrate if incident occurs) the proper handling of cases of elder abuse, neglect, or sexual or fiduciary exploitation, to include the above listed procedures											
			, , , , , , , , , , , , , , , , , , ,									
13.13.04	.13.04 Confiscating Weapons											
		d discuss th	e legal authorities and procedu	res for the	confiscation and ho	olding of firearms or	other dang	gerous wea	ipons,			
	including:											
	A. Recognizing prohibited vB. Temporary custody of w		bject to confiscation domestic violence incidents			eipt for confiscated and other laws relate		ecation of v	weanons			
		-	ned, possessed, or controlled b		L. Holding time, a	and other laws relate	ed to comis	scation or v	veapons			
			of mental condition (<u>WIC 5150</u>									
Reference(s	5):						Case # (If	applicable)	Incident #			
	Received Instruction When completed, print full name	Date	Competency Demonstrat When completed, print full name	Date	How Demonstrated?	When completed, prin	t full name	Date	How Remediated?			
FTO:					Field Perform Role Play				Field Perform			
Trainee:					Role Play Written Test				Role Play Written Test			
	(field will expand automatically)				☐ Verbal Test				☐ Verbal Test			
Comments	(field will expand automatically)											

5.13 Patrol Procedures Page 89 of 167

Additional Information:

13.13.04	3.04 Part A - Reference Agency Policies/Procedures, if applicable (600 characters maximum)											
	Policy - Mental Illness and	Commitm	ents (Firearms and Other W	eapons)								
	MPD Policy - Property and	l Evidence	(Property Control); MPD Pol	licy - Dom	astic Violence							
	wird rolley - Property and	Evidence	(Property Control), MPD Pol	iicy - Doilli	estic violetice							
13.13.04 Part B - Agency Training Details (field will expand automatically)												
	- Trainee shall dem	onstrate c	omprehension of the above	listed poli	cies							
			•	·								
		-	scuss the legal authorities an MPD policies, to minimally i	-		cation and holding	of firearms of	or othe	er dangerous			
	, ,,,,											
13.14 HATE CRIMES												
13.14.01 Hate Crime Indicators												
	The trainee shall recognize indicators of hate-related crimes including:											
	A. Anti-religious slurs and s	symbols			E. Hate-group syr	nbols						
	B. Slurs regarding gender a	ind/or biolo	ogical sex			lesbian/gay/bi-sexu	al/transgende	r (LGBT) community			
	C. Racist symbols				members							
	D. Racial and ethnic slurs											
Reference(s	·):						Case # (If appli	icable)	Incident #			
	Received Instruction		Competency Demonstrat	ed	How	Remedia	I Training		How			
	When completed, print full name	Date	When completed, print full name	Date	Demonstrated?	When completed, print		Date	Remediated?			
FTO:					Field Perform Role Play				☐ Field Perform☐ Role Play			
Trainee:					Written Test				Written Test			
	(field will expand automatically)				☐ Verbal Test				☐ Verbal Test			
Comments freia win expana automaticany)												

5.13 Patrol Procedures Page 90 of 167

Additional Information:												
13.14.01	Part A - Reference Agency P	olicies/Pro	cedures, if applicable (600 chai	racters max	kimum)				□ N/A			
	MPD Policy - Hate Crimes											
	·											
12 14 01	Don't D. Aconon Training Dat	haila /fialal	ill account acceptantly.									
13.14.01 Part B - Agency Training Details (field will expand automatically)												
- Trainee shall demonstrate comprehension of the above listed policy												
- Keeping the law and MPD policy in mind, the trainee shall recognize indicators of hate-related crimes to include the above list												
	1 0											
13.14.02	Consequences of Hate Crimo	es										
	•		e possible consequences of hat	e crimes in	cluding:							
	A. Psychological effect on v	victim			C. Community div	visiveness						
	B. Denial of basic constitut				-	ation of violence						
							Case # (If o	applicable)	Incident #			
Reference(5):											
	Received Instruction		Competency Demonstrat	ted	How	Remedia	al Training		How			
	When completed, print full name	Date	When completed, print full name	Date	Demonstrated?	When completed, prin	t full name	Date	Remediated?			
FTO:					Field Perform Role Play				Field Perform Role Play			
Trainee:					Written Test				Written Test			
Comments	(field will expand automatically)				☐ Verbal Test				☐ Verbal Test			
Comments	(ficia wiii expana automaticany)											

5.13 Patrol Procedures Page **91** of **167**

Additional	Information:										
13.14.02	Part A - Reference Agency Po	olicies/Pro	cedures, if applicable (600 chai	racters max	rimum)				□ N/A		
	MPD Policy - Hate Crimes										
13.14.02	Part B - Agency Training Deta	ails (field w	rill expand automatically)								
	- Trainee shall demo	onstrate c	omprehension of the above	listed poli	су						
			•	·							
- Trainee shall identify and discuss the possible consequences hate crimes can have not only on the victim but the community. This should											
	minimally include the effects it can have on the victim psychologically causing fear and distrust, divisiveness within the community due to targeted hate crimes, and potential for escalation of violence either from original suspects or retaliatory victims										
	targeteu nate crimes, and	potential	Tot escalation of violence en	ilei iloili (original suspects c	Tetaliatory victii	113				
13.14.03	Enforcement Requirements										
15.14.05	•	explain th	e legislative mandates and age	ncy policy a	nd procedures rela	ted to the enforcem	ent of hate	e crimes.			
	·		0	-7 [7 -				applicable)	Incident #		
Reference(s	s):						()				
	Received Instruction		Competency Demonstrat	ed	How	Remedia	al Training		How		
	When completed, print full name Date When completed, print full name Date		Date	Demonstrated?	When completed, prin	t full name	Date	Remediated?			
FTO:					Field Perform Role Play				Field Perform Role Play		
Tuoinee					Written Test				Written Test		
Trainee:					☐ Verbal Test				☐ Verbal Test		
Comments	(field will expand automatically)										

5.13 Patrol Procedures Page 92 of 167

Additional Information: 13.14.03 Part A - Reference Agency Policies/Procedures, if applicable (600 characters maximum) MPD Policy - Hate Crimes

13.14.03 Part B - Agency Training Details (field will expand automatically)

- Trainee shall demonstrate comprehension of the above listed policy
- Trainee shall identify state laws pertaining to hate crimes, and procedures related to the enforcement of hate crimes per the MPD Hate Crimes policy
- Trainee shall acknowledge the Monterey Police Department maintains a zero tolerance for hate crimes

13.14.04	Handling Hate Crimes The trainee shall recognize and be able to effectively deal with hate crimes motivated by race, ethnicity, religion, biological sex, or sexual orientation.											
Reference(s): Case # (If applicable) Incide												
	Received Instruction		Competency Demonstrated		How	Remedia	Remedial Training		How			
	When completed, print full name	Date	When completed, print full name	Date	Demonstrated?	When completed, prin	t full name	Date	Remediated?			
FTO:					Field Perform				Field Perform			
110.					Role Play				Role Play			
Trainee:					Written Test				Written Test			
Trainee.									☐ Verbal Test			
Comments	(field will expand automatically)											

5.13 Patrol Procedures Page 93 of 167

Additional Information: 13.14.04 Part A - Reference Agency Policies/Procedures, if applicable (600 characters maximum) MPD Policy - Hate Crimes

13.14.04 Part B - Agency Training Details (field will expand automatically)

- Trainee shall demonstrate comprehension of the above policy
- Trainee shall be able to recognize when a hate crime has been committed or a situation has the likelihood of becoming a hate crime
- Trainee shall be able to demonstrate competency by effectively dealing with hate crimes motivated by race, ethnicity, religion, biological sex, or sexual orientation (whether through actual crime investigation or scenario)

13.15	GANG AWARENESS											
13.15.01	Characteristics and Recognizing Gangs The trainee shall discuss the characteristics of gangs and the importance of recognizing gangs in terms of officer safety and the investigation of criminal activity.											
Reference(s): Incident #												
	Received Instruction		Competency Demonstrated		How	Remedia	nedial Training		How			
	When completed, print full name	Date	When completed, print full name	Date	Demonstrated?	When completed, print	full name	Date	Remediated?			
FTO:					Field Perform Role Play				Field Perform Role Play			
Trainee:					☐ Written Test☐ Verbal Test				☐ Written Test☐ Verbal Test			
Comments	(field will expand automatically)											

5.13 Patrol Procedures Page 94 of 167

Additional	Information:										
13.15.01	Part A - Reference Agency Po	olicies/Pro	cedures, if applicable (600 cha	racters max	kimum)				□ N/A		
	MPD Policy - Criminal Orga	anizations									
13.15.01	Part B - Agency Training Det	ails (field w	ill expand automatically)								
		-		listed poli	CV.						
	- Trainee shall demonstrate comprehension of the above listed policy										
	- Trainee shall discuss local gang groups and how local gang activity affects the City of Monterey										
	- Trainee shall demonstrate the ability to recognize gang paraphernalia and crimes related to gang activity										
	- Trainee shall demonstrate the ability to recognize gang paraphernalia and crimes related to gang activity										
13.15.02	Types of Gangs										
13.13.02		es of gangs	which represent concerns for	law enforce	ement, including:						
	A. Street gangs	0 0			C. Prison gangs						
	B. Motorcycle gangs				D. Cult/ritualistic	gangs					
					,		Case # (If a	pplicable)	Incident #		
Reference(s	s):							,,,,,,,,,,,,,,,,,,,,,,,,,,,,,,,,,,,,,,,			
	Received Instruction		Competency Demonstrat	ted	How	Remedia	al Training		How		
	When completed, print full name	Date	When completed, print full name	Date	Demonstrated?	When completed, prin	t full name	Date	Remediated?		
FTO:					Field Perform Role Play				Field Perform Role Play		
Trainee:					☐ Written Test☐ Verbal Test				☐ Written Test ☐ Verbal Test		
Comments	(field will expand automatically)				verbar rest				L verbarrest		

5.13 Patrol Procedures Page **95** of **167**

Additional	Information:											
13.15.02	Part A - Reference Agency P	olicies/Pro	cedures, if applicable (600 cha	racters max	ximum)				□ N/A			
	MPD Policy - Criminal Org	anizations										
13.15.02	Part B - Agency Training Det	ails (field w	vill expand automatically)									
		-	omprehension of the above	listed poli	CV							
- Trainee shall be able to identify types of gangs which represent concern for law enforcement to include, street gangs (Norteno, Sureno, Crips, Bloods, etc.), motorcycle gangs (Hell's Angels, Mongols, etc.), prison gangs (Mexican Mafia, Nuestra Familia, etc.) and cult/ritualistic gangs												
	Crips, Bloods, etc.), motor	cycle gang	s (Heil's Angels, Mongols, et	c.), prison	i gangs (Mexican i	viafia, Nuestra Fan	nilia, etc.)	and cuit/	ritualistic gangs			
13.15.03	Reasons for Gang Members	-	sons for gang membership, inc	luding								
		various rea	sons for gaing membership, inc	_	C Protection/Safe	a+						
	A. Peer pressure B. Common interests				C. Protection/SafeD. Familial and/or	ety generational influe	nce					
	B. Common interests				D. Tarrinar anayor	generational innac		applicable)	Incident #			
Reference(s):						Case # (I)	пррпсавте)	incident #			
	Received Instruction		Competency Demonstrat	ted	How	Remedia	al Training		How			
	When completed, print full name	Date	When completed, print full name	Date	Demonstrated?	When completed, prin	t full name	Date	Remediated?			
FTO:					Field Perform Role Play				Field Perform Role Play			
Trainee:					☐ Written Test☐ Verbal Test				☐ Written Test☐ Verbal Test			
Comments	(field will expand automatically)								verbar rest			
	, ,,											

5.13 Patrol Procedures Page **96** of **167**

Additional	Information:										
13.15.03	Part A - Reference Agency Po	olicies/Prod	cedures, if applicable (600 chai	racters max	kimum)				□ N/A		
	MPD Policy - Criminal Orga	anizations									
	in 2 i oney cimma orga	a2a									
13.15.03	Part B - Agency Training Det	ails (field w	ill expand automatically)								
- Trainee shall demonstrate comprehension of the above listed policy											
	- Trainee shall discuss the various reasons people join gangs, to include the above list										
13.15.04	Common Characteristics of C	Gangs									
	The trainee shall discuss char	racteristics	that are common to most gang	s, including	g:						
	A. Cohesiveness				C. Rivalries						
	B. Code of silence				D. Revenge						
							Case # /If /	applicable)	Incident #		
Reference(5):						cuse ii (ij t	аррпеавісу	moldene n		
	Received Instruction		Competency Demonstrat	ed	How	Remedia	al Training		How		
	When completed, print full name	Date	When completed, print full name	Date	Demonstrated?	When completed, prin	t full name	Date	Remediated?		
FTO:					Field Perform Role Play				Field Perform Role Play		
Tuelines					Written Test				Written Test		
Trainee:					☐ Verbal Test				☐ Verbal Test		
Comments	(field will expand automatically)										

5.13 Patrol Procedures Page 97 of 167

Additional	Additional Information:											
13.15.04	Part A - Reference Agency Po	olicies/Proc	edures, if applicable (600 char	acters max	imum)				□ N/A			
	MPD Policy - Criminal Orga	anizations										
13.15.04	Part R - Agency Training Deta	ails (field w	ill expand automatically)									
15.15.04												
- Trainee shall demonstrate comprehension of the above listed policy												
- Trainee shall be able to identify characteristics that are common to most gangs, to minimally include the above list												
13.15.05	Methods Gangs Use to Distir	nguish Ther	nselves									
	The trainee shall indentify me	ethods that	gangs use to distinguish their i	members fr	om members of ot	her gangs, including	:					
	A. Tattoos			(C. Use of moniker	S						
	B. Attire and accessories			ı	D. Use of hand sig	ns						
Reference(s):						Case # (If a	pplicable)	Incident #			
	Received Instruction		Competency Demonstrat	- d		Domodis	l Training					
	When completed, print full name	Date	When completed, print full name	Date	How Demonstrated?	When completed, print		Date	How Remediated?			
FTO:					Field Perform Role Play				Field Perform Role Play			
Tuoinee					Written Test				Written Test			
Trainee:	(6.11. 11)				☐ Verbal Test				☐ Verbal Test			
Comments	(field will expand automatically)											

5.13 Patrol Procedures Page 98 of 167

Additional Information:

d.

13.15.05	Part A -	Reference Agency Policies/Procedures, if applicable (600 characters maximum)	□ N/A							
	MPD P	olicy - Criminal Organizations								
13.15.05	Part B -	Agency Training Details (field will expand automatically)								
	- Traine	rainee shall demonstrate comprehension of the above listed policy								
	- Traine	ee shall demonstrate ability to recognize methods that gangs use to distinguish their members from members of other gangs, to recognize methods that gangs use to distinguish their members from members of other gangs, to recognize methods that gangs use to distinguish their members from members of other gangs, to recognize methods that gangs use to distinguish their members from members of other gangs, to recognize methods that gangs use to distinguish their members from members of other gangs, to recognize methods that gangs use to distinguish their members from members of other gangs.	minimally							
	a.	Tattoos - Numbers such as 13 or 14								
	b.	Attire and accessories - Designated colors such as blue or red. Accessories such as bandanas matching their gang color								
	C.	Use of monikers - Street names assigned to members such as "Lil' Trouble"								

Use of hand signs - Gangs will create a group specific hand sign (generally performed with finger manipulation to create letter(s))

5.13 Patrol Procedures Page 99 of 167

13.15.06 Gang Graffiti									
	The trainee shall indentify gang graffiti factors significant to law enforcement, including:								
	A. Identifying individuals and/or a specific gang C. Indications of pending and/or past gang conflicts								
	B. Indentifying gang boundaries								
. 52. 5									
Reference(s):						Case # (If applicable)		Incident #	
	Received Instruction		Competency Demonstrated		How	Remedial Training		How	
i	When completed, print full name	Date	When completed, print full name	Date	Demonstrated?	When completed, print	t full name Date	Remediated?	
FTO:					Field Perform			Field Perform	
		 		<u> </u>	Role Play Written Test			Role Play Written Test	
Trainee:					☐ Verbal Test			☐ Verbal Test	
Comments (field will expand automatically)									
Additional Information:									
13.15.06	Part A - Reference Agency Policies/Procedures, if applicable (600 characters maximum)								
	MPD Policy - Criminal Organizations								
	,								
13.15.06	13.15.06 Part B - Agency Training Details (field will expand automatically)								
	- Trainee shall demonstrate comprehension of the above listed policy								
	- Trainee shall discuss the importance of documenting and thoroughly investigating gang graffiti. He/she shall identify gang graffiti factors								
	significant to law enforcement, to minimally include the above list								

5.13 Patrol Procedures Page **100** of **167**

13.15.07	The trainee shall discuss types of criminal activities commonly engaged in by gangs, including:									
	A. Sale and use of narcoticsB. Crimes involving physical	violonco			C. Auto thefts andD. Other theft-relations	I vehicle burglaries				
	B. Crimes involving physical	violetice			D. Other there les	ateu crimes	T			
Reference(s	s):						Case # (If applicab	ole) Incident #		
	Received Instruction		Competency Demonstrat	ed	How	Remedia	al Training	How		
	When completed, print full name	Date	When completed, print full name	Date	Demonstrated?	When completed, prin	t full name Dat			
FTO:					Field Perform Role Play			Field Perform Role Play		
Trainee:	□ Written Test □ Written Test									
	Comments (field will expand automatically) Additional Information:									
13.15.07	Part A - Reference Agency Pol	icies/Proc	edures, if applicable (600 char	acters max	ximum)			□ N/A		
	MPD Policy - Criminal Organ	nizations								
12.15.07	Port D. Acoust Training Date:	la (field	ill average average stiggetter)							
13.15.07	13.15.07 Part B - Agency Training Details (field will expand automatically) - Trainee shall demonstrate comprehension of the above listed policy									
	 Trainee shall recognize the types of criminal activities commonly engaged in by gangs and discuss how these criminal activities impact the City of Monterey 									

5.13 Patrol Procedures Page **101** of **167**

13.15.08	Reducing Gang Activity										
	The trainee shall explain law	enforcemen	nt methods used to reduce gar	ng activity, i	ncluding:						
	A. Identifying gang activity				D. When gang me	mbers are arrested,	requesting the distri	ct attorney seek			
	B. Coordination with allied	agencies					Street Terrorism Enf	orcement and			
	C. Reduction of the opport	unity for crir	minal activities		Prevention Act	(<u>PC 186.22</u>)					
							Case # (If applicable)	Incident #			
Reference(s	5):						Case # (I) applicable)	medent #			
	Received Instruction		Competency Demonstrat	ed	How	Remedia	ll Training	How			
	When completed, print full name	Date	When completed, print full name	Date	Demonstrated?	When completed, print	full name Date	Remediated?			
FTO:					Field Perform Role Play			Field Perform Role Play			
				Written Test			Written Test				
Trainee:	☐ Verbal Test ☐ Verbal Test										
Comments	nents (field will expand automatically)										
Additional	Information:										
13.15.08	Part A - Reference Agency P	olicies/Proc	edures, if applicable (600 char	racters max	rimum)			□ N/A			
	MPD Policy - Criminal Orga	anizations									
	, 0										
13.15.08	Part B - Agency Training Det	ails (field wi	ll expand automatically)								
	- Trainee shall demo	onstrate co	mprehension of the above	listed poli	су						
	- Trainee shall recognize and explain methods law enforcement uses to reduce gang activity and methods he/she can use to benefit the										
	city of Monterey specifica	ily									
	- Trainee shall unde	rstand the	elements of 186.22(a), 186	.22(h), and	d 186.22(d)						
	Trainee Shan ande	instanta tine	elements of 100.22(a), 100	.22(5), and	a 100.22(a)						

5.13 Patrol Procedures Page 102 of 167

13.16	MISSING PERSONS									
13.16.01	Requirements for Handling I The trainee shall review and persons, adult and juvenile.	_	sons te law (including statutory repo	orting requi	rements) and the ag	gency's policies and	procedures fo	r hand	ling missing	
Reference(s): Penal Codes <u>784.5</u> , <u>14205(a)</u> -	- <u>(c)</u> , <u>14206</u> , a	and <u>14207(a)–(c)</u>				Case # (If appl	icable)	Incident #	
	Received Instruction		Competency Demonstrat	ted	How	Remedia	al Training		How	
	When completed, print full name	Date	When completed, print full name	Date	Demonstrated?	When completed, print	t full name	Date	Remediated?	
FTO:					Field Perform Role Play				Field Perform Role Play	
Trainee:					Written Test				Written Test	
Comments	(field will expand automatically)				☐ Verbal Test				☐ Verbal Test	
Additional	Information:									
13.16.01	Part A - Reference Agency Pe	olicies/Prod	cedures, if applicable (600 char	racters max	ximum)				□ N/A	
	MPD Policy - Missing Person	ons								
13.16.01	Part B - Agency Training Deta	ails (field w	ill expand automatically)							
13.10.01		-		listed poli	C) /					
	- ITalliee Silali delli	onstrate C	omprehension of the above	iisteu poii	Су					
	- Trainee shall understand his/her obligation to accept a missing person report from anyone, through any reporting method (in person,									
	over the phone, etc.) per Penal Code 14211									
	- Trainee shall demonstrate his/her understanding of MPD procedure for handling missing persons, both adult and juvenile as instructed in the MPD Missing Persons policy									

5.13 Patrol Procedures Page 103 of 167

13.16.02	The trainee shall explain the agency's policy regarding search procedures for missing persons.									
Reference(s	5):						Case # (If ap	oplicable)	Incident #	
	Received Instructi	on	Competency Demonstrat	ed	How	Remedia	l Training		How	
	When completed, print full name	Date	When completed, print full name	Date	Demonstrated?	When completed, print	full name	Date	Remediated?	
FTO:					Field Perform Role Play				Field Perform Role Play	
Trainee:					☐ Written Test☐ Verbal Test				☐ Written Test☐ Verbal Test	
Comments	(field will expand automaticall	<i>'</i>)								
Additional Information:										
13.16.02	Part A - Reference Agency Policies/Procedures, if applicable (600 characters maximum)									
	MPD Policy - Missing Pe	rsons								
13.16.02	Part B - Agency Training D	etails (field w	vill expand automatically)							
	- Trainee shall de	monstrate c	omprehension of the above	listed poli	су					
	- Trainee shall dis	cuss MPD p	rocedures regarding searchir	ng for miss	ing persons, to m	inimally include:				
	a. Immediate security check of family residence to confirm child/person is not hiding									
	b. Need for greater resources if missing person is a minor, dependent adult or at risk									
	c. Organized canv	s search of	last known location (if disapp	oearance v	was within a short	time frame)				

5.13 Patrol Procedures Page **104** of **167**

13.16.03	The trainee shall explain the reasons for making a thorough search of a "missing" child's home and nearby area at the outset of the investigation.									
Reference(s	;):						Case # (If a	pplicable)	Incident #	
	Received Instruction		Competency Demonstrat	ed	How	Remedia	l Training		How	
	When completed, print full name	Date	When completed, print full name	Date	Demonstrated?	When completed, print	When completed, print full name Date		Remediated?	
FTO:					Field Perform Role Play				Field Perform Role Play	
Trainee:					☐ Written Test☐ Verbal Test				☐ Written Test☐ Verbal Test	
Comments	(field will expand automatically)								<u>'</u>	
Additional Information:										
13.16.03	Part A - Reference Agency Policies/Procedures, if applicable (600 characters maximum)									
	MPD Policy - Missing Perso	ns								
13.16.03	Part B - Agency Training Deta	ils (field wil	l expand automatically)							
	- Trainee shall demo	nstrate co	mprehension of the above	listed poli	су					
	- Trainee shall explai	n the reas	ons for making a thorough	search of	a "missing" child's	home and nearby	area at th	e onset	of the	
	investigation, to minimally	include:								
	a. Child could be hidir	ng or have	fallen asleep in an unknow	n location	within the resider	nce				
	b. Child could have le	ft the resid	dence without permission b	ut is still v	vithin the property	y or with familiar p	eople (ne	ighbors)	in the nearby	

5.13 Patrol Procedures Page **105** of **167**

13.16.04	Amber Alert									
	The trainee shall review and	explain the	e criteria and initiation process f	or an Amb	er Alert.					
Reference(s	s):						Case # (If	applicable)	Incident #	
	Received Instruction	Date	Competency Demonstrat		How Demonstrated?		al Training	Date	How Remediated?	
	Signature	Date	Signature	Date	Field Perform	Signature		Date	Field Perform	
FTO:					Role Play				Role Play	
Trainee:					☐ Written Test ☐ Verbal Test				Written Test Verbal Test	
Comments					verbal rest				☐ Verbal Test	
Comments	•									
	Received Instruction	Data	Competency Demonstrat	1	How Demonstrated?		al Training	Data	How Remediated?	
	When completed, print full name	Date	When completed, print full name	Date	Field Perform	When completed, prin	t ruii name	Date	Field Perform	
FTO:					Role Play				Role Play	
Trainee:					☐ Written Test☐ Verbal Test				☐ Written Test☐ Verbal Test	
Commonts	(field will expand automatically)				☐ Verbal Test				☐ Verbal Test	
Comments	(пена will ехрапа айсотастсану)									
Additional	Information:									
Additional	information:									
13.16.04	Part A - Reference Agency P	olicies/Pro	cedures, if applicable (600 char	acters max	kimum)				☐ N/A	
	MPD Policy - Missing Persons									
MPD Policy - Public Alerts										

5.13 Patrol Procedures Page **106** of **167**

13.16.04	Part B	- Agency Training Details (field will expand automatically)									
	-	Trainee shall demonstrate comprehension of the above listed policies									
	-	Trainee shall understand that the following conditions must be met before activation of an Amber Alert (Government Code 8594(a)):									
	a.	A Child has been abducted or taken by anyone, including but not limited to a custodial parent or guardian									
	b.	The victim is 17 years of age or younger, or has a proven mental or physical disability									
	C.	The victim is in imminent danger of serious injury or death									
	d.	There is information available that, if provided to the public, could assist in the child's safe recovery									
	-	Trainee shall demonstrate understanding that the supervisor in charge will ensure the procedure for the Amber Alert is completed									
13.16.05	Handli	ng a Missing Parson Insident									
13.10.03	Given a	andling a Missing Person Incident involving a missing person, the trainee shall follow any statutory requirements and properly apply the agency's policies and procedures in porting the situation and, if necessary, initiating search procedures.									

Case # (If applicable) Incident # Reference(s): **Remedial Training Received Instruction Competency Demonstrated** How How **Demonstrated?** Remediated? When completed, print full name Date When completed, print full name Date When completed, print full name Date Field Perform Field Perform FTO: Role Play ☐ Role Play Written Test Written Test Trainee: ☐ Verbal Test ☐ Verbal Test Comments (field will expand automatically)

5.13 Patrol Procedures Page 107 of 167

Additional Information: N/A 13.16.05 Part A - Reference Agency Policies/Procedures, if applicable (600 characters maximum) MPD Policy - Missing Persons 13.16.05 Part B - Agency Training Details (field will expand automatically) Trainee shall demonstrate comprehension of the above listed policy Trainee shall properly handle a missing person investigation following all statutory requirements and MPD policy. Trainee shall properly initiate search procedures 13.17 **FIRES** 13.17.01 **Types of Fires** The trainee shall identify the following types of fires and the best methods to deal with each: A. Dry combustibles C. Electrical B. Flammable liquids D. Combustible metals Case # (If applicable) Incident # Reference(s): Received Instruction **Competency Demonstrated Remedial Training** How How **Demonstrated?** Remediated? When completed, print full name Date When completed, print full name Date When completed, print full name Date Field Perform Field Perform FTO: Role Play Role Play ☐ Written Test ☐ Written Test Trainee: Verbal Test Verbal Test Comments (field will expand automatically)

5.13 Patrol Procedures Page 108 of 167

Additional	Information:								
13.17.01	Part A - Reference Agency P	olicies/Pro	cedures, if applicable (600 char	acters max	kimum)				⊠ N/A
13.17.01	Part B - Agency Training Det	ails (field w	vill expand automatically)						
		-	ove listed types of fires and I	nest meth	ods to deal with e	each			
		gnize that,	unless public life is immedia				e at scene	security	and allow the
13.17.02	Initial Steps at a Building Fir The trainee shall identify and		e initial steps to be taken when	confronte	d with a fire in a bui	ilding. These steps sl	nall minima	ally include	2:
	A. Request for the fire dep	artment			D. Isolation of the	immediate area			
	•		ment assistance if needed		E. Establishment	of a perimeter for cr	owd contr	ol	
	C. Immediate evacuation of	f any occup	pants						
Reference(s	5):						Case # (If o	applicable)	Incident #
	Received Instruction		Competency Demonstrat	ed	How	Remedia	al Training		How
	When completed, print full name	Date	When completed, print full name	Date	Demonstrated?	When completed, prin	t full name	Date	Remediated?
FTO:					Field Perform Role Play				Field Perform Role Play
Trainee:					☐ Written Test☐ Verbal Test				☐ Written Test☐ Verbal Test
Comments	(field will expand automatically)								

5.13 Patrol Procedures Page 109 of 167

Additional	Information:									
13.17.02	Part A - Reference Agency P	olicies/Pro	cedures, if applicable (600 char	acters max	imum)					□ N/A
	MPD Policy - Arson and Su	ıspicious F	ire Investigations							
	·	·	-							
13.17.02	Part B - Agency Training Det	ails (field w	vill evnand automatically)							
13.17.02		-		المصامعات						
	- Trainee shall dem	onstrate c	omprehension of the above	listea poli	СУ					
	- Trainee shall discu	uss the init	ial steps to be taken when c	onfronted	with a fire i	n a build	ding, to minimall	y include	the above	e list
13.17.03	13.17.03 Search for Victims									
	The trainee shall identify and discuss the best methods of conducting a safe and effective search for victims in a burning building.									
Reference(5):							Case # (If	applicable)	Incident #
	Received Instruction		Compotoncy Domonstrat	od			Pamadia	l Training		
	When completed, print full name	Date	Competency Demonstrat When completed, print full name	Date	How Demonstra	ted?	When completed, print		Date	How Remediated?
FTO:					Field Per					Field Perform
-					Role Play Written 1					Role Play Written Test
Trainee:					☐ Verbal Te	est				☐ Verbal Test
Comments	(field will expand automatically)									
Additional	Information:									
13.17.03	Part A - Reference Agency P	olicies/Pro	cedures, if applicable (600 chai	acters max	imum)					⊠ N/A

5.13 Patrol Procedures Page 110 of 167

13.17.03	Part B - Agenc	y Training Details	(field will ex	pand automatically)
----------	----------------	--------------------	----------------	---------------------

- Trainee shall understand his/her obligation to protect and save lives threatened by imminent great bodily injury or death
- Trainee shall also understand his/her training and equipment limitations. Trainee shall do everything possible to protect life and assist the Monterey Fire Department without putting him/herself at excessive risk of great bodily injury or death

13.17.04									
	The trainee shall recognize signs	that indica	ate a burning building is unsa	afe to ente	·				
Reference(s	5):						Case # (If a	pplicable)	Incident #
	Received Instruction		Competency Demonstrate	ed	How	Remedia	l Training		How
	When completed, print full name	Date	When completed, print full name	Date	Demonstrated?	When completed, print	full name	Date	Remediated?
FTO:					Field Perform				Field Perform
					Role Play Written Test				Role Play Written Test
Trainee:					☐ Verbal Test				☐ Verbal Test
Comments	(field will expand automatically)	-							
Additional	Information:								
13.17.04	Part A - Reference Agency Polici	ies/Proced	ures, if applicable (600 char	acters max	imum)				⊠ N/A
									_
13.17.04 Part B - Agency Training Details (field will expand automatically)									
	- Trainee shall recognize signs that indicate a burning building is unsafe to enter such as: engulfed in flames, billowing smoke, collapsed structure, etc.								

5.13 Patrol Procedures Page 111 of 167

13.17.05	Handling a Fire Incident Given a scenario or an actual incident involving fire, the trainee shall perform all the necessary steps to safely and effectively manage the incident.										
Reference(s	s):							Case # (If o	applicable)	Incident #	
		Received Instruction		Competency Demonstrat	ed	How	Remedia	al Training		How	
	When co	ompleted, print full name	Date	When completed, print full name	Date	Demonstrated?	When completed, print full name Date		Remediated?		
FTO:						Field Perform Role Play				Field Perform Role Play	
Trainee:						☐ Written Test☐ Verbal Test				☐ Written Test☐ Verbal Test	
	Comments (field will expand automatically) dditional Information:										
Additional											
13.17.05	5 Part A - Reference Agency Policies/Procedures, if applicable (600 characters maximum)										
	IVIPD P	olicy - Arson and Su	spicious F	ire investigations							
13.17.05	Part B -	Agency Training Deta	ails (field w	ill expand automatically)							
	-	Trainee shall demo	onstrate c	omprehension of the above	listed poli	су					
	-	Trainee shall perfo	orm all the	necessary steps to safely ar	nd effectiv	ely manage a fire	incident, to minim	ally includ	de:		
	a.	Notification of Mo	nterey Fir	e Department							
	b.	Checking for victin	าร								
	c. Performing scene security and perimeter control										
	d. Proper documentation and cooperation with the Monterey Fire Department										
	e.	If Arson is suspect	ed, notific	ation of the on-duty Watch	Command	er who will notify	the MPD Investiga	ations Sup	ervisor		

5.13 Patrol Procedures Page 112 of 167

12.10	LIAZADDOLIS OCCUPRENC	TC/N/AIO	D DICACTEDS								
13.18		Required explain the	responsibilities and actions responsibilities and actions respill – including the Incident Co	•				ous mate	rial incident,		
Reference(s):						Case # (If app	plicable)	Incident #		
	Received Instruction		Competency Demonstrat	ted	How	Remedia	al Training		How		
	When completed, print full name	Date	When completed, print full name	Date	Demonstrated?	When completed, print	t full name	Date	Remediated?		
FTO:					Field Perform				Field Perform		
					Role Play Written Test				Role Play Written Test		
Trainee:					☐ Verbal Test				Verbal Test		
Additional	Additional Information: 13.18.01 Part A - Reference Agency Policies/Procedures, if applicable (600 characters maximum) Monterey Police Department Patrol Procedures - Critical Incidents / High Profile Cases MPD Policy - Aircraft Accidents; MPD Policy - Hazardous Material Response										
13.18.01	Part B - Agency Training Det	ails (field w	ill expand automatically)								
	- Trainee shall demo	onstrate c	omprehension of the above	listed MPI	D Patrol Procedur	e and policies					
	- Trainee shall explain disaster, or chemical spill of		ponsibilities and actions req hin the City of Monterey	uired of th	e MPD when a ha	azardous material i	incident, dis	saster, p	otential		
	- Trainee shall expla	ain the loc	ation of, and functions of, th	e Monter	ey Emergency Op	eration Center					

5.13 Patrol Procedures Page 113 of 167

13.18.02	The trainee shall review and explain the agency's policy and procedures on hazardous materials, substances, or chemical spills/leaks (HAZMAT).												
Reference(s	·):						Case # (If a	pplicable)	Incident #				
	Received Instruction		Competency Demonstrat	ed	How	Remedia	al Training		How				
FTO:	When completed, print full name	Date	When completed, print full name	Date	Demonstrated? Field Perform Role Play	When completed, prin	t full name	Date	Remediated? Field Perform Role Play				
Trainee:					☐ Written Test☐ Verbal Test				☐ Written Test☐ Verbal Test				
Comments	(field will expand automatically)												
Additional	Information:												
13.18.02	Part A - Reference Agency Po	olicies/Pro	cedures, if applicable (600 chai	racters max	kimum)				□ N/A				
	MPD Policy - Hazardous M	aterial Re	sponse										
13.18.02	Part B - Agency Training Deta	ails (field w	ill expand automatically)										
	- Trainee shall demonstrate comprehension of the above policy												
	- Trainee shall review and explain MPD policy (MPD Policy - Hazardous Material Response) and procedures (4060 - Attachments) on hazardous materials, substances, or chemical spills/leaks (HAZMAT)												

5.13 Patrol Procedures Page **114** of **167**

13.18.03	The trainee shall explain the responsibilities and considerations of first responders to a hazardous materials incident, including: A. Recognition C. Notification of proper authorities B. Safety/Isolation/Area containment D. Basic first responder limitations												
	<u> </u>	intairinterit			D. Basic Hist respo		Case # (If a	pplicable)	Incident #				
Reference(s):													
	Received Instruction		Competency Demonstrat	ed	How	Remedia	al Training		How				
	When completed, print full name	Date	When completed, print full name	Date	Demonstrated?	When completed, prin	t full name	Date	Remediated?				
FTO:					Field Perform				Field Perform				
Trainee:	Role Play												
	Comments (field will expand automatically) Additional Information:												
13.18.03	Part A - Reference Agency Po	olicies/Proc	edures, if applicable (600 char	acters max	rimum)				□ N/A				
	MPD Policy - Hazardous M	aterial Res	sponse										
13.18.03	Part B - Agency Training Det	ails (field w	ill evnand automatically)										
13.18.03 Part B - Agency Training Details (field will expand automatically) - Trainee shall demonstrate comprehension of the above listed policy													
	- Trainee shall explain the responsibilities, considerations and limitations of first responders to a hazardous materials incident, to minimally include the above list												

5.13 Patrol Procedures Page 115 of 167

13.18.04	Major Accident/Disaster Scott The trainee shall identify and		e initial responsibilities of the f	irst unit to	arrive at a major ve	hicle accident or oth	ner disaster scene. Th	iese					
	responsibilities shall minima	•	•		•								
	A. Requesting needed assi	stance and	equipment		F. Advising addition	onal units of potenti	al hazards (e.g., large	e roadway spills,					
	B. Providing for emergence	y medical ai	d		wind direction	of fumes/ gases, etc	:.)						
	C. Undertaking immediate	coordinatio	on with appropriate outside age	encies	, ,	admitting only auth	norized personnel						
	D. Establishing a secure pe	rimeter			H. Dealing with th	e media							
	E. Establishing safe ingress	and egress	corridors										
Reference(s):						Case # (If applicable)	Incident #					
	Received Instruction Competency Demonstrated How Remedial Training How												
	When completed, print full name Date When completed, print full name Date Demonstrated? When completed, print full name Date Demonstrated? When completed, print full name Date Demonstrated?												
FTO:					Field Perform Role Play			Field Perform Role Play					
Trainee:					Written Test			Written Test					
	(6.1.1.1.1.1.1.1.1.1.1.1.1.1.1.1.1.1.1.1				☐ Verbal Test			☐ Verbal Test					
	Comments (field will expand automatically)												
Additional	Information:												
13.18.04	Part A - Reference Agency P	olicies/Pro	cedures, if applicable (600 cha	racters max	kimum)			□ N/A					
	MPD Policy - Aircraft Acci	dents: MP[D Policy - Hazardous Materia	ıl Respons	e								
	•	·	,	·									
	Monterey Police Departm	ent Patrol	Procedures - Critical Incider	its / High F	Profile Cases								
13.18.04	3.04 Part B - Agency Training Details (field will expand automatically)												
	- Trainee shall demonstrate comprehension of the above listed policies and MPD Patrol Procedure												
	- Trainee shall iden scene, to minimally include	•	plain his/her initial responsi ve list	bilities as t	the first unit to ar	rive at a major veh	nicle accident or otl	ner disaster					

5.13 Patrol Procedures Page **116** of **167**

13.18.05	.05 Unusual Occurrences										
13.10.03	The trainee shall discuss proced	dures to h	se used when confronted with	other unus	ual or hazardous oc	currences These or	ccurrences sh	nall minin	mally include:		
	•	Jui C3 to b	e asea when comfonted with			currences. mese oc	,currences sir		nany merade.		
	A. Downed electrical wires				F. Chemical spills						
	B. Malfunctioning traffic signs	als		(G. Conditions caused by inclement weather such as fog, snow, ice, flooding, and mud slides						
	C. Roadway hazards			1	_	nts requiring police i	intorvontion				
	D. Damaged fire hydrants			ı	•	oan Interface fires	ntervention				
	E. Gas leaks			'	. Wilderness-Orb	all litterface fires					
Reference(s	;):						Case # (If app	plicable)	Incident #		
	Received Instruction Competency Demonstrated How Remedial Training How										
	When completed, print full name	Date	When completed, print full name	Date	Demonstrated?	When completed, prin		Date	Remediated?		
FTO:					Field Perform			l	Field Perform		
					Role Play Written Test				Role Play Written Test		
Trainee:					☐ Verbal Test				☐ Verbal Test		
	(field will expand automatically)										
Additional	Information:										
13.18.05	Part A - Reference Agency Poli	cies/Proc	edures, if applicable (600 char	acters max	imum)				☐ N/A		
	MPD Policy - Hazardous Mat	terial Res	ponse								
	MPD Policy - Operational Ag	roomont	s/Protocols/Procodures/MC	NIc/Earm	(Attachments: N	AOLINDS Montor	rov 1001 DC	384 840I	1.00/10/02\		
	Wil D I Olicy - Operational Ag	reement	syl rotocolsyl roceduresylvic	703/1011113	(Attachments: W	100 NI 3 - Monte	ey 1331, r o	JIVI IVIOC	3 03/10/03/		
13.18.05	5 Part B - Agency Training Details (field will expand automatically)										
	- Trainee shall demonstrate comprehension of the above listed policies and attachments										
	- Trainee shall demon	istrate co	imprenension of the above i	isteu poiit	les and attachme	:1105					
	- Trainee shall discuss	procedu	ures to be used when confro	nted with	the above listed (unusual and hazar	dous occurr	rences			

5.13 Patrol Procedures Page **117** of **167**

13.18.06	18.06 Handling of Hazardous Occurrence/Major Disaster											
	Given a simulated or actual h responsibilities and actions in		occurrence, chemical spill, majo d effective manner.	r disaster, o	or potential disaster	, the trainee shall as	ssess and perform a	all necessary				
Reference(s	5):						Case # (If applicable)) Incident #				
	Received Instruction		Competency Demonstrat	ed	How	Remedia	al Training	How				
	When completed, print full name	Date	When completed, print full name	Date	Demonstrated?	When completed, print	t full name Date	Remediated?				
FTO:					Field Perform	1		Field Perform				
					Role Play Written Test			Role Play Written Test				
Trainee:					☐ Verbal Test			☐ Verbal Test				
Comments	(field will expand automatically)											
Additional	Information:											
13.18.06	Part A - Reference Agency Po	olicies/Proc	cedures, if applicable (600 char	acters max	imum)			□ N/A				
	MPD Policy - Aircraft Accid	lents; MP[O Policy - Hazardous Materia	l Response	е							
	Monterey Police Departme	ent Patrol	Procedures - Critical Inciden	ts / High P	Profile Cases							
13.18.06	Part B - Agency Training Deta	ails (field w	ill expand automatically)									
	- Trainee shall demonstrate comprehension of the above listed policies and MPD patrol procedure											
	- Trainee shall asses	s and perf	form all necessary responsib	ilities and	actions in relation	to a simulated or	actual disaster ir	icident (following				

5.13 Patrol Procedures Page **118** of **167**

13.19	BOMBS/EXPLOSIVE DEVICE	CES											
13.19.01	Agency Policy and Procedure	es											
	The trainee shall review and	explain the	agency's policy and procedure	s for handl	ing explosives.								
Reference(s):						Case # (If a	applicable)	Incident #				
	Received Instruction When completed, print full name	Date	Competency Demonstrate When completed, print full name	1	How Demonstrated?		Remedial Training When completed, print full name Date		How Remediated?				
	when completed, print full name	Date	when completed, print full name	Date	Field Perform	when completed, print	t ruii name	Date	Field Perform				
FTO:					Role Play				Role Play				
Trainee:	: Written Test												
Comments	nts (field will expand automatically)												
Additional	Information:												
13.19.01	Part A - Reference Agency Po	olicies/Pro	cedures, if applicable (600 cha	racters max	kimum)				□ N/A				
	MPD Policy - Response to	Bomb Call	S										
	MPD Policy - Property and	Evidence	(Explosives)										
13.19.01	3.19.01 Part B - Agency Training Details (field will expand automatically)												
	- Trainee shall demonstrate comprehension of the above listed policies												
	- Trainee shall discuss his/her understanding of MPD policy and procedures for handling explosives												

5.13 Patrol Procedures Page 119 of 167

13.19.02	Tactical Considerations The trainee shall explain tactic include:	al consider	rations upon arrival at the scer	ne of a susp	pected or actual exp	losive device. These	considerations	s shall	minimally				
	A. Hazards of using the police	e radio and	d/or cellular phone	ſ	D. Evacuation of ci	ivilian personnel							
	B. Request for technician or		•	-		more than one expl	osive device						
	C. Isolation of the device and	· ·	Aranamee Disposar (E.O.D)		2. Tossibility that i	nore than one expir	osive device						
	c. Isolation of the device and	T the area											
Reference(s	;):						Case # (If applied	able)	Incident #				
	Received Instruction	Remedia	al Training		How								
	When completed, print full name	Date	When completed, print full name	Date	Demonstrated?	When completed, print	full name D	ate	Remediated?				
FTO:	,				Field Perform Role Play				Field Perform Role Play				
					Written Test				Written Test				
Trainee:													
Comments	(field will expand automatically)												
Additional	Information:												
13.19.02	Part A - Reference Agency Pol	icies/Proce	edures, if applicable (600 char	acters max	imum)				□ N/A				
	MPD Policy - Response to Bo	omb Calls											
	, .,												
13.19.02	Part B - Agency Training Detai	ls (field wil	ll expand automatically)										
10.13.01		-											
	- Trainee shall demonstrate comprehension of the above listed policy												
	- Trainee shall explain tactical considerations upon his/her arrival to a suspected explosive device, to minimally include the above list												
	- If there is one explo	sive devic	ce, he/she should treat the s	scene as if	there are multiple	e devices							

5.13 Patrol Procedures Page 120 of 167

13.19.03	Handling of Bomb Scene Given a simulated or actual bomb scene, the trainee shall assess and perform all necessary responsibilities and actions in a safe and effective manner.											
Reference(s	5):						Case # (If applicable) Incident #				
	Received Instruction When completed, print full name	Date	Competency Demonstrat When completed, print full name	ed Date	How Demonstrated?	Remedia When completed, prin	al Training	How Remediated?				
FTO:	when completed, print full name	Date	when completed, print full hame	Date	Field Perform Role Play	when completed, prin	t full name Date	Field Perform Role Play				
Trainee:					☐ Written Test☐ Verbal Test			☐ Written Test☐ Verbal Test				
Comments (field will expand automatically) Additional Information:												
13.19.03	Part A - Reference Agency Poli	cies/Proc	edures, if applicable (600 char	acters max	rimum)			□ N/A				
	MPD Policy - Response to Bo	mb Calls	;									
13.19.03	Part B - Agency Training Detail	s (field wi	Il expand automatically)									
	- Trainee shall demonstrate comprehension of the above policy											
	- Trainee shall handle an actual bomb scene (or simulated) in a thorough, safe and effective manner according to MPD policy											

5.13 Patrol Procedures Page 121 of 167

13.20	AIRCRAFT CRASHES													
13.20.01	The trainee shall review and explain the agency's policy on aircraft crashes.													
Reference(Reference(s): Case # (If applicable) Incident #													
	Received Instruction	Remedia	l Training		How									
	When completed, print full name	When completed, print	full name	Date	Remediated?									
FTO:					Field Perform				Field Perform					
					Role Play Written Test				Role Play Written Test					
Trainee:	: Written Test Verbal Test													
	Comments (field will expand automatically) Additional Information:													
13.20.01	Part A - Reference Agency Po	olicies/Proc	edures, if applicable (600 chai	acters max	kimum)				□ N/A					
	MPD Policy - Aircraft Accid	lents												
13.20.01	13.20.01 Part B - Agency Training Details (field will expand automatically)													
	 Trainee shall demonstrate comprehension of the above listed policy Trainee shall explain MPD policy on aircraft crashes, to include which public safety agencies and first responders shall be notified 													

5.13 Patrol Procedures Page 122 of 167

13.20.02	Tactical Considerations											
	The trainee shall discuss fact	ors associat	ted with the handling of an airc	raft crash,	including:							
	A. Civil Aviation/Non-Milita	ary Aircraft			B. Military Aircraft	:						
	1. Federal Aviation Age	ency (FAA) a	and/or National Transportatior	1 Safety	1. Military aut	thorities are in charg	ge					
	Board (NTSB) will in	vestigate			2. There may	be dangerous weap	ons issues					
					3. There may	be classified materia	als present					
					4. Police cann	ot authorize news m	nedia to enter					
Reference(s	s):						Case # (If applicable)	Incident #				
	Received Instruction Competency Demonstrated How Remedial Training How											
	When completed, print full name	Date	When completed, print full name	Date	Demonstrated?	When completed, print	full name Date	Remediated?				
FTO:					Field Perform Role Play			Field Perform Role Play				
					Written Test			Written Test				
Trainee:	ee: Verbal Test Verbal Test Verbal Test											
	omments (field will expand automatically)											
Additional	Information:											
13.20.02	Part A - Reference Agency P	olicies/Proc	cedures, if applicable (600 chai	racters max	kimum)			□ N/A				
	MPD Policy - Aircraft Accid	dents										
	,											
13.20.02	20.02 Part B - Agency Training Details (field will expand automatically)											
	- Trainee shall demonstrate comprehension of the above listed policy											
	- Trainee shall discuss his/her understanding of the factors associated with the handling of an aircraft crash, to minimally include the above list											

5.13 Patrol Procedures Page 123 of 167

13.21	FIRST AID											
13.21.01	Knowledge and Skills											
	The trainee shall possess the	knowledge	and skills needed to administe	er necessar	y first aid during em	nergency situations.						
Reference(Reference(s): Case # (If applicable) Incident #											
	Deceived bedweeting		C			D di:	I Tuelulus					
	Received Instruction When completed, print full name	Date	Competency Demonstrate When completed, print full name	Date	How Demonstrated?	When completed, print	al Training	Date	How Remediated?			
FTO:				2010	Field Perform	, , , , , , , , , , , , , , , , , , , ,			Field Perform			
110.					Role Play Written Test				Role Play Written Test			
Trainee:					☐ Verbal Test				Verbal Test			
Comments	(field will expand automatically)			•	•							
Additiona	Information:											
13.21.01	Part A - Reference Agency Po	olicies/Pro	cedures, if applicable (600 cha	racters max	kimum)				□ N/A			
	MPD Policy - Medical Aid a	and Respo	nse									
	•	•										
13.21.01	Part B - Agency Training Det	ails (field w	ill expand automatically)									
	- Trainee shall demonstrate comprehension of the above listed policy											
	- Trainee shall be certified in First Aid/CPR and demonstrate proficiency											

5.13 Patrol Procedures Page **124** of **167**

13.21.02	Agency Policy									
	The trainee shall review and	explain the	agency's policy on administeri	ng first aid.			T = " (15			
Reference(s):						Case # (If applicable)	Incident #		
	Received Instruction Competency Demonstrated How						al Training	How		
	When completed, print full name	Date	When completed, print full name	Date	Demonstrated?	When completed, prin	t full name Date	Remediated?		
FTO:					Field Perform Role Play			Field Perform Role Play		
Trainee:					Written Test			Written Test		
Trainee.					☐ Verbal Test			☐ Verbal Test		
Additional	Additional Information:									
13.21.02	Part A - Reference Agency Po	olicies/Pro	cedures, if applicable (600 char	acters max	kimum)			□ N/A		
	MPD Policy - Medical Aid a	and Respo	nse							
	·									
13.21.02	Part B - Agency Training Deta	ails (field w	vill expand automatically)							
		-	hension of the above listed p	olicy and	explain MPD polic	cy on administerin	g first aid			

5.13 Patrol Procedures Page 125 of 167

13.21.03	Proficiency Requirements The trainee shall discuss why a law enforcement officer is morally, ethically, and legally required to maintain proficiency in first aid techniques.									
Reference(s	Reference(s): Health & Safety Code 1797.183 and Penal Code 13518									
	Received Instruction Competency Demonstrated How Remedial Training How									
	When completed, print full name	When completed, print		Date	Remediated?					
FTO:					Field Perform Role Play				Field Perform Role Play	
Trainee:					☐ Written Test☐ Verbal Test				☐ Written Test☐ Verbal Test	
Comments	(field will expand automatically)									
Additional	Information:									
13.21.03	Part A - Reference Agency Po	olicies/Prod	cedures, if applicable (600 char	racters max	rimum)				□ N/A	
	MPD Policy - Medical Aid a	and Respo	nse							
13.21.03	13.21.03 Part B - Agency Training Details (field will expand automatically)									
	- Trainee shall demonstrate comprehension of the above listed policy									
	- Trainee shall discu		/she is morally, ethically and certify in first aid/CPR	l legally re	quired to maintai	n proficiency in fir	st aid tech	niques. S	Shall explain	

5.13 Patrol Procedures Page **126** of **167**

13.21.04	Potential Consequences of Improper Application The trainee shall explain why the improper application of first aid techniques could conceivably result in civil action against the officer and the agency.									
Reference(s	5):						Case # (If a	ipplicable)	Incident #	
	Received Instruction		Competency Demonstrat	ted	How	Remedia	al Training		How	
	When completed, print full name	Date	When completed, print full name	Date	Demonstrated? Field Perform	When completed, prin	t full name	Date	Remediated? Field Perform	
FTO:					Role Play				Role Play	
Trainee:					☐ Written Test☐ Verbal Test				☐ Written Test☐ Verbal Test	
Comments	(field will expand automatically)			1				<u> </u>		
Additional	Information:									
13.21.04	Part A - Reference Agency Po	licies/Pro	cedures, if applicable (600 chai	racters max	kimum)				□ N/A	
	MPD Policy - Medical Aid a	nd Respo	nse							
13.21.04	Part B - Agency Training Deta	ails (field w	vill expand automatically)							
	- Trainee shall demonstrate comprehension of the above listed policy									
	- Trainee shall unde	rstand an	d explain his/her limitations	when it co	omes to administe	oring first aid tech	niaues He	/sha shal	l evolain why	
			d techniques could result in			•	iiques. He	Jane anai	CAPIGIT WITY	

5.13 Patrol Procedures Page 127 of 167

13.21.05	Handling a First Aid Emergency Given any emergency situation in which some form of first aid becomes necessary, the trainee shall properly administer the necessary first aid technique(s) following the summoning of professional emergency assistance.										
Reference(s	Reference(s): Case # (If applicable) Incident #										
	When completed, print full name	Date	When completed, print full name	Date		When completed, print	t full name Date				
FTO:					Field Perform			Field Perform			
					Role Play Written Test			Role Play Written Test			
Trainee:					☐ Verbal Test			☐ Verbal Test			
Comments	(field will expand automatically)						·				
Additional	Information:										
13.21.05	Part A - Reference Agency F	Policies/Prod	cedures, if applicable (600 chai	racters max	kimum)			□ N/A			
	MPD Policy - Medical Aid	and Respo	nse								
	2 . 66,6										
13.21.05	Part B - Agency Training De	tails (field w	ill expand automatically)								
	- Trainee shall dem	nonstrate co	omprehension of the above	listed poli	су						
	- Trainee shall properly administer first aid techniques (according to training and policy) in an emergency situation										
	- Trainee shall alwa	ays summo	n the Monterey Fire Departr	ment and	AMR when medica	al attention is need	ded for a citizen o	or officer			

5.13 Patrol Procedures Page 128 of 167

13.21.06	1.06 Occupational Exposure to Blood and Airborne Pathogens The trainee shall explain the agency's plan for the management of occupational exposure to blood and airborne pathogens [e.g., Human Immunodeficiency Virus (HIV), Hepatitis, Tuberculosis (TB)].									
Reference(s): Case # (If applicable) Incident #										
	Received Instruction	Remedia	l Training		How					
	When completed, print full name Date When completed, print full name Date Demonstrated? When completed, print full name							ate	Remediated?	
FTO:					Field Perform				Field Perform	
					Role Play Written Test				Role Play Written Test	
Trainee:					☐ Verbal Test				☐ Verbal Test	
Additional	Comments (field will expand automatically)									
13.21.06	Part A - Reference Agency Po	olicies/Prod	cedures, if applicable (600 char	racters max	rimum)				∐ N/A	
	MPD Policy - Communicable Diseases									
13.21.06	Part B - Agency Training Deta	ails (field w	ill expand automatically)							
15.21.00										
	- Trainee shall demo	onstrate co	omprehension of the above	listed poli	су					
	- Trainee shall expla	in the MP	D's plan for the managemer	nt of occup	ational exposure	to blood and airbo	rne pathogen	s as	per MPD policy	

5.13 Patrol Procedures Page **129** of **167**

13.22	SICK, INJURED, OR DECEA	SED PERS	ONS							
13.22.01	Providing Aid and Transportation The trainee shall review and explain agency policies concerning providing aid and transportation to sick or injured persons.									
Reference(s): Case # (If applicable) Incide										
	Received Instruction Competency Demonstrated How Remedial Training									
	When completed, print full name	When completed, prin	t full name	Date	How Remediated?					
FTO:					☐ Field Perform ☐ Role Play				Field Perform Role Play	
Trainee:					Written Test Verbal Test				Written Test Verbal Test	
Comments	Comments (field will expand automatically)									
Additional	Information:									
13.22.01	Part A - Reference Agency Po	olicies/Pro	cedures, if applicable (600 cha	racters max	kimum)				☐ N/A	
	MPD Policy - Medical Aid and Response (Transporting III or Injured Persons)									

5.13 Patrol Procedures Page **130** of **167**

13.22.01	Part B - Agency Training Details (field will expand automatically)

13.22.02 Death Investigations Handled by the Medical Examiner

The trainee shall review and explain California law and agency procedures concerning death investigations that must be handled by medical examiner, including:

- A. Apparent homicide, suicide, or occurring under suspicious circumstances
- B. Resulting from the use of dangerous or narcotic drugs
- C. The death of any person who is incarcerated in any jail, correctional facility, or who is in police custody
- D. Apparently accidental or following an injury

- E. By disease, injury, or toxic agent during or arising from employment
- F. While not under the care of a physician during the period immediately prior to death
- G. Death related to disease that might constitute a threat to public health

Reference(s):	Case # (If a	pplicable)	Incident #					
	Received Instruction		Competency Demonstrated		How Re		Remedial Training		How
	When completed, print full name	Date	When completed, print full name	Date	Demonstrated?	When completed, print	full name Date		Remediated?
FTO:					Field Perform Role Play				Field Perform Role Play
Trainee:					☐ Written Test☐ Verbal Test				☐ Written Test☐ Verbal Test
Comments	(field will expand automatically)								

5.13 Patrol Procedures Page 131 of 167

Additional Information: N/A 13.22.02 Part A - Reference Agency Policies/Procedures, if applicable (600 characters maximum) MPD Policy - Death Investigation MPD Policy - Officer-Involved Shootings and Deaths 13.22.02 Part B - Agency Training Details (field will expand automatically) Trainee shall demonstrate comprehension of the above listed policies Trainee shall explain CA law and MPD policy/procedures concerning death investigations that must be handled by medical examiner, to minimally include the above list 13.22.03 **Removing Human Body from Death Scene** The trainee shall review and explain the legal requirements concerning removal of a human body from a death scene, including: A. Limits to which an officer may search a dead person B. Legalities involved in transporting an obviously dead person in an ambulance Case # (If applicable) Incident # Reference(s): **Received Instruction Competency Demonstrated Remedial Training** How How Date Demonstrated? Remediated? When completed, print full name Date When completed, print full name When completed, print full name Date Field Perform Field Perform FTO: Role Play Role Play ■ Written Test ■ Written Test Trainee: Verbal Test Verbal Test Comments (field will expand automatically)

5.13 Patrol Procedures Page 132 of 167

Additional Information:

13.22.03	Part A - Reference Agency Policies/Procedures, if applicable (600 characters maximum)	□ N/A
	MPD Policy - Death Investigation	

13.22.03 Part B - Agency Training Details (field will expand automatically)

- Trainee shall demonstrate comprehension of the above listed policy
- Trainee shall explain the legal requirements concerning removal of a human body from a death scene, including:
- a. Limits to which he/she may search a dead person The Coroner or Deputy Coroner is generally the only person permitted to search a body known to be dead from any of the circumstances set forth in Government Code 27491. The only exception is that an officer is permitted to search the body of a person killed in a traffic collision for the limited purpose of locating an anatomical donor card (Government Code 27491.3)
- b. Legalities involved in transporting an obviously dead person in an ambulance

5.13 Patrol Procedures Page 133 of 167

13.23	LOST, FOUND, AND RECOVE	RED PRO	DPERTY							
13.23.01	Disposition of Property Other t	han Evid	ence							
	The trainee shall review and exp	plain Cali	fornia law and agency policies	and proced	ures concerning the	e disposition of prop	erty other than evid	ence, including:		
	A. Property recovered by offic	er		Ι		•	ns (LEDS) can assist ir	determining		
	B. Property found by citizen				property status					
	C. Property (real or personal) of injured, ill, or deceased persons									
Reference(s	s):						Case # (If applicable)	Incident #		
	Received Instruction		Competency Demonstrat	ed	How	Remedia	l Training	How		
	When completed, print full name	Date	When completed, print full name	Date	Demonstrated?	When completed, print	full name Date	Remediated?		
FTO:					Field Perform Role Play			Field Perform Role Play		
Tuoinee					Written Test			Written Test		
Trainee:					☐ Verbal Test			☐ Verbal Test		
Comments	(field will expand automatically)									
Additional	Information:									
13.23.01	Part A - Reference Agency Police	cies/Proc	edures, if applicable (600 char	acters max	imum)			□ N/A		
	MPD Policy - Property and Ev	vidence								
	, , ,									
13.23.01	Part B - Agency Training Details	s (field wi	ll expand automatically)							
	- Trainee shall demonstrate comprehension of the above listed policy									
	- Trainee shall discuss procedures concerning the disposition of property that is not evidence, to minimally include the above list									
	- Trainee shall discuss	proceat	ires concerning the disposit	on or prop	perty that is not ev	vidence, to minim	any include the abo	ove list		
	- Trainee shall discuss	and der	nonstrate proper document	ation of pr	operty that is not	evidence				

5.13 Patrol Procedures Page **134** of **167**

13.24	CROWD CONTROL											
13.24.01	First Amendment Rights				1. 16. 1			1.1				
		_	First Amendment rights of fre an individual's right to free spe						•			
Reference(s	5):						Case # (If a	ipplicable)	Incident #			
	Received Instruction Competency Demonstrated How Remedial Training How											
	When completed, print full name	Date	When completed, print full name	Date	Demonstrated?	When completed, prin	t full name	Date	Remediated?			
FTO:					Field Perform Role Play				Field Perform Role Play			
Trainee:					☐ Written Test☐ Verbal Test				☐ Written Test☐ Verbal Test			
Comments	(field will expand automatically)											
Additional	Information:											
13.24.01	Part A - Reference Agency Po	olicies/Prod	edures, if applicable (600 chai	acters max	kimum)				□ N/A			
	MPD Policy - First Amenda	nent Asser	mblies									
12 24 01	Doub D. Annual Training Date	-:l- /field	ill according to the secretic and by									
13.24.01	Part B - Agency Training Deta	-										
	- Trainee shall demo	onstrate co	omprehension of the above	listed poli	су							
	- Trainee shall discu		obligation to protect and up in MPD policy	ohold an ir	ndividual's right to	o free speech and a	assembly, v	while also	protecting the			

5.13 Patrol Procedures Page **135** of **167**

13.24.02	Agency Philosophy and Law	Enforceme	nt Obiective							
	The trainee will explain and discuss the agency philosophy and law enforcement objective for controlling a crowd where there is a potential or imminent threat of violence. The discussion will minimally include the concept that law enforcement's objective is to control the situation and prevent violations of law, without infringing on an individual or group's First Amendment rights of free speech and assembly.									
Reference(s	ference(s): Case # (If applicable) Incident #									
	Received Instruction		al Training		How					
	When completed, print full name	Date	When completed, print full name	Date	Demonstrated?	When completed, print	full name	Date	Remediated?	
FTO:					Field Perform Role Play				Field Perform Role Play	
Trainee:					☐ Written Test ☐ Verbal Test				Written Test Verbal Test	
Comments	Comments (field will expand automatically)									
Additional	Information:									
13.24.02	Part A - Reference Agency Po	olicies/Proc	cedures, if applicable (600 char	racters max	cimum)				☐ N/A	
	MPD Policy - First Amendn	nent Asser	nblies							
13.24.02	Part B - Agency Training Deta	ails (field w	ill expand automatically)							
	- Trainee shall demonstrate comprehension of the above listed policy									
	- Trainee shall expla group's First Amendment		nderstanding of how MPD ca	an control	a potentially viole	nt crowd without	infringing on	ı an ind	lividual or	

5.13 Patrol Procedures Page **136** of **167**

13.24.03	Maintaining Objectivity									
			to explain the fact that peace			al or political opinio	ns, attitudes, or relig	ious views to		
	influence their responsibility	to protect	an individual's rights to free sp	eech and a	ssembly.		C # (1£	I to add a set #		
Reference(s):						Case # (If applicable)	Incident #		
	Received Instruction		Competency Demonstrat	ted	How	Remedia	al Training	How		
	When completed, print full name	Date	When completed, print full name	Date	Demonstrated?	When completed, prin	t full name Date	Remediated?		
FTO:					Field Perform Role Play			Field Perform Role Play		
Trainee:					Written Test			Written Test		
	(field will expand automatically)				☐ Verbal Test			☐ Verbal Test		
Additional	Information:									
13.24.03	Part A - Reference Agency Po	olicies/Pro	cedures, if applicable (600 cha	racters max	kimum)			☐ N/A		
	MPD Policy - First Amenda	nent Asse	mblies							
42.24.02		1 /6: 11	***							
13.24.03	Part B - Agency Training Deta	ails (field w	ill expand automatically)							
	- Trainee shall demo	onstrate c	omprehension of the above	listed poli	су					
	- Trainee shall demonstrate understanding that he/she shall not allow his/her personal or political opinions, attitudes or religious views influence their responsibility to protect an individual's rights to free speech and assembly									

5.13 Patrol Procedures Page **137** of **167**

13.24.04	The trainee will explain the concept of restoring order, with an understanding that if the actions of a group turn from lawful to unlawful activities, law enforcement officers (following the law and agency policy) have a responsibility to control those actions efficiently and with minimal impact to the community.										
Reference(s):						Case # (If ap	oplicable)	Incident #		
	Received Instruction		Competency Demonstra	ted	How	Remedia	al Training		How		
	When completed, print full name	Date	When completed, print full name	Date	Demonstrated?	When completed, prin	t full name	Date	Remediated?		
FTO:					Field Perform Role Play				Field Perform Role Play		
Trainee:					☐ Written Test☐ Verbal Test				☐ Written Test☐ Verbal Test		
Comments (field will expand automatically) Additional Information:											
13.24.04	Part A - Reference Agency Po	olicies/Pro	cedures, if applicable (600 cha	racters max	ximum)				□ N/A		
	MPD Policy - First Amendr MPD Policy - Use of Force	ment Assei	mblies								
13.24.04	Part B - Agency Training Det	ails (field w	ill expand automatically)								
	- Trainee shall demo	onstrate c	omprehension of the above	listed poli	cies						
	- Trainee shall explain how to restore order when a First Amendment Assembly turns from lawful to unlawful, while following the law and MPD policy										

5.13 Patrol Procedures Page 138 of 167

13.24.05	The trainee will understand and be able to explain that "crowd management" deals with law enforcement response to a known event, activity, or occurrence where a large number of people may gather. Law enforcement response to crowd management situations will include incident planning and crowd containment strategies. Case # (If applicable) Incident #										
Reference(s	5):						Case # (If a)	ррисавіе)	incident #		
	Received Instruction		Competency Demonstrat	ed	How	Remedia	al Training		How		
	When completed, print full name	Date	When completed, print full name	Date	Demonstrated?	When completed, print	full name	Date	Remediated?		
FTO:					Field Perform Role Play				Field Perform Role Play		
					Written Test				Written Test		
Trainee:					☐ Verbal Test				☐ Verbal Test		
	Comments (field will expand automatically) Additional Information:										
13.24.05	Part A - Reference Agency Po	olicies/Pro	cedures, if applicable (600 char	racters max	ximum)				□ N/A		
	MPD Policy - Patrol Functi	on (Crowd	s, Events and Gatherings)								
13.24.05	Part R. Agancy Training Dat	ails (field w	ill evnand automatically)								
13.24.05	Part B - Agency Training Det										
	- Trainee shall demonstrate comprehension of the above policy										
	- Trainee shall expla	ain the pro	cess of crowd management	when dea	aling with large gro	oups of people					

5.13 Patrol Procedures Page 139 of 167

13.24.06 Agency Philosophy and Policies for CROWD MANAGEMENT Situations

Reference(s):	5. Establishing	g a unified chain of	Competency Demonstrat When completed, print full name	ed Date	perimete How Demonstrated?	Case # (If applicable	How Remediated?
FTO:					Field Perform Role Play Written Test		Field Perform Role Play Written Test

5.13 Patrol Procedures Page **140** of **167**

Additional Information: N/A 13.24.06 Part A - Reference Agency Policies/Procedures, if applicable (600 characters maximum) MPD Policy - First Amendment Assemblies MPD Policy - Patrol Function (Crowds, Events and Gatherings) 13.24.06 Part B - Agency Training Details (field will expand automatically) Trainee shall demonstrate comprehension of the above listed policies Trainee shall discuss MPD philosophy and policies for response to crowd management situations, to minimally include the above list 13.24.07 **Crowd Control Incidents** The trainee will understand and be able to explain that a "crowd control" situation is one in which law enforcement must respond to a preplanned or spontaneous event, activity, or occurrence where there is a potential or imminent threat of violence associated with a large gathering of people. In such situations, only the level(s) of force necessary (force which is reasonable under the law and agency policy) may be used to arrest or disperse violators and restore order. Case # (If applicable) Incident # *Reference(s):* **Received Instruction Remedial Training Competency Demonstrated** How How When completed, print full name Date When completed, print full name Date Demonstrated? When completed, print full name Remediated? Date Field Perform Field Perform FTO:

5.13 Patrol Procedures Page **141** of **167**

Trainee:

Comments (field will expand automatically)

☐ Role Play

Verbal Test

Written Test

Role Play
Written Test

Verbal Test

Additional Information:

13.24.07	Part A - Reference Agency Policies/Procedures, if applicable (600 characters maximum)	□ N/A
	MPD Policy - Use of Force; MPD Policy - First Amendment Assemblies	
	MPD Policy - Patrol Function (Crowds, Events and Gatherings)	

13.24.07 Part B - Agency Training Details (field will expand automatically)

- Trainee shall demonstrate comprehension of the above listed policies
- Trainee shall understand that force and enforcement options should not be the first course of action when responding to an event with large disorderly crowds. Once all negotiating options have been exhausted, only the level(s) of force necessary may be used to arrest or disperse violators and restore order

5.13 Patrol Procedures Page 142 of 167

13.24.08	Agency Philosophy and Policies for CROWD CONTROL Situations The trainee will identify and explain the agency's philosophy and policies for response to crowd control situations. A discussion of agency philosophy and policies will minimally include the following:										
	 A. Isolation and containment Establishment of a perimeter around the crowd Consideration of barricades and placement of additional personnel to maintain the perimeter Maintaining the integrity of squads and platoons and avoiding becoming isolated in the crow 				 Coordination of resources Communication Deploying sufficient personnel with proper equipment The announcement of dispersal orders (prepared announcement/amplified sound, multiple announcements in appropriate language) Use of force options Law enforcement documentation of its own response (video/audi 7. Making selective arrests (arrest teams/ communication) Establishing a unified chain of command Preparing to handle multiple arrests Planning and coordinating the response of medical personnel or additional resources, if needed Authorized/designated law enforcement personnel interacting wirmedia 					ements in se (video/audio) tion) personnel or	
Reference(5):								Case # (If a	pplicable)	Incident #
		Received Instruction		Competency Demonstrate	ed	How		Remedia	al Training		How
FTO:	When co	ompleted, print full name	Date	When completed, print full name	Date	Demonstra Field Per Role Plan Written	rform y Test	When completed, print	t full name	Date	Remediated? Field Perform Role Play Written Test
	(field will	expand automatically)				☐ Verbal T	est				☐ Verbal Test

5.13 Patrol Procedures Page 143 of 167

		-	٠.	•				•			•	
Λ	$\boldsymbol{\alpha}$	М	11	חו	n	וב	ın	rni	m	21	ion	•
$\overline{}$	ч	u		ıv	ш	a 1		ıvı		aι	IVII.	•

13.24.08	Part A - Reference Agency P	olicies/Prod	cedures, if applicable (600 char	racters ma	ximum)				☐ N/A
	MPD Policy - Use of Force	; MPD Poli	cy - First Amendment Assem	blies					
	MPD Policy - Patrol Functi	on (Crowd	s, Events and Gatherings)						
42.24.00	Doub D. Access Training Date	a ila (fi a lal							
13.24.08	Part B - Agency Training Det	-							
	- Trainee shall demonstrate comprehension of the above listed policies								
	- Trainee shall demonstrate understanding of the Monterey Police Department's philosophy and policies for response to crowd control. He/she shall understand this type of response requires planning and organization. He/she shall have a discussion which minimally includes the above list								
13.24.09		owd control	to discuss law enforcement act situation is the forming of an u arrests.			•			
Reference(s):						Case # (If a	pplicable)	Incident #
	Received Instruction		Competency Demonstrat	ed	How	Remedia	al Training		How
	When completed, print full name	Date	When completed, print full name	Date	Demonstrated?	When completed, prin	t full name	Date	Remediated?
FTO:					Field Perform Role Play				Field Perform Role Play
Trainee:					Written Test Verbal Test				☐ Written Test☐ Verbal Test
Comments	Comments (field will expand automatically)								

5.13 Patrol Procedures Page **144** of **167**

Additional Information:

13.24.09	Part A - Reference Agency Policies/Procedures, if applicable (600 characters maximum)	□ N/A
	MPD Policy - First Amendment Assemblies (Unlawful Assembly Dispersal Orders, Use of Force)	

13.24.09 Part B - Agency Training Details (field will expand automatically)

- Trainee shall demonstrate comprehension of the above listed policy
- Trainee shall discuss law enforcement actions immediately following crowd dispersal orders. To minimally include:
- a. Waiting and allowing the crowd a reasonable amount of time to disperse following the order
- b. Individuals refusing to comply with lawful orders (e.g., nonviolent refusal to disperse) should be given clear verbal warning and a reasonable opportunity to comply
- c. If individuals refuse to comply with lawful orders, the Incident Commander shall evaluate the type of resistance and adopt a reasonable response in order to accomplish the law enforcement mission
- d. Absent active violence/immediate threat to public safety, he/she should not take enforcement action without first receiving authorization from the Incident Commander

5.13 Patrol Procedures Page 145 of 167

13.24.10	1.10 Clarity of Purpose, Objective, Mission, and Policy									
	The trainee will understand and be able to discuss the importance of all law enforcement personnel at a crowd situation being aware of their purpose and agency policies. If any peace officer at a crowd management or crowd control incident is not absolutely clear on the law enforcement objective, mission, or agency policies relating to the incident, it is that officer's responsibility to immediately contact a supervisor to obtain clarification.									
Reference(s):						Case # (If ap	pplicable)	Incident #	
	Received Instruction		Competency Demonstra	ted	How	Remedia	al Training		How	
	When completed, print full name	Date	When completed, print full name	Date	Demonstrated?	When completed, prin	t full name	Date	Remediated?	
FTO:					Field Perform Role Play				Field Perform Role Play	
Trainee:					Written Test Verbal Test				Written Test Verbal Test	
Comments (field will expand automatically)										
Additional	Information:									
13.24.10	Part A - Reference Agency Po	olicies/Pro	cedures, if applicable (600 cha	racters ma	ximum)				□ N/A	
	MPD Policy - Use of Force;	; MPD Poli	cy - First Amendment Assen	nblies						
	MPD Policy - Patrol Functi	on (Crowd	s, Events and Gatherings)							
13.24.10	Part B - Agency Training Det	ails (field w	vill expand automatically)							
13.24.10										
	- Trainee shall demo	onstrate c	omprehension of the above	listed pol	icies					
	- Trainee shall ensure he/she has a clear understanding of MPD's objective, mission, or policies relating to a crowd situation. It is his/her responsibility to obtain clarification from a supervisor if his/her understanding is unclear.									

5.13 Patrol Procedures Page **146** of **167**

13.24.11	Riot Control Incidents									
13.24.11	The trainee will understand an		discuss the term "riot control" a ecessary to prevent additional vi		•		•	alation of crowd		
			sarily plan on riots erupting in all strol techniques will minimally inc			s generally a continge	ency of a well-prepa	red crowd		
	A. Specific operational tact	cs and basi	c formations	E	. Dispersal order	S				
	B. Additional resources, eq for a response	uipment, aı	nd personnel that may be requi	red F	F. Clarity on agency policies and guidelines for the use of less-lethal force (i.e. chemical agents, baton, beanbag rounds, taser, etc.)					
	C. Assignment of specific ta	sks		0	6. Clarity on the a	gency policy for the	use of deadly force	9		
	D. Agency policies and procedures for mounting a quick, effective response to violence or violations of the law									
Reference(s	ference(s): Case # (If applicable) Incident #									
	Received Instruction Competency Demonstrated		ed	How	Remedia	ıl Training	How			
	When completed, print full name	Date	When completed, print full name	Date	Demonstrated?	When completed, print	full name Date	Remediated?		
FTO:					☐ Field Perform☐ Role Play			Field Perform Role Play		
Trainee:					Written Test Verbal Test			☐ Written Test☐ Verbal Test		
Comments	(field will expand automatically)									
Additional	Information:									
13.24.11	Part A - Reference Agency Po	olicies/Proc	edures, if applicable (600 char	acters maxi	imum)			N/A		
	MPD Policy - Use of Force									
	MPD Policy - Great Amendment Assemblies MPD Policy - Control Devices and Techniques									

5.13 Patrol Procedures Page **147** of **167**

13.24.11	Par	t B - Agency Training Details (field will expand automatically)						
	-	Trainee shall demonstrate comprehension of the above listed po	licie	S				
	-	Trainee shall be able to explain the difference between "crowd co	ontr	ol" a	and "riot control".			
	- abo	Trainee shall explain the techniques used by peace officers in resove listed riot control techniques	pon	se to	o an escalation of crowd violence, to minimally include the			
13.24.12	Agency Philosophy and Policies for RIOT CONTROL Situations The trainee will identify and be able to discuss the agency philosophy and policies dealing with the principles of riot control. The discussion will minimally include the following:							
	A.	Containment	D.	Res	storation of order			
		1. Flexible outer perimeter controlling ingress and egress of the crowd		1.	Medical aid			
		2. Denying access and preventing others from joining the existing crowd		2.	Detention, arrest, cite and release, transportation of arrestees			
	В.	Isolation		3.	Criminal investigation			
		 Developing an inner perimeter so officers can focus on gaining control and rioters may be more likely to disperse 		4.	Authorized/designated law enforcement personnel interacting with the media			
	C.	Dispersal						
		1. Dispersal can commence once the inner and outer perimeters have						

crowd movement, ingress, and egress Case # (If applicable) Incident # Reference(s): **Remedial Training Received Instruction Competency Demonstrated** How How **Demonstrated?** Remediated? When completed, print full name Date When completed, print full name Date When completed, print full name Date Field Perform Field Perform FTO: ☐ Role Play ☐ Role Play ■ Written Test ■ Written Test Trainee: ☐ Verbal Test Verbal Test Comments (field will expand automatically)

been established and control forces are in place to help support

5.13 Patrol Procedures Page 148 of 167

Additional Information: N/A 13.24.12 Part A - Reference Agency Policies/Procedures, if applicable (600 characters maximum) MPD Policy - Use of Force MPD Policy - First Amendment Assemblies MPD Policy - Control Devices and Techniques 13.24.12 Part B - Agency Training Details (field will expand automatically) Trainee shall demonstrate comprehension of the above policies Trainee shall discuss MPD philosophy and policies dealing with the principles of riot control, to minimally include the above listed principles 13.24.13 **Law Enforcement Conduct** The trainee will understand and be able to discuss the importance of proper law enforcement conduct in response to crowd and riot situations. All law enforcement personnel responding to such situations must conduct themselves legally and professionally, and in a calm and unbiased manner. Officers shall respond safely and professionally, and all law enforcement personnel shall follow the law and agency policies. Case # (If applicable) Incident # Reference(s): **Received Instruction Competency Demonstrated Remedial Training** How How **Demonstrated?** Remediated? When completed, print full name Date When completed, print full name Date When completed, print full name Field Perform Field Perform FTO: Role Play Role Play ■ Written Test ■ Written Test Trainee: Verbal Test Verbal Test

5.13 Patrol Procedures

Comments (field will expand automatically)

Additional Information:

13.24.13	13 Part A - Reference Agency Policies/Procedures, if applicable (600 characters maximum)										
	MPD Policy - First Amenda	nent Asse	mblies; MPD Policy - Patrol F	unction (0	Crowds, Events an	d Gatherings)					
	MPD Policy - Standards of Conduct; MPD Policy - Bias-Based Policing										
13.24.13	13.24.13 Part B - Agency Training Details (field will expand automatically)										
	- Trainee shall demonstrate comprehension of the above listed policies										
	- Trainee shall discuss the importance of proper law enforcement conduct in response to crowd and riot situations										
	Trainee shall acknowledge their understanding that he/she shall conduct him/herself legally, professionally, and in a calm and unbiased										
		_					• •				
	manner. He/she shall acknowledge that their personal political, religious, etc. beliefs cannot influence their actions. Abuse of authority and biased based policing has no place in professional law enforcement.										
13.24.14	Use of Force in Response to	Incidents I	nvolving Crowds								
			regarding the use of lethal and								
			be able to articulate the agency e violators, and restore order. The								
	reasonable, lawful, and within					•					
Reference(s	5):						Case # (If o	ipplicable)	Incident #		
	Received Instruction		Commente and Domesticat	and .		Down adia	l Training				
	When completed, print full name	Date	Competency Demonstrat When completed, print full name	Date	How Demonstrated?	When completed, print		Date	How Remediated?		
FTO:					Field Perform				Field Perform		
					Role Play Written Test				Role Play Written Test		
Trainee:					☐ Verbal Test				☐ Verbal Test		
Comments	(field will expand automatically)										

5.13 Patrol Procedures Page **150** of **167**

Additional Information:

13.24.14											
	MPD Policy - Use of Force	; MPD Poli	cy - First Amendment Assem	blies							
	MPD Policy - Control Devi	ces and Te	chniques								
13.24.14	13.24.14 Part B - Agency Training Details (field will expand automatically)										
	- Trainee shall demonstrate comprehension of the above listed policies										
	- Trainee shall explain MPD policy regarding use of lethal and less lethal force when involved in any crowd management or crowd control situation. Trainee understands he/she may use only the level(s) of force necessary to arrest or disperse violators and restore order or overcome a violent offender and preserve innocent lives										
13.24.15	Agency-Issued Riot Equipme The trainee will explain the ap (e.g.,. helmets, shields, flex cu	propriate us	se and maintenance of all agency er equipment).	√-issued/app	proved riot equipme	nt					
Reference(s):						Case # (If a	pplicable)	Incident #		
	Received Instruction		Competency Demonstrat	ed	How	Remedia	al Training		How		
	When completed, print full name	Date	When completed, print full name	Date	Demonstrated?	When completed, prin	t full name	Date	Remediated?		
FTO:					Field Perform Role Play				Field Perform Role Play		
Trainee:					☐ Written Test☐ Verbal Test				☐ Written Test☐ Verbal Test		
Comments	(field will expand automatically)										

5.13 Patrol Procedures Page **151** of **167**

Additional Information:

13.24.15										
	MPD Policy - Personal Pro	tective Eq	uipment							
	MPD Policy - Department Owned and Personal Property MPD Policy - Rapid Response and Deployment									
13.24.15	Part B - Agency Training Det	ails (field w	ill expand automatically)							
	- Trainee shall dem	onstrate c	omprehension of the above l	listed poli	cies					
	- Trainge shall ackn	owledge r	eceipt of, and demonstrate f	unction o	f MDD issued DDE	riot equipment T	hic equipm	ont chall	minimally	
		•	ace shield, one gas mask, an		•	• •	ilis equipii	ient snan	iiiiiiiiiaiiy	
	<u> </u>				-					
13.25	NEWS MEDIA RELATIONS									
13.25.01	Common Practices for Relea									
	The trainee shall discuss the utilized.	most comn	non law enforcement practices	as to who	may release informa	ation to the news m	edia and th	e notificat	ion procedures	
Reference(s):						Case # (If a	pplicable)	Incident #	
	Received Instruction		Competency Demonstrate	ed	How	Remedia	l Training		How	
	When completed, print full name	Date	When completed, print full name	Date	Demonstrated?	When completed, print	full name	Date	Remediated?	
FTO:					Field Perform Role Play				Field Perform Role Play	
Trainee:					Written Test				Written Test	
	(field will amound a standard and a standard				☐ Verbal Test				☐ Verbal Test	
Comments	(field will expand automatically)									

5.13 Patrol Procedures Page 152 of 167

Additional	Information:									
13.25.01	Part A - Reference Agency P	olicies/Pro	cedures, if applicable (600 char	acters max	rimum)				□ N/A	
	MPD Policy - Media Relati	ons								
13.25.01	.01 Part B - Agency Training Details (field will expand automatically)									
	- Trainee shall dem	onstrate c	omprehension of the above	listed poli	СУ					
	- Trainee shall explain the process for releasing information to the media, and shall understand that no information shall be released to									
	the media without prior approval from a supervisor or the designated department media representative									
13.25.02	Press Credentials									
	The trainee shall recognize pro	ess credenti	als most commonly honored by l	aw enforce	ment agencies.					
Reference(s	s):						Case # (If a	pplicable)	Incident #	
	Received Instruction		Competency Demonstrat	ed	How	Remedi	al Training		How	
	When completed, print full name	Date	When completed, print full name	Date	Demonstrated?	When completed, prin			Remediated?	
FTO:					Field Perform				Field Perform	
					Role Play				Role Play	
Trainee:					☐ Written Test☐ Verbal Test				Written Test Verbal Test	

5.13 Patrol Procedures Page **153** of **167**

Comments (field will expand automatically)

Additional	Information:									
13.25.02	Part A - Reference Agency Po	olicies/Pro	cedures, if applicable (600 chai	racters max	kimum)				□ N/A	
	MPD Policy - Media Relation	ons (Medi	a Access)							
	•	,	,							
42.25.02	Paul D. Annuau Turinius Dat	- 1 - (6: -1 -1	ill and and an extra attitude of							
13.25.02	13.25.02 Part B - Agency Training Details (field will expand automatically)									
	- Trainee shall demonstrate comprehension of the above listed policy									
	- Trainee shall demonstrate understanding that all media representatives shall produce valid press credentials that shall be prominently									
	displayed at all times while in areas otherwise closed to the public									
13.25.03	Media Access to Areas Close	d to the Pu	ıblic							
	The trainee shall identify the p	rovisions of	f California law pertaining to the	authorizatio	on of news media re	presentatives to ente	r areas othe	erwise clos	ed to the public.	
Reference(s	5):						Case # (If o	applicable)	Incident #	
	7.									
	Received Instruction	Date	Competency Demonstrat When completed, print full name	Date	How Demonstrated?	Remedia When completed, prin	al Training	Date	How Remediated?	
FTO.	When completed, print full name	Date	when completed, print rull name	Date	Field Perform	when completed, prin	t ruii riairie	Date	Field Perform	
FTO:					Role Play				Role Play	
Trainee:					☐ Written Test☐ Verbal Test				☐ Written Test☐ Verbal Test	
Comments	(field will expand automatically)				•	•				

5.13 Patrol Procedures Page **154** of **167**

-															
Л	~		••	nr	ıa	 n	٠	\sim	rn	•	3	H	_	n	•
М	u	aı	u	u	ıaı	 ш		v		п	a	u	u	ш	

13.25.03	Part A - Reference Agency Policies/Procedures, if applicable (600 characters maximum)										
	MPD Policy - Media Relati	ons (Medi	a Access)								
13.25.03	Part B - Agency Training Det	ails (field w	rill expand automatically)								
	- Trainee shall demonstrate comprehension of the above listed policy										
	- Trainee shall demonstrate comprehension of California Penal Code section 409.5(d), and identify the provisions of California law										
	pertaining to the authorization of news media representatives to enter areas otherwise closed to the public										
13.25.04	5.04 Sensitive Information The trainee shall discuss types of information that could negatively affect the rights of an individual and/or place the investigation at risk if furnished to the news media, including:										
	 A. Statements as to the character or reputation of a victim, an accused person, or prospective witness F. The probability of an accused person entering a guilty plea G. The opinioned value of evidence against an accused person 										
	B. Admissions, confessions	, or alibis at	ttributed to an accused person		•	ohibited by agency p	·				
			en by a victim, suspect, or witn	ess	I. Information tha	at would be detrime	ntal to the investigat	ion of the case			
	D. Refusal of a victim, suspE. The presumed credibility				J. Information the	at may jeopardize th	e rights of the indivi	laub			
	E. The presumed credibility	y or arr accu	ised person or withess				Core # //f applicable)	Incident #			
Reference(s	5):						Case # (If applicable)	incident #			
	Received Instruction		Competency Demonstrat	ed	How	Remedia	l Training	How			
	When completed, print full name	Date	When completed, print full name	Date	Demonstrated? Field Perform	When completed, print	full name Date	Remediated? Field Perform			
FTO:					Role Play			Role Play			
Trainee:					☐ Written Test☐ Verbal Test			☐ Written Test☐ Verbal Test			
Comments	(field will expand automatically)										

5.13 Patrol Procedures Page **155** of **167**

Additional Information:

13.25.04	Part A - Reference Agency Policies/Procedures, if applicable (600 characters maximum)	☐ N/A
	MPD Policy - Media Relations	

13.25.04 Part B - Agency Training Details (field will expand automatically)

- Trainee shall demonstrate comprehension of the above listed policy
- Trainee shall discuss types of information that could negatively affect an investigation or negatively impact those involved in the incident, to minimally include the above list
- Trainee shall understand that it shall be the responsibility of the authorized employee dealing with media requests to ensure that restricted information is not inappropriately released to the media by this department. When in doubt, authorized and available legal counsel should be obtained

5.13 Patrol Procedures Page 156 of 167

13.26	HOSTAGE SITUATIONS AN	ND BARRIC	ADED SUSPECTS								
13.26.01	Tactical Considerations The trainee shall explain and	l/or demon	strate tactical considerations in	dealing wi	th hostage situatior	ns and/or barricaded	d suspects, in	ncluding:			
	A. Safe approach				D. Evacuation						
	B. Containment of the scene E. Communication/negotiation										
	C. Requesting appropriate assistance [e.g., hostage negotiator, specialized unit(s), etc.]										
Reference(Reference(s): Case # (If applicable) Incident #										
	Received Instruction Competency Demonstrated How Remedial Training How										
	When completed, print full name	Date	When completed, print full name	Date	Demonstrated?	When completed, prin	t full name	Date	Remediated?		
FTO:					Field Perform Role Play				Field Perform Role Play		
Trainee:					☐ Written Test☐ Verbal Test				☐ Written Test☐ Verbal Test		
Comments	Comments (field will expand automatically)										
Additional	Information:										
13.26.01	Part A - Reference Agency P	olicies/Pro	cedures, if applicable (600 chai	racters max	kimum)				□ N/A		
	MPD Policy - Hostage and	Barricade	Incidents								

5.13 Patrol Procedures Page **157** of **167**

13.26.01	Part B - Agency Training Details (field will expand automatically)

13.27	SNIPER ATTACK										
13.27.01	Initial Response to Attack										
	The trainee shall explain the steps which should be immediately taken when confronted with a "set-up", ambush, or sniper attack, including:										
	A. Seeking cover and/or cor	ncealment		(C. Isolating and cl	earing the area(s)					
	B. Calling for assistance D. Determining possible location(s) of assailant(s)										
Reference(s	Case # (If applicable) Incident #										
	Received Instruction Competency Demonstrated				How	Remedia	edial Training		How		
	Miles on a compared and any interferell and and a	Date	When completed, print full name	Date	Demonstrated?	When completed, prin	t full name	Date	Remediated?		
	When completed, print full name	Date	When completed, print full hame	Date	Demonstratea.	When completed, pilit	t full fluffic	Date			
FTO:	when completed, print full name	Date	when completed, print full hame	Date	Field Perform	When completed, pilit	t ruii riuine	Date	Field Perform		
FTO:	when completed, print full name	Date	when completed, print turname	Date	Field Perform Role Play	Wileit Completed, pill	truii riuriic	Date	Field Perform Role Play		
FTO: Trainee:	when completed, print full name	Dute	when completed, print tull name	Date	Field Perform	when completed, pill	trainane	Date	Field Perform		
Trainee:	(field will expand automatically)	Dute	when completed, print turname	Date	Field Perform Role Play Written Test	when completed, pill	trainanc	Date	Field Perform Role Play Written Test		
Trainee:		Date	when completed, print tull name	Date	Field Perform Role Play Written Test	when completed, pill	Communic	Date	Field Perform Role Play Written Test		
Trainee:		Dute	when completed, print turname	Bate	Field Perform Role Play Written Test	when completed, pill	Contraine	Date	Field Perform Role Play Written Test		

5.13 Patrol Procedures Page 158 of 167

Additional	Additional Information:									
13.27.01	.27.01 Part A - Reference Agency Policies/Procedures, if applicable (600 characters maximum)									
13.27.01	Part B - Agency Training Det	ails (field w	ill expand automatically)							
	- Trainee shall discuss tactical actions he/she should take when confronted with a "set-up", ambush, or sniper attack to include the above list									
13.27.02	Tactical Actions by Driver under Attack The trainee shall discuss tactical actions that may be taken by the driver of a vehicle that comes under sniper attack, including: A. Accelerating/reversing out of the "kill zone" C. Abandoning the target vehicle B. Turning into nearest available cover D. Awareness of possible secondary attack/ambush									
Reference(5):						Case # (If a	ipplicable)	Incident #	
	Received Instruction	1	Competency Demonstrate		How		al Training		How Remediated?	
FTO: Trainee:	When completed, print full name	Date	When completed, print full name	Date	Demonstrated? Field Perform Role Play Written Test Verbal Test	When completed, prin	t full name	Date	Field Perform Role Play Written Test Verbal Test	
Comments	Comments (field will expand automatically)									

5.13 Patrol Procedures Page **159** of **167**

Additional	Information:										
13.27.02	Part A - Reference Agency Po	olicies/Pro	cedures, if applicable (600 char	acters max	kimum)				⊠ N/A		
13.27.02	Part B - Agency Training Det	ails (field w	ill expand automatically)								
	- Trainee shall discuss tactical actions he/she could take while operating a vehicle should it come under sniper attack, to minimally include the above listed tactics										
13.27.03											
	The trainee shall discuss tactics that should be used when an occupied police vehicle has been hit with a firebomb, including: A. Accelerating out of the danger zone if vehicle is still operable B. Abandon the vehicle 1. After initial flame burst 2. If bomb enters vehicle 3. If vehicle is incapacitated										
Reference(s):						Case # (If o	applicable)	Incident #		
	Received Instruction		Competency Demonstrat	ed	How	Remedia	al Training		How		
FTO	When completed, print full name	Date	When completed, print full name	Date	Demonstrated? ☐ Field Perform	When completed, prin	t full name	Date	Remediated? Field Perform		
FTO: Trainee:					Role Play Written Test Verbal Test				Role Play Written Test Verbal Test		
Comments	Comments (field will expand automatically)										

5.13 Patrol Procedures Page **160** of **167**

Additional	Information:								
13.27.03	Part A - Reference Agency Po	olicies/Prod	edures, if applicable (600 char	acters max	imum)			⊠ N/A	
13.27.03	Part B - Agency Training Deta	ails (field w	ill expand automatically)						
	- Trainee shall discuss tactical actions he/she could take while operating a vehicle should it be hit by a firebomb, to minimally include the above listed tactics								
13.28	ANIMAL CONTROL								
13.28.01	1 Agency Policy and Procedures								
	The trainee shall explain the agency's policy and procedures when confronted with different types of animal control situations. These types of situations shall minimally include:								
	A. Animals that are:			1	3. Nuisances crea	ted by unsanitary ke	eping of animals		
	1. Dead			(C. Protective cust	ody of animals			
	2. Injured			ı	D. Animal bites	•			
	3. Noisy								
	4. Rabid								
	5. Strays								
	6. Wild/feral								
Reference(s	5):						Case # (If applicable)	Incident #	
	Received Instruction		Competency Demonstrat	ed	How	Remedia	al Training	How	
	When completed, print full name	Date	When completed, print full name	Date	Demonstrated?	When completed, print		Remediated?	
FTO:					Field Perform			Field Perform	
					Role Play Written Test			Role Play Written Test	
Trainee:					☐ Verbal Test			☐ Verbal Test	
Comments	(field will expand automatically)								

5.13 Patrol Procedures Page **161** of **167**

Additional Information:

13.28.01	Part A - Reference Agency Policies/Procedures, if applicable (600 characters maximum)	□ N/A
	MPD Policy - Animal Control	
	MPD Procedure 8082 - Barking Dog Complaints	

13.28.01 Part B - Agency Training Details (field will expand automatically)

- Trainee shall demonstrate comprehension of the above listed policy
- Trainee shall explain MPD policy and procedures when confronted with different types of animal control situations, to minimally include:
- a. Animals that are:
- 1. Dead He/she should determine if the death of the animal is related to criminal activity. He she should properly collect and store any deceased domesticated animal. Make attempt to identify and notify the owner of the final disposition of the animal.
- 2. Injured He/she should make all reasonable attempts to contact an owner or responsible handler. If no owner is located, the animal should be taken to a veterinarian and notice should be given to the owner pursuant to the requirements of Penal Code 597.1.
- 3. Noisy He/she should diligently address calls related to nuisance animals, as such calls may involve significant quality-of-life issues.

5.13 Patrol Procedures Page 162 of 167

13.28.02	Destroying of Vicious, Dange								
	The trainee shall explain the age explanation shall minimally income.		cy and procedures when it is det	ermined tha	at a vicious, dangero	us, or injured animal	must be killed,	/destroy	ed. The
	A. Whom to notify prior to	shooting th	e animal		D. What report(s)	must be completed	following the	shootir	ng of the animal
	B. Who may shoot the anin		E. Proper disposa	of the dead animal					
	C. Proper and most human	e method fo	or shooting the animal						
Reference(s):						Case # (If app	licable)	Incident #
	Received Instruction		Competency Demonstrat	ed	How	Remedia	al Training		How
	When completed, print full name	Date	When completed, print full name	Date	Demonstrated?	When completed, print	t full name	Date	Remediated?
FTO:					Field Perform Role Play				Field Perform Role Play
Tuelman					Written Test				Written Test
Trainee:					☐ Verbal Test				☐ Verbal Test
Comments	(field will expand automatically)								
Additional	Information:								
13.28.02	Part A - Reference Agency Po	olicies/Proc	edures, if applicable (600 char	racters max	kimum)				□ N/A
	MPD Policy - Animal Contr	rol; MPD Pi	rocedure 8080 - Vicious Dog	rocedur	es				
	MPD Policy - Firearms (De	struction o	of Animals, Injured Animals)						
	The broney Theathis (be	50. 400.011 0	r r miniais, mjarea r miniais,						
13.28.02	Part B - Agency Training Det	ails (field w	ill expand automatically)						
		-	omprehension of the above	licted poli	cies				
	- ITalliee Shall delli	onstrate co	imprenension of the above	iisteu poii	CIES				
	- Trainee shall expla	ain his/her	options to stop a threatenir	ng animal	before resorting to	o his/her firearm.			
	- Trainee shall unde	erstand tha	t approval shall be received	by a supe	rvisor before he/s	she can euthanize	an injured ai	nimal w	ith his/her
	firearm								
	- Trainee shall unde	erstand tha	t no dog or cat shall be euth	nanized by	an officer, but sh	ould be taken to a	n appropriat	te vetei	inarian for
	determination of whether	they shou	ld be treated or humanely d	lestroyed					

5.13 Patrol Procedures Page **163** of **167**

13.28.03	Handling an Animal Control Situation Given an incident, the trainee shall effectively assess and handle an animal control situation.									
Reference(s): Inciden									Incident #	
	Received Instruction		Competency Demonstrat	:ed	How	Remedia	al Training		How	
	When completed, print full name	Date	When completed, print full name	Date	Demonstrated?	When completed, print	full name	Date	Remediated?	
FTO:					Field Perform				Field Perform	
					Role Play Written Test				Role Play Written Test	
Trainee:					☐ Verbal Test				☐ Verbal Test	
Comments	Comments (field will expand automatically)									
Additional	Information:									
13.28.03	Part A - Reference Agency Po	licies/Pro	cedures, if applicable (600 chai	racters max	imum)				□ N/A	
	MPD Policy - Animal Contr	ol								
	·									
13.28.03	Part B - Agency Training Deta	ails (field w	rill expand automatically)							
	- Trainee shall demo	nstrate c	omprehension of the above	listed polic	су					
	- Trainee shall effec	tively asse	ess and handle an animal cor	ntrol situat	ion within MPD p	olicy and procedu	re guideline	es		
	- Trainee shall demo	nstrate p	roper handling of animal co	ntrol calls v	while utilizing Cor	nmunity Service O	fficer servic	ces		

See next page for Attestation

5.13 Patrol Procedures Page **164** of **167**

Part 5 - Section 13: Patrol Procedures

ATTESTATION FOR SECTION 13

TO ENTER YOUR ELECTRONIC SIGNATURE:

- Click on the 'X' in the signature line to activate the signature field > Right click and select "Sign" from the menu.
- Click on "Select Image" > Locate your signature file > Click "Open" to place your signature (date appears automatically).
- Enter your full name next to your signature.

YOUR ELECTRONIC SIGNATURES VERIFY that the Field Training Officer (FTO) and Trainee attest to the following:

- 1. The FTO(s) provided all instruction, training, and related feedback/comments to the Trainee in accordance with the agency's training requirements for this portion of the Field Training Program.
- 2. The Trainee demonstrated all competencies required for this portion of the Field Training Program.
- 3. If remedial training was performed, the results were reviewed by the appropriate FTO(s) and accepted by the Trainee.
- 4. The final evaluation of the Trainee's performance for this portion of the Field Training Program were approved by the FTO(s) and accepted by the Trainee.

Primary Field Training Officer:	X	Print Full Name:
Trainee:	X	Print Full Name:

IMPORTANT: After signing the Attestation, the file will be "locked" and **CANNOT BE MODIFIED**. If you need to make changes, both signatures must be removed and re-entered after the final revisions have been made.

To remove the electronic signature: Right click on the signature line > Select "Remove" from the menu.

See the following pages for Instructions to Administrators and FTOs

5.13 Patrol Procedures Page 165 of 167

How to Complete Part 5 (Sections 1–18)

INSTRUCTIONS TO ADMINISTRATORS

VOLUME 2 OF THE FIELD TRAINING GUIDE CONSISTS OF 18 SECTIONS WHICH MAKE UP PART 5. Each section is provided as a separate file on the POST website (https://www.post.ca.gov/field-training--police-training.aspx). Prior to submitting your FTP Guide to POST for review, you must complete all 18 sections and include them as part of your Guide.

- 1. **Set up:** Keep an unchanged copy of each section file as a master for reference. Make a copy of the file to use for your agency-specific entries.
- 2. Front cover (optional): To keep a hard copy of Volume 2 for internal use, you can add your agency name and date to the front cover.
- 3. For each section (1–18):
 - Open the applicable file and add your agency name and date to the header on page 1. (DO NOT change any other headers or footers or alter any other sections of the file.)
 - Below each table:
 - Part A: Enter applicable references from your agency's Policies & Procedure Manual.
 - Part B: Enter your agency's training details.
- 4. **After completing ALL sections (1–18),** you MUST submit the following materials via flash drive, CD, or DVD to POST for review and approval (do not send printed copies):
 - 1) Your completed FTP Guide
 - 2) FTP Approval Checklist (<u>POST Form 2-230</u>)
 NOTE: Guides submitted without this form *will NOT be reviewed*.
 - 3) Your Department's Policy & Procedure Manual
- 5. MAIL YOUR ELECTRONIC MEDIA TO:

Commission on POST 860 Stillwater Road, Suite 100 West Sacramento, CA 95605 Attn: Basic Training Bureau (BTB)

6. You will receive status notification within 90 days from the date received.

See next page for Instructions to Field Training Officers

5.13 Patrol Procedures Page 166 of 167

How to Complete Part 5 (Sections 1-18)

INSTRUCTIONS TO FIELD TRAINING OFFICERS (FTOs)

VOLUME 2 OF THE FIELD TRAINING GUIDE CONSISTS OF 18 SECTIONS WHICH MAKE UP PART 5. Each section has been customized by your agency administrator(s) to include references to policies and procedures and training details to meet your agency's Field Training Program requirements. Each file is provided as a separate file. For each section (1–18), complete all tables for each topic.

- 1. **Set up:** Keep an unchanged copy of each section file as a master for reference. Make a copy of the file to use for your training sessions.
- 2. Tracking your training sessions:
 - Upon completing each competency, enter the FTO and trainee names and dates, and how the competency was demonstrated, into the applicable tables.
 - Enter any note-worthy comments related to the trainee's performance.
- 3. If trainee requires remedial training:
 - Enter the FTO and trainee names and dates, and how the competency was remediated, to show that each competency was completed.
 - Enter any additional note-worthy comments related to the trainee's performance.
- 4. **Attestation:** After all competencies have been performed, including any remedial training, the primary FTO and Trainee MUST enter their electronic signatures on the Attestation page (see instructions) to verify that the Trainee has completed this portion of the Field Training Program.

End Section

5.13 Patrol Procedures Page 167 of 167

AGENCY: MONTEREY POLICE DEPARTMENT
FIELD TRAINING PROGRAM GUIDE – VOLUME 2

SECTION 14 Investigations/Evidence

14.1 – 14.10 COMPETENCY REQUIREMENTS

	Contents									
14.1 14.2 14.3 14.4 14.5 14.6 14.7	Interviewing and Interrogation Preliminary Investigation Burden of Proof Concepts of Evidence Rules of Evidence Evidence Collection and Preservation Lineups	14.8 Sources of Information 14.9 Subpoenas 14.10 Courtroom Testimony and Demeanor Attestation Instructions to Administrators Instructions to FTOs								

Note to Administrators

In order for POST to review and approve your agency's Field Training Guide, you MUST submit the following electronic files:

- 1) The POST FTP Approval Checklist (Form 2-230)
- 2) Your department's Policy & Procedure Manual
- 3) Your completed Guide (Volumes 1 & 2), including ALL competency requirements covered in Part 5, Sections 1–18.

LIST OF SUBTOPICS

14.1	INTERVIE	EWING AND INTERROGATION	14.6	EVIDENC	E COLLECTION AND PRESERVATION
	14.1.01	Preparing for an Interview		14.6.01	Locating Physical Evidence
	14.1.02	Taking Statements		14.6.02	Weather Conditions
	14.1.03	Contents of a Good Statement		14.6.03	Preserving Evidence
	14.1.04	Miranda Warning		14.6.04	Agency Policy
	14.1.05	Conducting an Interview		14.6.05	Storage of Evidence
14.2	DRELIMII	NARY INVESTIGATION		14.6.06	Taking Evidence to Laboratories and Court
17.2				14.6.07	Chain of Custody/Evidence
		Investigating Cold Crimes		14.6.08	Demonstrate Handling of Evidence
	14.2.02	Crimes Against Property Handling Crimes Against Property	14.7	LINEUPS	
	14.2.04	Crimes Against Persons		14.7.01	Methods for Identifying Suspects
	14.2.05	Handling Crimes Against Persons		14.7.01	Agency Policy and Procedures
	14.2.06	Investigating Specific Crimes		14.7.03	Photographic Identifications
	14.2.07	Serious Injury or Death Scenes		14.7.03	rilotographic identifications
	14.2.08	Evidence Technicians/Criminalists	14.8	SOURCES	OF INFORMATION
	14.2.09	·		14.8.01	Networking with the Community
				14.8.02	Informants
14.3	BURDEN	OF PROOF		14.8.03	Public and Private Records
	14.3.01	Understanding the Burden of Proof	14.9	SUBPOEN	NAS
14.4	CONCEPT	TS OF EVIDENCE		14.9.01	Definition, Authority, and Immunities
	14.4.01	Evidence Definition and Types		14.9.02	Agency Practices
	14.4.02	Evidence and Related Materials	4440	COLIDED	DOM TESTINONY AND DENGENOD
	14.4.03	Purpose of Evidence	14.10		DOM TESTIMONY AND DEMEANOR
	14.4.04	Tests of Admissibility			Professional Demeanor and Appearance
	14.4.05	Witness Qualifications			Pre-Trial Conference
	14.4.06	Privileged Communication			Principles of Effective Testimony
	D. II E C. O.	F FLUDENCE			Dealing with Attorney Personalities
14.5		F EVIDENCE			Courtroom Security Policies and Procedures
		Exclusionary Rule			Perjury and Falsifying Police Reports
	14.5.02	Hearsay Rule		14.10.07	Courtroom Testimony Preparation and Demonstration

5.14 Investigations/Evidence Page **2** of **55**

SECTION	14 INVESTIGATIONS/E	VIDENCE						
	СНЕСК (ONE ONLY:	: PHASE 1 PHAS	E 2	PHASE 3 PI	HASE 4 PHA	SE 5	
Trainee				FTO				
14.1	INTERVIEWING AND INTE	RROGATIC)N					
14.1.01	Preparing for an Interview							
	The trainee shall explain the s	systematic s	steps he/she should take in pre	eparing for	an interview or inte	rrogation.		
Reference(s):						Case # (If applicable)	Incident #
	Received Instruction		Competency Demonstrat	ted	How	Remedia	al Training	How
	When completed, print full name	Date	When completed, print full name	Date	Demonstrated?	When completed, print	full name Date	Remediated?
FTO:					Field Perform Role Play			Field Perform Role Play
Tuoimaa					Written Test			Written Test
Trainee:					☐ Verbal Test			☐ Verbal Test
Comments								
Additional	Information:							
14.1.01	Part A - Reference Agency P	olicies/Proc	cedures, if applicable (600 cha	racters ma	ximum)			□ N/A
	MPD Policy - Investigation	and Prose	cution (Custodial Interrogat	ion Requi	rements)			
	MPD Policy - Temporary C	ustody of J	Iuveniles (Interviewing or In	terrogatin	g Juvenile Suspect	ts)		
14.1.01	Part B - Agency Training Det	ails (field w	ill expand automatically)					
			omprehension of the above	•				
	•	•	atic steps he/she should tak		_			
	 Trainee shall also enter they will be interrogated 	explain the	eir obligation to give the Mir	anda warı	ning before all inte	errogations and to	all juveniles regard	dless of whether
	they will be interrogated							

5.14 Investigations/Evidence Page **3** of **55**

14.1.02	Taking Statements								
	The trainee shall discuss basi	ic rules in state	ment taking and interviewi	ng. These r	ules shall minimally	/ include:			
	A. Asking direct and brief q	uestions: Let t	he person being interviewe	d do	D Putting the ne	rson being interview	ed at ease		
	the majority of the talking		ne person being interviewe			_	n appropriate) from p	aorson hoing	
		_	nbling by the person being		interviewed	ients verbatim (whe	п арргорпасе) пош ј	person being	
	interviewed	v, iviiiiiiiiiiiiiiiiiiiiiiiiiiiiiiiiii	noming by the person being			a or making accumn	tions		
	F. Not improvising or making assumptions C. Avoiding leading questions except when absolutely necessary								
	c. Avoiding leading question	ms except whe	Trabsolutely fiecessary				-	-	
Reference(s	·):						Case # (If applicable)	Incident #	
	Received Instruction		Competency Demonstrat	ed	How Remo		l Training	How	
	When completed, print full name	Date	When completed, print full name	Date	Demonstrated?	When completed, print	full name Date	Remediated?	
FTO:					Field Perform			Field Perform	
					Role Play Written Test			Role Play Written Test	
Trainee:					Verbal Test			Verbal Test	
Comments:									
Additional	Information:								
14.1.02	Part A - Reference Agency Po	olicies/Proced	ures, if applicable (600 chai	racters max	kimum)			□ N/A	
	MPD Policy - Portable Body	v Worn Came	ras (BWC) and Mobile Au	ıdio/Video	(MAV) Recorder	s - (Victim and Wit	ness Statements)		
	,	,		,	((**************************************	,,,,,,,,,,,,,,,,,,,,,,,,,,,,,,,,,,,,,,,		
14.1.02	Part B - Agency Training Deta	ails (field will e	xpand automatically)						
	- Trainee shall demo	onstrate com	orehension of the above	listed polic	CV				
			in statement taking and		•	ematic approach ar	nd discuss at minim	um the above	
	listed rules	22 300.0 . 0.00	and and			and approved of			

5.14 Investigations/Evidence Page 4 of 55

14.1.03	.03 Contents of a Good Statement									
	The trainee shall describe the contents of a good statement. These contents shall minimally include:									
	A. What happened E. How it happened									
	B. When it happened F. Why it happened									
	C. Where it happened G. How many people were involved									
	D. Who it happened to				H. Who else was i	involved				
Reference(s): Case # (If applicable) Inc							Incident #			
	Received Instruction		Competency Demonstrat	ted	How	Remedia	al Training		How	
	When completed, print full name	Date	When completed, print full name	Date	Demonstrated?	When completed, prin	t full name	Date	Remediated?	
FTO:					Field Perform Role Play				Field Perform Role Play	
Trainee:					Written Test				Written Test	
Comments:					☐ Verbal Test				☐ Verbal Test	
comments.										
Additional	Information:									
14.1.03	Part A - Reference Agency P	olicies/Pro	cedures, if applicable (600 cha	racters ma	ximum)				⊠ N/A	
14.1.03	Part B - Agency Training Det	tails (field v	vill expand automatically)							
	- Trainee shall at m	inimum ex	xplain the who, what, why, w	here, and	how of a good st	atement				

5.14 Investigations/Evidence

14.1.04	Miranda Warning The trainee shall explain the i	amification	ns of issuing the Miranda warn	ing and des	scribe when and why	it should or should	not be used	d during ir	nterrogations.
Reference(Case # (If ap		Incident #
	Received Instruction		Competency Demonstra	ted	How	Remedi	al Training		How
	When completed, print full name	Date	When completed, print full name	Date	Demonstrated?	When completed, prin	t full name	Date Re	Remediated?
FTO:					Field Perform Role Play				Field Perform Role Play
Trainee:					☐ Written Test☐ Verbal Test				☐ Written Test☐ Verbal Test
Additional	Information:								
14.1.04	Part A - Reference Agency Po	olicies/Prod	cedures, if applicable (600 cha	racters ma	ximum)				□ N/A
			cution (Custodial Interrogat Iuveniles (Interviewing and I		·	cts)			
		(6: 11							
14.1.04	- Trainee shall expla when he/she should not is	onstrate co in when h sue the M	omprehension of the above e/she is mandated to issue t	the Miran	da warning, when				

5.14 Investigations/Evidence Page 6 of 55

14.1.05	Conducting an Interview Given a situation in which a statement should be taken, the trainee shall properly conduct an interview and satisfactorily summarize the information on the appropriate form.											
Reference(s							Case # (If o	applicable)	Incident #			
	Received Instruction		Competency Demonstrat	ed	How	Remedia	al Training		How			
	When completed, print full name Date When completed, print full name Date When completed, print full name Date						t full name	Date	Remediated?			
FTO:					Field Perform Role Play				Field Perform Role Play			
Trainee:					Written Test Verbal Test				Written Test Verbal Test			
Comments:	: Information:											
Additional	Information:											
14.1.05	Part A - Reference Agency P	olicies/Proc	cedures, if applicable (600 chai	racters max	ximum)				□ N/A			
	MPD Policy - Investigation and Prosecution (Custodial Interrogation Requirements) MPD Policy - Temporary Custody of Juveniles (Interviewing and Interrogating Juvenile Suspects)											
14.1.05	Part B - Agency Training Det	tails (field w	vill expand automatically)									
	- Trainee shall demo	onstrate co	omprehension of the above londuct an interview and com	•		n						

5.14 Investigations/Evidence Page **7** of **55**

14.2	PRELIMINARY INVESTIGAT	ION									
14.2.01	Investigating Cold Crimes										
	The trainee shall properly obt	ain all info	rmation necessary for the com	pletion of a	a thorough prelimina	ary investigation of a	a "cold" crime.				
Reference(s	5):						Case # (If applica	ible)	Incident #		
	Received Instruction		Competency Demonstra	ted	How	Remedia	al Training		How		
	When completed, print full name	Date	When completed, print full name	Date	Demonstrated?	When completed, print	full name Da	ate	Remediated?		
FTO:					Field Perform				Field Perform		
					Role Play Written Test				Role Play Written Test		
Trainee:					☐ Verbal Test				Verbal Test		
Comments:											
Additional	Information:										
14.2.01	Part A - Reference Agency Po	olicies/Pro	cedures, if applicable (600 cha	racters ma	ximum)				□ N/A		
	MPD Policy - Investigation	and Prose	ecution								
	in Broney investigation	aa									
14.2.01	Part B - Agency Training Deta	ails (field w	vill expand automatically)								
	- Trainee shall demo	nstrate c	omprehension of the above	listed poli	CV						
			understanding of a "cold" c	•	-,						
	•		all information necessary f		pletion of a thoro	ugh preliminary ir	nvestigation of	a "c	old" crime, to		
	minimally include:		,			•					
	a. Confirming a crime has in fact occurred										
	b. Receive statements from all known subjects involved										
	c. Collect any available evidence (photographs, video surveillance, weapons used, burglary tools, etc.)										
	•	•	tical Reach flyers, suspect co								
	e. Complete and subi	mit the ap	propriate reports and docui	mentation							

5.14 Investigations/Evidence Page 8 of 55

14.2.02	Crimes Against Property												
	The trainee shall review and explain an officer's responsibilities associated with the preliminary investigation and reporting of in-progress or fresh crimes against property. These responsibilities should minimally include:												
	A. Identity or description of	suspect(s)		E	. Radio broadcas	ts of all known and i	mportant ii	nformatio	n				
	B. Description of loss			F	F. Conducting a witness check								
	C. Direction of flight of susp	pect(s)		(6. Pursuit and/or a	apprehension of sus	pects, if pos	ssible					
	D. Possibility of weapons being involved												
Reference(s	eference(s): Case # (If applicable) Incident #												
	Received Instruction Competency Demonstrated How Remedial Training How												
	When completed, print full name	Date	When completed, print full name	Date	Demonstrated?	When completed, prin	t full name	Date	Remediated?				
FTO:					Field Perform Role Play				Field Perform Role Play				
Trainee:					☐ Written Test☐ Verbal Test				Written Test Verbal Test				
Comments:								•					
Additional	Information:												
14.2.02	Part A - Reference Agency Po	olicies/Proc	edures, if applicable (600 char	acters max	imum)				□ N/A				
	Monterey Police Department Patrol Procedures: 459 PC - Burglary, 484/487/459.5 PC - Shoplifting MPD Policy - Investigation and Prosecution												

5.14 Investigations/Evidence

14.2.02 Part B - Agency Training Details (field will expand automatically)

- Trainee shall demonstrate comprehension of the above listed MPD Patrol Procedures and policy
- Trainee shall explain his/her responsibilities associated with the preliminary investigation and reporting of in-progress or fresh crimes against property, to minimally include:
- a. Identity or description of suspect(s) Collection of suspect identity begins with dispatch. Primary officer should ask pertinent questions of dispatch and relay critical questions for them to ask the caller. Once on scene, he/she shall quickly collect as much suspect information from the victim(s)/witness(es) and relay it to all responding officers.
- b. Description of loss Collect a detailed description of all lost or damaged property (including serial numbers/receipts if available). Photograph all damaged property.
- c. Direction of flight of suspect(s) During his/her initial collection of suspect information, specific details of the suspect(s) last known direction of travel is critical information to provide responding officer so they can begin a systematic area check or set up a calculated perimeter.
- d. Possibility of weapons being involved Collect all information regarding possible weapons or items which could be used as weapons and relay information to responding officers
- e. Radio broadcasts He/she shall broadcast all (non-confidential) important information to responding officers so they can respond accordingly, and dispatch so they can record information with time stamping.
- f. Conducting a witness check He/she shall contact all known witnesses and canvas for additional witnesses to completed a thorough investigation and assist in the apprehension of the suspect(s).
- g. Pursuit and/or apprehension of suspects, if possible Suspect(s) should be apprehended as soon as possible to prevent escape/destruction of evidence. Search/pursuit of suspect(s) should be a coordinated effort with responding and on scene officers.

14.2.03 **Handling Crimes Against Property** Given an in-progress or fresh incident involving a crime against property, the trainee shall properly assess and perform all the objectives necessary to satisfactorily complete the preliminary investigation, including the satisfactory completion of the proper report(s). Case # (If applicable) Incident # Reference(s): **Received Instruction Competency Demonstrated** How **Remedial Training** How **Demonstrated?** Remediated? When completed, print full name Date When completed, print full name Date When completed, print full name Date Field Perform Field Perform FTO: ☐ Role Play Role Play Written Test ☐ Written Test Trainee: Verbal Test Verbal Test Comments:

5.14 Investigations/Evidence Page 10 of 55

Λ	١d٥	٩i	tic	'n	2	П	ln:	fn	r	m	2	+i	'n	n	
-	w	41	LIL	,,,	a			ıu	,,,,,,,,,,,,,,,,,,,,,,,,,,,,,,,,,,,,,,,	ш	ıa	u	u	п	

, , , , , , , , , , , , , , , , , , , ,													
14.2.03	Part A - Reference Agency Po	olicies/Proc	edures, if applicable (600 char	acters max	kimum)			□ N/A					
	Monterey Police Departme MPD Policy - Investigation		Procedures: 459 PC - Burglar cution	ry, 484/48	7/459.5 PC - Shop	lifting							
14.2.03	Part B - Agency Training Deta	ails (field w	ill expand automatically)										
	 Trainee shall demonstrate comprehension of the above listed MPD Patrol Procedures and policy Trainee shall satisfactorily complete the preliminary investigation, follow-up, arrest (if possible), including the satisfactorily completion of the proper reports for an in-progress or fresh incident involving a crime against property. Trainee shall demonstrate proper utilization of back-up officers to assist with investigation 												
14.2.04	against persons. These respo	nsibilities sl	officer's responsibilities associa hould minimally include:	ted with th	•								
	A. Identity or description of					sts of all known and i	important information	on					
	B. Description of injury and				F. Conducting a w								
	C. Direction of flight of susp				G. Pursuit and/or	apprehension of sus	pects, if possible						
	D. Possibility of weapons be	eing involve	ed										
Reference(s):						Case # (If applicable)	Incident #					
	Received Instruction		Competency Demonstrat	ed	How	Remedia	al Training	How					
	When completed, print full name	Date	When completed, print full name	Date	Demonstrated?	When completed, print	full name Date	Remediated?					
FTO:					Field Perform Role Play			Field Perform Role Play					
Trainee:					Written Test Verbal Test			Written Test Verbal Test					
Comments:													

5.14 Investigations/Evidence Page **11** of **55**

Additional Information:

14.2.04	Part A - Reference Agency Policies/Procedures, if applicable (600 characters maximum)	□ N/A
	Monterey Police Department Patrol Procedures: 211 PC - Robbery, 242 PC - Battery, Rape/Sexual Assault Investigation MPD Policy - Investigation and Prosecution MPD Policy - Sexual Assault Investigations MPD Policy - Domestic Violence	
	WIFD Folicy - Dolliestic Violence	

14.2.04 Part B - Agency Training Details (field will expand automatically)

- Trainee shall demonstrate comprehension of the above listed MPD Patrol Procedures and policies
- Trainee shall explain his/her responsibilities associated with the preliminary investigation and reporting of in-progress or fresh crimes against persons, to minimally include:
- a. Identity or description of suspect(s) Collection of suspect identity begins with dispatch. Primary officer should ask pertinent questions of dispatch and relay critical questions for them to ask the caller. Once on scene, he/she shall quickly collect as much suspect information from the victim(s)/witness(es) and relay it to all responding officers.
- b. Description of injury and/or loss Priority should be summoning medical aid for reported injuries. Document/photograph injuries as evidence and reference for report.
- c. Direction of flight of suspect(s) During his/her initial collection of suspect information, specific details of the suspect(s) last known direction of travel is critical information to provide responding officer so they can begin a systematic area check or set up a calculated perimeter.
- d. Possibility of weapons being involved Collect all information regarding possible weapons used, simulated, or seen during the commission of the crime and relay information to responding officers.
- e. Radio broadcasts He/she shall broadcast all (non-confidential) important information to responding officers so they can respond accordingly, and dispatch so they can record information with time stamping.
- f. Conducting a witness check He/she shall contact all known witnesses and canvas for additional witnesses to completed a thorough investigation and assist in the apprehension of the suspect(s).
- g. Pursuit and/or apprehension of suspects, if possible Suspect(s) should be apprehended as soon as possible to prevent escape/additional victims/destruction of evidence. Search/pursuit of suspect(s) should be a coordinated effort with all responding and officers on scene.

5.14 Investigations/Evidence Page 12 of 55

14.2.05	Handling Crimes Against Per	conc											
14.2.03	•		olving a crime against a persor	າ. the trainເ	ee shall properly as	sess and perform all	the objective	es necess	sarv to				
	. •		vestigation, including the satisf	-		•			, , , ,				
Reference(s	Reference(s): Case # (If applicable) Incident #												
							al Training		How				
	When completed, print full name	Date	When completed, print full name	Date	Demonstrated?	When completed, print	full name	Date	Remediated?				
FTO:					Field Perform Role Play				☐ Field Perform☐ Role Play				
Turinga					Written Test				☐ Written Test				
Trainee:					☐ Verbal Test				☐ Verbal Test				
Comments	:												
Additional	Information:												
14.2.05	Part A - Reference Agency Po	olicies/Proc	cedures, if applicable (600 char	racters max	rimum)				□ N/A				
			Procedures: 211 PC - Robber			evual Assault Inves	tigation						
	MPD Policy - Investigation			y, 242 i C	- battery, Nape/3	exual Assault lilve:	stigation						
	MPD Policy - Sexual Assaul												
	MPD Policy - Domestic Vio	ence											
14.2.05	Part B - Agency Training Deta	ails (field w	ill expand automatically)										
	- Trainee shall demonstrate comprehension of the above listed MPD Patrol Procedures and policies												
			objectives necessary to satis			•	on. includin	g the sa	tisfactory				
	•		f an incident involving a crim					_	•				

person reporting injury or complaint of pain.

5.14 Investigations/Evidence Page **13** of **55**

14.2.06	.2.06 Investigating Specific Crimes											
	The trainee shall explain the st	eps to take	while investigating various cr	imes agains	t persons, includin	g:						
	A. Rape/Sexual assault			С	Child Abuse							
	B. Robbery			E	. Elder Abuse							
	C. Kidnapping			F	. Felonious assau	ult						
Reference(s	5):						Case # (If applicable)	Incident #				
	Received Instruction		Competency Demonstrat	ed	How Rer		al Training	How				
	When completed, print full name	Date	When completed, print full name	Date	Demonstrated?	When completed, prin	t full name Date	Remediated?				
FTO:					☐ Field Perform☐ Role Play			Field Perform Role Play				
Trainee:					☐ Written Test☐ Verbal Test			Written Test Verbal Test				
Comments:												
Additional	Information:											
14.2.06	Part A - Reference Agency Po	licies/Proce	edures, if applicable (600 chai	racters max	imum)			□ N/A				
	Monterey Police Department Patrol Procedures: 211 PC - Robbery, 242 PC - Battery, Rape/Sexual Assault Investigation MPD Policy - Investigation and Prosecution; MPD Policy - Sexual Assault Investigations; MPD Policy - Domestic Violence MPD Policy - Adult Abuse; MPD Policy - Child Abuse MPD Policy - Prison Rape Elimination											
14.2.06	2.06 Part B - Agency Training Details (field will expand automatically)											
14.2.06												
			mprehension of the above l s to take while investigating			•	vinclude the shove	lict				
	- Hairiee Shall explai	ii tile step:	s to take writte investigating	s various C	illies agailist per	sons, to minimidally	include the above	1151				

5.14 Investigations/Evidence Page **14** of **55**

14.2.07	2.07 Serious Injury or Death Scenes The trainee shall discuss the steps to take initially at a scene where a serious injury or death has occurred. These steps shall minimally include:											
	The trainee shall discuss the s	teps to take	e initially at a scene where a se	rious injury	or death has occur	red. These steps sha	all minimally include:					
	A. Preserving the scene, incl	luding the re	estriction of unauthorized polic	e D	. Making proper n	notifications						
	personnel	Ü	,	Е	•	physical evidence						
	B. Determining the need for	first aid an	d summoning medical assistan	ce _{F.}		· -	or possible witnesse	s as				
	C. Identifying and apprehen	ding suspec	t(s), if possible		appropriate	_	•					
Reference(s	·):						Case # (If applicable)	Incident #				
	Received Instruction Competency Demonstrated How Remedial Training How											
	When completed, print full name	Date	When completed, print full name	Date	Demonstrated?	When completed, print	full name Date	Remediated?				
FTO:					☐ Field Perform☐ Role Play			Field Perform Role Play				
					Role Play Written Test			Written Test				
Trainee:					☐ Verbal Test			☐ Verbal Test				
Comments:												
Additional	Information:											
14.2.07	Part A - Reference Agency Po	olicies/Proc	edures, if applicable (600 char	acters max	imum)			□ N/A				
	MPD Policy - Death Investig	gation										
	•	_	uveniles (Suicide Attempt, D	eath or Se	rious Injury of a J	uvenile)						
	MPD Policy - Medical Aid a	nd Respon	se									
14.2.07	Part B - Agency Training Deta	ails (field wi	ll expand automatically)									
	- Trainee shall demo	nstrate co	mprehension of the above I	isted polic	ies							
			s he/she is to take initially a			jury or death has o	occurred, to minim	ally include				
	the above listed steps		,				,	•				
			an initial death scene canno		,		•					
	also remember that his/he	r demeand	or, empathy, and profession	alism can l	nave an everlastin	ig effect on the sui	rvivors and victim's	families.				

5.14 Investigations/Evidence Page 15 of 55

14.2.08	8 Evidence Technicians/Criminalists											
	The trainee shall recognize wh	at types of	f situations require the skills of	an evidenc	e technician or crim	inalist.						
Reference(s):						Case # (If a	pplicable)	Incident #			
	Received Instruction Competency Demonstrated How Rer								How			
	When completed, print full name Date When completed, print full name Date When completed,							Date	Remediated?			
FTO:					Field Perform Role Play				Field Perform Role Play			
Trainee:					☐ Written Test☐ Verbal Test				☐ Written Test☐ Verbal Test			
Comments:												
Additional	Information:											
14.2.08	Part A - Reference Agency Po	licies/Pro	cedures, if applicable (600 char	racters max	kimum)				□ N/A			
	MPD Policy - Officer-Involv	ed Shooti	ngs and Deaths									
	MPD Policy - Death Investig	gation (Su	spected Homicide)									
	MPD Policy - Sexual Assaul	_										
	MPD Policy - Restoration o	f Firearm	Serial Numbers									
14.2.08	2.08 Part B - Agency Training Details (field will expand automatically)											
	 Trainee shall demonstrate comprehension of the above listed policies Trainee shall recognize what types of situations require the skills of an evidence technician or criminalist. Trainee shall minimally discuss the policies listed above. 											

5.14 Investigations/Evidence Page **16** of **55**

14.2.09	Preliminary Investigations											
	The trainee shall demonstrate	the ability	to conduct thorough and com	plete prelii	minary investigation	S.						
Reference(s):						Case # (If ap)	plicable)	Incident #			
	Received Instruction		Competency Demonstrat	ed	How	Remedia	l Training		How			
	When completed, print full name	Date	When completed, print full name	Date	Demonstrated?	When completed, print	full name	Date	Remediated?			
FTO:					☐ Field Perform☐ Role Play				Field Perform Role Play			
Trainee:					Written Test Verbal Test				Written Test Verbal Test			
Comments:												
Additional	Information:											
14.2.09	Part A - Reference Agency Po	licies/Prod	edures, if applicable (600 char	acters max	imum)				□ N/A			
	MPD Policy - Investigation	and Prose	cution									
14.2.09	Part B - Agency Training Deta	ils (field w	ill expand automatically)									
111103												
	 Trainee shall demonstrate comprehension of the above listed policy Trainee shall satisfactorily conduct a thorough and complete preliminary investigation following MPD procedure and policy 											

5.14 Investigations/Evidence Page 17 of 55

14.3	BURDEN OF PROOF										
14.3.01	Understanding the Burden of Proof The trainee shall define the term "burden of proof" and determine whether the burden of proof falls upon the prosecution or defense during a criminal trial in the following situations: A. Criminal Guilt D. Double jeopardy as a defense B. Corpus delicti C. Jurisdiction E. Self-defense as a defense F. Insanity as a defense										
Reference(s):						Case # (If ap	oplicable)	Incident #		
	Received Instruction Competency Demonstrated How Remedial Training How										
	When completed, print full name	Date	When completed, print full name	Date	Demonstrated?	When completed, print	full name	Date	Remediated?		
FTO:					Field Perform				Field Perform		
					Role Play Written Test				Role Play Written Test		
Trainee:					☐ Verbal Test				☐ Verbal Test		
Comments:											
Additional	Information:										
14.3.01	Part A - Reference Agency Po	licies/Proce	edures, if applicable (600 chard	acters max	imum)				⊠ N/A		
14.3.01	Part B - Agency Training Details (field will expand automatically)										
			understanding of the term 'b explain why) whether the bu		•	prosecution or defe	ense during	g a crimiı	nal trial in the		

5.14 Investigations/Evidence Page 18 of 55

14.4	CONCEPTS OF EVIDENCE									
14.4.01	Evidence Definition and Typ	es								
	The trainee shall review the t	erm "evide	nce" as defined by California la	ıw, and red	cognize the various o	concepts of evidence	e, including	; :		
	A. Direct evidence				B. Indirect/Circum	stantial evidence				
							Case # (If o	applicable)	Incident #	
Reference	(s): Evidence Codes <u>140</u> and <u>410</u>						.,,			
	Received Instruction Competency Demonstrated How						al Training		How	
	When completed, print full name	Date	When completed, print full name	Date	Demonstrated?	When completed, print	full name	Date	Remediated?	
FTO:					Field Perform Role Play				Field Perform Role Play	
Trainee:					☐ Written Test				☐ Written Test	
Comments	·-				☐ Verbal Test				☐ Verbal Test	
Comments	·.									
Additiona	l Information:									
14.4.01	Part A - Reference Agency F	olicies/Pro	cedures, if applicable (600 cha	ıracters m	aximum)				⊠ N/A	
		-			·					
14.4.01	.4.01 Part B - Agency Training Details (field will expand automatically)									
	- Trainee shall be able to explain the California Law definition of the term "evidence".									
			rarious concepts of evidence							
		U == 1.70 .		,	,					

5.14 Investigations/Evidence Page 19 of 55

14.4.02	Evidence and Related Materials The trainee shall discuss and give examples of the following evidence and related materials:											
	A. Fruits of a crime B. Instrumentalities of a crim	-	nes of the following evidence a		C. Contraband							
Reference(s	5):						Case # (If o	applicable)	Incident #			
	Received Instruction Competency Demonstrated How Reme								How			
	When completed, print full name	Date	When completed, print full name	Date	Demonstrated?	When completed, prin	t full name	Date	Remediated?			
FTO:					Field Perform Role Play				Field Perform Role Play			
Trainee:					☐ Written Test☐ Verbal Test				☐ Written Test☐ Verbal Test			
Comments				,				•				
Additional	Information:											
14.4.02	Part A - Reference Agency Po	licies/Pro	edures, if applicable (600 char	acters max	rimum)				⊠ N/A			
14.4.02	Part B - Agency Training Deta	ails (field w	ill expand automatically)									
	- Trainee shall give examples of the following evidence and related materials:											
	a. Fruits of the crime - Stolen items such as money or personal property											
	•		- Any object used in the com	mission o	f a crime such as a	a gun						
	c. Contraband - Illega	l items su	ch as controlled substances									

5.14 Investigations/Evidence Page **20** of **55**

14.4.03	03 Purpose of Evidence										
	The trainee shall explain the	e purposes	for offering evidence in court ir	ncluding:							
	A. As an item of proof				C. To rehabilitate	a witness					
	B. To impeach a witness				D. To assist in det	ermining sentence					
Reference(s	·):						Case # (If applicable)	Incident #			
	Received Instruction Competency Demonstrated How Remedial Tra							How			
	When completed, print full name	Date	When completed, print full name	Date	Demonstrated?	When completed, print	t full name Date	Remediated?			
FTO:					Field Perform Role Play			Field Perform Role Play			
Trainee:					Written Test			Written Test			
Comments:					☐ Verbal Test			☐ Verbal Test			
Additional	Information:										
14.4.03	Part A - Reference Agency P	olicies/Pro	cedures, if applicable (600 char	racters max	rimum)			⊠ N/A			
14.4.03	4.03 Part B - Agency Training Details (field will expand automatically)										
	- Trainee shall explain the	purposes	or offering evidence in cour	t to minim	ally include the al	bove list					

5.14 Investigations/Evidence Page **21** of **55**

14.4.04 Reference(Tests of Admissibility The trainee shall explain the tests which an item of evidence must successfully pass before it may be admitted into any criminal court, including that the evidence must: A. Be relevant to the matter in issue B. Be competently presented in court Case # (If applicable) Incident #										
	Received Instruction Competency Demonstrated How Remedial Training										
	When completed, print full name	Date	When completed, print full name	Date	Demonstrated?	When completed, print	full name Date	Remediated?			
FTO:					Field Perform			Field Perform			
					Role Play Written Test			Role Play Written Test			
Trainee:					☐ Verbal Test			☐ Verbal Test			
Comments	Comments:										
Additiona	I Information:										
14.4.04	Part A - Reference Agency	Policies/Pro	ocedures, if applicable (600 cho	aracters m	aximum)			⊠ N/A			
14.4.04	.04 Part B - Agency Training Details (field will expand automatically)										
	- Trainee shall explain wh	at is requi	red to make evidence admis	sible into	any criminal court	, to minimally incl	ude the above list				

5.14 Investigations/Evidence Page 22 of 55

14.4.05	Witness Qualifications											
	The trainee shall identify at I	least three	of the following as qualification	ns that a w	itness must meet be	efore testifying in a c	riminal trial in the S	tate of California:				
	A. Know the difference bet	tween right	and wrong		D. Testify only to	those facts that are	nersonal knowledge	(with the				
	B. Understand his/her duty	_	•			nose areas covered b		•				
		-					,					
	C. Possess the ability to ex be understood	press minse	elf/herself concerning the matt	er to								
	be understood							T				
Reference(s)	eference(s): Evidence Code 701 Incident #											
	Received Instruction	Remedia	l Training	How								
	When completed, print full name	Date	When completed, print full name	Date	Demonstrated?	When completed, print	full name Date	Remediated?				
FTO:					Field Perform			Field Perform				
-					Role Play Written Test			Role Play Written Test				
Trainee:					☐ Verbal Test			☐ Verbal Test				
Comments:							·					
Additional	Information:											
14.4.05	Part A - Reference Agency P	olicies/Pro	cedures, if applicable (600 cha	racters mo	ıximum)			⊠ N/A				
14.4.05	Part B - Agency Training Details (field will expand automatically)											
	- Trainee shall demonstrat criminal trial in the State of		anding that at least three of a	the above	e listed qualification	ons must be met in	order for a witne	ss to testify in a				

5.14 Investigations/Evidence Page 23 of 55

14.4.06	4.4.06 Privileged Communication											
	The trainee shall explain the	privileged of	communication rule and provic	le example	s to include:							
	A. Husband and wife				C. Clergyperson a	and confessor						
	B. Attorney and client				D. Physician and p	patient						
Reference(s	Reference(s): Evidence Codes 950, 970, 980, 990, and 1030 Incident #											
	Received Instruction Competency Demonstrated How Rem								How			
	When completed, print full name	Date	When completed, print full name	Date	Demonstrated?	When completed, print	full name	Date	Remediated?			
FTO:					Field Perform Role Play				Field Perform Role Play			
Trainee:					Written Test				Written Test			
Comments:					☐ Verbal Test				☐ Verbal Test			
Additional	Information:											
14.4.06 Part A - Reference Agency Policies/Procedures, if applicable (600 characters maximum) N/A												
14.4.06	Part B - Agency Training Det	t <mark>ails (field</mark> w	vill expand automatically)									
	 4.06 Part B - Agency Training Details (field will expand automatically) - Trainee shall explain why some communication is considered privileged and provide examples, to minimally include the above list 											
	- Trainee Shall explain why	some cor	illiullication is considered p	rivileged a	iliu provide exam	pies, to minimally	include th	e above ii	St			

5.14 Investigations/Evidence Page **24** of **55**

14.5	RULES OF EVIDENCE										
14.5.01	Exclusionary Rule										
	The trainee shall describe the	effects of	the "Exclusionary Rule" upon p	police actio	ns and procedures in	n the following area	s:				
	A. Civil rights				C. Possibility of fal	se arrest					
	B. Inadmissible evidence										
Reference(s	5):						Case # (If a	oplicable)	Incident #		
	Received Instruction		Competency Demonstrated		How	Remedia	l Training		How		
	When completed, print full name	Date	When completed, print full name	Date	Demonstrated?	When completed, print	full name	Date	Remediated?		
FTO:					Field Perform Role Play				Field Perform Role Play		
Trainee:					☐ Written Test☐ Verbal Test				☐ Written Test☐ Verbal Test		
Comments											
Additional	Information:										
14.5.01	Part A - Reference Agency Po	olicies/Proc	cedures, if applicable (600 chai	racters ma	ximum)				⊠ N/A		
14.5.01	Part B - Agency Training Deta	ails (field w	ill expand automatically)								
	- Trainee shall explain how his/her actions and procedures can either make evidence or statements admissible in court, or have them										
	deemed inadmissible due t	o imprope	er practice								
	- Trainee shall also f	ocus on ci	vil rights and the possibility	of false ar	rests						

5.14 Investigations/Evidence Page 25 of 55

14.5.02	·											
	The trainee shall define the	Hearsay Ru	le and give examples of except	ions to the	rule, including:							
	A. Spontaneous statement	:S			C. Confessions							
	B. Admissions				D. Dying declarati	ons						
Reference(s	s): Evidence Codes <u>1200</u> and <u>12</u> 3	20					Case # (If o	applicable)	Incident #			
	Received Instruction		Competency Demonstrat	ted	How	Remedia	al Training		How			
	When completed, print full name	Date	When completed, print full name	Date	Demonstrated?	When completed, print	t full name	Date	Remediated?			
FTO:					Field Perform Role Play				Field Perform Role Play			
Trainee:					Written Test				Written Test			
Comments					☐ Verbal Test				☐ Verbal Test			
Additional Information: 14.5.02 Part A - Reference Agency Policies/Procedures, if applicable (600 characters maximum) N/A												
14.5.02	Part B - Agency Training De	tails (field v	vill expand automatically)									
14.3.02	 Part B - Agency Training Details (field will expand automatically) Trainee shall demonstrate capability to testify in court with a sound knowledge of the given case Trainee shall define the Hearsay Rule and give examples of exceptions to the rule, to minimally include: a. Spontaneous statements - A statement relating to a startling event or condition, made while the declarant was under the stress of excitement that it caused. b. Admissions - Any out of court statement(s) that acknowledge guilt or liability. c. Confessions - A formal statement admitting that one is guilty of a crime d. Dying declarations - A statement made under belief of certain or impending death, and the statement concerns the causes or circumstances of impending death. 											

5.14 Investigations/Evidence Page **26** of **55**

14.6	EVIDENCE COLLECTION A	ND PRESE	RVATION					
14.6.01	Locating Physical Evidence							
	The trainee shall search a cri	me scene a	nd locate physical evidence thr	ough the u	ise of an organized r	nethod which may i	include:	
	A. Strip				C. Spiral			
	B. Quadrant				•			
							Case # (If applicable) Incident #
Reference(s	s):						case ii (i) applicable	, meident ii
	Received Instruction		Competency Demonstrat	ed	How	Remedi	al Training	How
	When completed, print full name	Date	When completed, print full name	Date	Demonstrated?	When completed, prin	t full name Date	Remediated?
FTO:					Field Perform Role Play			Field Perform Role Play
					Written Test			Written Test
Trainee:					☐ Verbal Test			☐ Verbal Test
Comments	:							
Additional	Information:							
14.6.01	Part A - Reference Agency P	olicies/Pro	cedures, if applicable (600 chai	racters ma	ximum)			⊠ N/A
14.6.01	Part B - Agency Training Det	ails (field w	rill expand automatically)					
	- Trainee shall search a cri	me scene a	and located physical evidenc	e through	the use of an orga	anized method inc	cluding:	
			e scene into strips approxim	_			_	his method is
	best for outdoor searches			•				
	b. Quadrant - He/she	shall divid	de the scene into quadrants	that are s	earch individually.	This search is bes	t for smaller area	s such as a
	bedroom or vehicle.							
	•		e person. He/she walks in a		ashion from the ou	ter point of the cr	rime scene towar	ds the central
	point. He/she shall not sta	rt at the co	enter as evidence may be de	stroyed.				

5.14 Investigations/Evidence Page **27** of **55**

14.6.02	Weather Conditions The trainee shall explain and	Weather Conditions The trainee shall explain and/or demonstrate the methods for preserving evidence at a crime scene in fair and inclement weather.											
Reference(s):						Case # (If ap	pplicable)	Incident #				
	Received Instruction		Competency Demonstrat	ed	How	Remedia	al Training		How				
	When completed, print full name	Date	When completed, print full name	Date	Demonstrated?	When completed, prin	t full name	Date	Remediated?				
FTO:					Field Perform Role Play				Field Perform Role Play				
Trainee:					☐ Written Test☐ Verbal Test				☐ Written Test☐ Verbal Test				
Comments:													
Additional	Information:												
14.6.02		olicies/Prod	cedures, if applicable (600 char	racters max	ximum)				⊠ N/A				
14.6.02	Part B - Agency Training Det	ails (field w	ill expand automatically)										
	Part B - Agency Training Details (field will expand automatically) - Trainee shall explain (and or demonstrate if possible) the methods for preserving evidence at a crime scene in fair and inclement weather. - This may include preserving blood evidence during rainy weather, or loose item evidence (such as bullet casing or clothing) during windy weather.												

5.14 Investigations/Evidence Page 28 of 55

14.6.03	Preserving Evidence The trainee shall demonstrat possible to the same condition		y to properly preserve evidence found.	e in a way t	hat ensures it is reco	eived by the examin	ing authority or cour	t in as nearly as
Reference(s	5):						Case # (If applicable)	Incident #
	Received Instruction		Competency Demonstrat	ted	How	Remedia	Remedial Training	
	When completed, print full name	Date	When completed, print full name	Date	Demonstrated?	When completed, print	full name Date	Remediated?
FTO:					Field Perform Role Play			Field Perform Role Play
Trainee:					☐ Written Test☐ Verbal Test			☐ Written Test☐ Verbal Test
Additional 14.6.03	Information:		cedures, if applicable (600 cha	racters ma.	ximum)			□ N/A
14.6.03	Part B - Agency Training Det	ails (field w	vill expand automatically)					
	Trainee shall ensureTrainee shall expla	re all evide	omprehension of the above ence is collected in a manner Is provided by MPD for evid nderstanding of MPD Chain	r that will ence colle	preserve it as near	monstrate compet	ent use of these to	ools

5.14 Investigations/Evidence Page **29** of **55**

14.6.04	Agency Policy										
	The trainee shall review and	explain the	agency's policies and procedu	res regardi	ng the following:						
	A. Handling controlled sub	stances			D. Depositing fire	arms, miscellaneous	weapons, ar	nd explo	sives		
	B. Depositing property, evi	dence, and	money		E. Withdrawing and returning property						
	C. Calling out Crime Scene Investigators and/or detectives to process a crime scene										
Reference(s): Case # (If applicable) Incident #											
	Received Instruction		Competency Demonstrat	ed	How	Remedia	l Training	How			
	When completed, print full name	Date	When completed, print full name	Date	Demonstrated?	When completed, print	full name	Date	Remediated?		
FTO:					Field Perform Role Play				Field Perform Role Play		
Trainee:					Written Test				Written Test		
					☐ Verbal Test				☐ Verbal Test		
Comments											
Additional	Information:										
14.6.04	Part A - Reference Agency P	olicies/Pro	cedures, if applicable (600 cha	racters ma	ximum)				□ N/A		
	MPD Policy - Property and Evidence										
	MPD Policy - Death Investigation										
MPD Policy - Officer-Involved Shootings and Deaths											

5.14 Investigations/Evidence Page **30** of **55**

14.6.04 Part B - Agency Training Details (field will expand automatically)

- Trainee shall demonstrate comprehension of the above listed policy and explain MPD policy and procedures regarding the following:
- a. Handling controlled substances He/she shall not presumptive test any suspected narcotic or dangerous drug without supervisor approval. At no time shall he/she test any substance which he/she has a reasonable suspicion, based on specific facts or circumstances, contains fentanyl.
- b. Depositing property, evidence, and money Items shall be documented, packaged with an evidence label and stored in a designated evidence locker. Money shall be counted in the presence of a supervisor and the envelope initialed by the booking officer and the supervisor. A Watch Commander shall be contacted for cash in excess of \$1000 for verification.
- c. Calling out detectives to process a crime scene High profile cases, such as suspected homicide or officer-involved shootings, require the investigations division involvement
- d. Depositing firearms, miscellaneous weapons, and explosives All firearms shall be unloaded and rendered safe with zip tie or other similar item before being put in a gun box. The box will be left unsealed. Property tag with serial number shall be affixed to the gun box. He/she shall complete a CLETS entry form and turn it into Records for data entry as soon as possible. Magazines and ammunition are to be booked separately.
- e. Withdrawing and returning property The Property and Evidence PST designated by the Police Records/Detention Supervisor, shall authorize the disposition or release of all evidence and property coming into the care and custody of the Department. Any employee receiving property shall be responsible for such property until it is properly returned to property or properly released to another authorized person or entity. The release and return of all property shall be properly noted in the RMS property module.

4.6.05	Storage of Evidence										
	The trainee shall explain the	provisions	of the agency's rules, policies, a	ind proced	ures regarding the s	storage of evidence.					
Reference(s	Reference(s): Case # (If applicable) Incident #										
	Received Instruction		Competency Demonstrat	ed	How	Remedia	l Training		How		
	When completed, print full name	Date	When completed, print full name	Date	Demonstrated?	When completed, print	full name	Date	Remediated?		
FTO:					Field Perform				Field Perform		
F10.					☐ Role Play				Role Play		
Trainee:					☐ Written Test				☐ Written Test		
Trainee:					☐ Verbal Test				☐ Verbal Test		
Comments:											

5.14 Investigations/Evidence Page 31 of 55

Additional Information:

14.6.05	Part A - Reference Agency Policies/Procedures, if applicable (600 characters maximum)	□ N/A
	MPD Policy - Property and Evidence	

14.6.05 Part B - Agency Training Details (field will expand automatically)

- Trainee shall demonstrate comprehension of the above listed policy
- Trainee shall explain MPD's rules, policies, and procedures regarding storage of evidence. All property must be booked prior to the employee going off-duty unless otherwise approved by a supervisor. Employees booking property shall observe the following guidelines:
- a. If the item is found property, complete a property receipt describing each item separately, listing all serial numbers, owner's name, finder's name, and other identifying information or markings.
- b. Mark each item of evidence with the booking employee's initials and the date booked on the evidence seal, using the appropriate method so as not to deface or damage the value of the property.
- c. Complete an evidence/property tag and attach it to each package or envelope in which the property is stored.
- d. For items that are found property or taken for safekeeping, the original property receipt shall be submitted with the case report. A copy shall be placed in the designated slot of temporary evidence locker #23.
- e. When the property is an item of evidence and too large to be placed in a locker, the item may be retained in the secure MPD lab. If the item is found property or being held for safekeeping, the item may be placed in the outside storage facility.
- f. When completing RMS data entry for any item, note the location the property is stored in the "Misc Info" field in the RMS system for each individual item.

5.14 Investigations/Evidence Page 32 of 55

14.6.06	Taking Evidence to Laborato The trainee shall review and		ourt agency's policies and procedur	es regardir	ng taking evidence to	o laboratory examir	nation facilities an	d court.			
Reference(s	;):						Case # (If applicab	le) Incident #			
	Received Instruction		Competency Demonstrat	ed	How	Remedia	al Training	How			
	When completed, print full name	Date	When completed, print full name	Date	Demonstrated?	When completed, print	t full name Date	Remediated?			
FTO:					Field Perform Role Play			Field Perform Role Play			
Trainee:		ļ			☐ Written Test ☐ Verbal Test			☐ Written Test☐ Verbal Test			
Comments:											
Additional	Information:										
14.6.06	Part A - Reference Agency Po	olicies/Pro	cedures, if applicable (600 chai	racters ma	ximum)			□ N/A			
	MPD Policy - Property and	Evidence									
14.6.06	Part B - Agency Training Det	ails (field w	vill expand automatically)								
			omprehension of the above		•						
	•		policy and procedures regard			•					
			e laboratory - The Property a					•			
	•	nd time into the RMS property module and the request for laboratory analysis. The lab forms will be transported with the property to the xamining laboratory. The original copy of the lab form will remain with the evidence and the copy will be returned to the Records Section for									
	filing with the case.										
	_	ce to cour	t - Officers desiring property	for court	shall contact the F	Property and Evid	ence - Police Ser	vices Technician			
	(PST) at least one business	Transfer of evidence to court - Officers desiring property for court shall contact the Property and Evidence - Police Services Technician at least one business day prior to the court day, if possible.									

5.14 Investigations/Evidence Page **33** of **55**

14.6.07	Chain of Custody/Evidence The trainee shall explain the n	neaning of	"chain of custody" or "chain of	f evidence.'	,,			
Reference(s):						Case # (If applicable)	Incident #
	Received Instruction	D :	Competency Demonstrate		How Demonstrated?		al Training	How Remediated?
FTO: Trainee:	When completed, print full name	Date	When completed, print full name	Date	Field Perform Role Play Written Test Verbal Test	When completed, print	t full name Date	Field Perform Role Play Written Test Verbal Test
Comments:								
Additional	Information:							
14.6.07	Part A - Reference Agency Po	olicies/Pro	cedures, if applicable (600 char	racters max	kimum)			□ N/A
	MPD Policy - Property and	Evidence						
14.6.07	Part B - Agency Training Deta	ails (field w	vill expand automatically)					
24.0.07	 Trainee shall demo Trainee shall explain the security of physical evices Per MPD policy, and 	onstrate co in the mea dence. ny employe	omprehension of the above landing of "chain of custody", see who first comes into possesignated property locker or	for examp	le: The unbroken	retain such prope	erty in his/her posse	ession until it is

5.14 Investigations/Evidence Page **34** of **55**

14.6.08	Demonstrate Handling of Evidence Given a crime situation in which any form of evidence is recovered, the trainee shall collect, preserve, and deliver the evidence, and properly complete all necessary forms (property reports, evidence tags, etc.) in order to document the chain of custody.									
Reference(s	5):						Case # (If	applicable)	Incident #	
	Received Instruction		Competency Demonstrat	ed	How	Remedia	l Training		How	
	When completed, print full name	Date	When completed, print full name	Date	Demonstrated?	When completed, print	full name	Date	Remediated?	
FTO:					Field Perform Role Play				Field Perform Role Play	
-					Written Test				Written Test	
Trainee:					☐ Verbal Test				☐ Verbal Test	
Additional	Additional Information:									
14.6.08	Part A - Reference Agency P	olicies/Pro	cedures, if applicable (600 cha	racters mo	ıximum)				□ N/A	
	MPD Policy - Property and Evidence									
14.6.08	Part B - Agency Training Det	ails (field w	vill expand automatically)							
	 Part B - Agency Training Details (field will expand automatically) Trainee shall demonstrate comprehension of the above listed policy Trainee shall satisfactorily collect, process and book evidence, all while maintaining proper chain of command per MPD policy 									

5.14 Investigations/Evidence Page **35** of **55**

14.7	LINEUPS									
14.7.01	Methods for Identifying Sus	pects								
	The trainee shall explain tech	nnical meth	ods for identifying suspects, inc	cluding:						
	A. Field show-up				C. Identification k	it				
	B. Photo identification				D. Artist's concept	tion				
Reference(s	;):						Case # (If ap	pplicable)	Incident #	
	Received Instruction		Competency Demonstrat	ed	How	Remedia	al Training		How	
	When completed, print full name	Date	When completed, print full name	Date	Demonstrated?	When completed, prin	t full name	Date	Remediated?	
FTO:					Field Perform Role Play				Field Perform Role Play	
-					Written Test				Written Test	
Trainee:					☐ Verbal Test				☐ Verbal Test	
Comments:										
Additional	Information:									
14.7.01	Part A - Reference Agency P	olicies/Pro	cedures, if applicable (600 chai	racters ma	ximum)				□ N/A	
	MPD Policy - Eyewitness Id	dentificatio	on							
	, ,									
14.7.01	Part B - Agency Training Det	ails (field w	vill expand automatically)							
	- Trainee shall demonstrate comprehension of the above listed policy									
	- Trainee shall explain technical methods for identifying suspects, including the two most commonly used MPD methods:									
	a. Field show-up - Field identification: A live presentation of a single individual to a witness following the commission of a criminal									
		•	g or eliminating the person a			o for the more	of idop+if	ag on alte	minating as	
	b. Photo identificationindividual as the suspect.	ori - Photog	graphic lineup: Presentation	or pnotog	raphs to a witnes	s for the purpose (or identityir	ig or eiir	ninating an	
	marviadai as the suspect.									

5.14 Investigations/Evidence Page **36** of **55**

14.7.02	Agency Policy and Procedures							
	The trainee shall review and exp	plain the age	ency policy and procedure(s	s), including	admonitions, for co	enducting the following	g types of line-ups	:
	A. In custody				C. Photographic			
	B. In the field							
Reference(s	5):					С	Case # (If applicable)	Incident #
	Received Instruction		Competency Demonstrat	ed	How	Remedial Tr	raining	How
	When completed, print full name	Date	When completed, print full name	Date	Demonstrated?	When completed, print full	I name Date	Remediated?
FTO:					Field Perform			Field Perform
					Role Play Written Test			Role Play Written Test
Trainee:					☐ Verbal Test			☐ Verbal Test
Comments:								
Additional	Information:							
14.7.02	Part A - Reference Agency Poli	cies/Proced	ures, if applicable (600 cha	racters ma	kimum)			□ N/A
	MPD Policy - Eyewitness Idea	ntification						
	, ,							
14.7.02	Part B - Agency Training Detail	s (field will e	xpand automatically)					
	- Trainee shall demon	strate com	orehension of the above	listed noli	~v			
			y and procedures, includi			ting the following type	pes of line-ups:	
			custody, all in-person lir					ounty DDA
	working the specific case and	•		•			•	,
	b. In the field - Officers	shall follow	v the Field Identification	Considera	tions as listed in th	ne MPD Policy - Eyew	vitness Identifica	tion policy
	c. Photographic - Office	ers shall fol	low the Photographic Lin	eup and L	ive Lineup Conside	erations as listed in t	he MPD Policy -	Eyewitness
	Identification policy							
		•	nd demonstrate recital o	-		rtment Photographic	c/In-Person Line	up Admonition
	as written on the Monterey	Police Depa	rtment Photographic/In-	Person Lir	neup Report			

5.14 Investigations/Evidence Page **37** of **55**

14.7.03	.03 Photographic Identifications									
	The trainee shall explain and	or demons	strate the following procedures	for a phot	ographic identificati	ion:				
	A. Use of multiple photos			(C. Control of the si	ituation				
	B. Witness instructions			[D. Similar appeara	nces				
Reference(s):						Case # (If o	ipplicable)	Incident #	
	Received Instruction		Competency Demonstrat	ed	How	Remedia	al Training		How	
	When completed, print full name	Date	When completed, print full name	Date	Demonstrated?	When completed, print	full name	Date	Remediated?	
FTO:					Field Perform Role Play				Field Perform Role Play	
Trainee:					Written Test				Written Test	
	 (field will expand automatically)				☐ Verbal Test				☐ Verbal Test	
Comments	jiela wiii expana aatomaticany)									
Additional	Additional Information:									
14.7.03	Part A - Reference Agency Po	olicies/Proc	cedures, if applicable (600 char	acters max	imum)				□ N/A	
	MPD Policy - Eyewitness Id	entificatio	n							
14.7.03	Part B - Agency Training Deta	ails (field w	ill expand automatically)							
			omprehension of the above li	•	•					
			e following procedures for a		•					
	a. Use of multiple photos - Six individual photographs shall be used to create a photo line-up									
	b. Witness instructions - He/she shall read verbatim the Monterey Police Department Photographic/In-Person Lineup Admonition directly from the Monterey Police Department Photographic/In-Person Lineup Report form.									
		•	she shall give the clear instru			nsure these instruc	ctions are	followed		
		-	uals in the lineup should rea						e witness and	
			avoid causing any person to		•			,		

5.14 Investigations/Evidence Page **38** of **55**

14.8	SOURCES OF INFORMATION	V								
14.8.01	Networking with the Commu The trainee shall discuss the in	=	e of identifying and developing	sources of	information through	n networking with pe		nity.		
Reference(s	·):						Case # (If applicable)	Incident #		
	Received Instruction		Competency Demonstrat	ted	How	Remedial	Training	How		
	When completed, print full name	Date	When completed, print full name	Date	Demonstrated?	When completed, print f	full name Date	Remediated?		
FTO:					Field Perform Role Play			Field Perform Role Play		
Trainee:					☐ Written Test☐ Verbal Test			Written Test Verbal Test		
Comments	(field will expand automatically)			•	. "		1			
	Information:									
14.8.01	Part A - Reference Agency Po	licies/Proc	cedures, if applicable (600 char	acters max	imum)			□ N/A		
	MPD Policy - Community Re	elations								
14.8.01	.01 Part B - Agency Training Details (field will expand automatically)									
	- Trainee shall demo	nstrate co	mprehension of the above I	isted polic	cy .					
	- Trainee shall discuss the importance of developing sources of information through networking with persons in the community to									
	minimally include: a. Creating a desire within the community to assist law enforcement									
	_		community to assist law ento tact when investigating crim							
			te the community members							

5.14 Investigations/Evidence Page **39** of **55**

14.8.02	02 Informants										
	The trainee shall describe ted	chniques fo	r identifying and developing "ir	formants,	" including:						
	A. The hazards of divulging	too much i	nformation to informants		B. The danger of b	oreaking confidentia	lities				
Reference(s):						Case # (If a	ipplicable)	Incident #		
	Received Instruction		Competency Demonstrat	ed	How	Remedia	l Training		How		
	When completed, print full name	Date	When completed, print full name	Date	Demonstrated?	When completed, print	full name	Date	Remediated?		
FTO:					Field Perform Role Play				Field Perform Role Play		
Tuoinaa	☐ Written Test								Written Test		
Trainee:	rainee: Verbal Test Verbal Test										
	Comments (field will expand automatically)										
14.8.02	Information: Part A - Reference Agency P	olicies/Pro	cedures, if applicable (600 cha	racters ma	uximum)				□ N/A		
1410102		Oncies, i re	cedures, ii applicable (000 cha	racters inc	XIIIIGIII)						
	MPD Policy - Informants										
14.8.02 Part B - Agency Training Details (field will expand automatically)											
	 Trainee shall demonstrate comprehension of the above listed policy Trainee shall describe techniques for identifying and developing "informants", to minimally include the above list 										

5.14 Investigations/Evidence Page **40** of **55**

14.8.03	Public and Private Records The trainee shall explain the types of public and private records that may be of assistance when collecting investigative information.									
Reference(s):						Case # (If applicable)	Incident #		
	Received Instruction		Competency Demonstrat	ed	How	Remedia	al Training	How		
	When completed, print full name	Date	When completed, print full name	Date	Demonstrated?	When completed, prin	t full name Date	Remediated?		
FTO:					Field Perform Role Play			Field Perform Role Play		
Trainee:					Written Test Verbal Test			Written Test Verbal Test		
Comments	(field will expand automatically)		!!	L			1			
Additional	Additional Information:									
14.8.03	Part A - Reference Agency Po	licies/Pro	cedures, if applicable (600 char	acters max	rimum)			□ N/A		
	MPD Policy - Investigation a	and Prose	ecution							
14.8.03	Part B - Agency Training Deta	i ils (field w	vill expand automatically)							
			omprehension of the above I		•					
	- Trainee shall explain the types of public and private records that may be of assistance when collecting investigative information, to									
	minimally include: a. Computers and digital evidence									
	b. Social media and in									
	c. Cellular communica									

5.14 Investigations/Evidence Page **41** of **55**

14.9	SUBPOENAS										
14.9.01	Definition, Authority, and In The trainee shall define the t		ena" and describe the authorit	ty and imm	unities associated v	with the subpoena, i	ncluding:				
	A. Who may exercise the positionB. Who may serve a subpositC. How a subpoena is serve	ena ed			E. What immunities from arrest are granted to a person traveling in answer to a subpoenaF. How a subpoena is enforced						
	D. Who is subject to the power of a subpoena Case # (If applicable) Incident #										
Reference(s	s): 						() : ; ; ; ; ; ; ; ; ; ; ; ; ; ; ; ; ; ;				
	Received Instruction Competency Demonstrated How Demonstrated? When completed, print full name Date Date Date Date Date Date Date Dat							How Remediated?			
	when completed, print full name	Date	when completed, print full name	Date	Field Perform	When completed, print	t full name Date	Field Perform			
FTO:					Role Play			Role Play			
Trainee:	written Test										
	Comments (field will expand automatically) Additional Information:										
14.9.01	Part A - Reference Agency Po	olicies/Proc	edures, if applicable (600 char	acters max	imum)			□ N/A			
	MPD Policy - Subpoenas ar	nd Court A _l	opearances								
	in 2 i one, outpetitudes										
14.9.01	Part B - Agency Training Deta	ails (field wi	ill expand automatically)								
	 Part B - Agency Training Details (field will expand automatically) Trainee shall demonstrate comprehension of the above listed policy Trainee shall define the term "subpoena", minimally defining it as a written legal order directing a person to appear in court to give testimony, show specified records, etc. Trainee shall describe the authority and immunities associated with the subpoena, including the above list 										

5.14 Investigations/Evidence Page **42** of **55**

14.9.02	Agency Practices										
	The trainee shall review and	explain the	agency's practices and policies	s concernin	g the subpoena pro	cess.					
Reference(s):											
	Received Instruction		Competency Demonstra	ted	How	Remedia	al Training		How		
	When completed, print full name	Date	When completed, print full name	Date	Demonstrated?	When completed, print	full name Date		Remediated?		
FTO:					Field Perform				Field Perform		
					Role Play Written Test				Role Play Written Test		
Trainee:					☐ Verbal Test				☐ Verbal Test		
Comments	Comments (field will expand automatically)										
Additional	Information:										
14.9.02	Part A - Reference Agency Po	olicies/Prod	cedures, if applicable (600 chai	racters max	rimum)				☐ N/A		
	MPD Policy - Subpoenas and Court Appearances										

5.14 Investigations/Evidence Page **43** of **55**

14.9.02 Part B - Agency Training Details (field will expand automatically)

- Trainee shall demonstrate comprehension of the above listed policy
- Trainee shall explain MPD's practices and policy concerning the subpoena process, to minimally include:
- a. MPD Witness Coordinator electronically receives subpoenas from either the prosecution, defense or DMV for criminal cases.
- b. MPD Witness Coordinator serves the employee with a subpoena by placing it in his/her assigned MPD mailbox
- c. MPD Witness Coordinator then enters the subpoena/date schedule into PlanIt. PlanIt will notify the employee via email or text message. The employee is then required to acknowledge the subpoena through this notification
- d. Trainee should understand times when they are protected from subpoenas, such as primary and secondary vacations, bereavement leave, "full restriction" Worker's Compensation, etc.
- e. Trainee shall understand the process for submitting a memorandum to the Assistant Chief of Police, via proper chain of command, requesting to be excused from a subpoenaed appearance (Per MPD Policy Subpoenas and Court Appearances, Procedure 3230). When an employee has received a subpoena and believes that they may be unable to appear as subpoenaed, the employee should immediately contact an on-duty Department supervisor for guidance. If the supervisor believes that the circumstances presented by the employee justify that the employee request to be excused from the subpoenaed appearance, the supervisor shall direct the employee to prepare said memorandum outlining the detailed basis of that justification and other pertinent information, including a copy of the subpoena.

14.10	COURTROOM TESTIMONY AND DEMEANOR										
14.10.01	Professional Demeanor and Appearance										
	The trainee shall explain the	value of im	pressive and professional court	room dem	eanor and appeara	nce.					
Reference(s):											
	Received Instruction		Competency Demonstrat	ed	How	Remedia	Remedial Training				
	When completed, print full name	Date	When completed, print full name	Date	Demonstrated?	When completed, prin	t full name	Date	Remediated?		
FTO:					Field Perform				Field Perform Role Play		
Trainee:					Role Play Written Test Verbal Test				Role Play Written Test Verbal Test		
Comments	(field will expand automatically)										

5.14 Investigations/Evidence Page 44 of 55

Additional Information:

14.10.01	Part A - Reference Agency Policies/Procedures, if applicable (600 characters maximum)	N/A
	MPD Policy - Subpoenas and Court Appearances MPD Policy - Uniform Regulations	
14.10.01	Part B - Agency Training Details (field will expand automatically)	
	- Trainee shall demonstrate comprehension of the above listed policies	
	- Trainee shall explain the value of impressive and professional courtroom demeanor and appearance. Trainee shall explain MPD pol	licy
	as it relates to courtroom demeanor and appearance, to include:	
	When appearing in court, members shall:	
	a. Be punctual and prepared to proceed immediately with the case for which they are scheduled to appear.	
	b. Dress in the department uniform or business attire.	
	c. Observe all rules of the court in which they are appearing and remain alert to changes in the assigned courtroom where their matter	er is
	to be heard.	

14.10.02	Pre-Trial Conference The trainee shall explain the value of a pre-trial conference with the prosecuting attorney. This shall minimally include:									
	A. Refreshing the officer's memory B. Coordination of efforts									
Reference(s):										
	Received Instruction Competency Demonstrated How Remedial Tr				l Training		How			
	When completed, print full name	Date	When completed, print full name	Date	Demonstrated?	When completed, print	full name	Date	Remediated?	
FTO:					☐ Field Perform ☐ Role Play				Field Perform Role Play	
Trainee:					☐ Written Test☐ Verbal Test				☐ Written Test☐ Verbal Test	
Comments (field will expand automatically)									

5.14 Investigations/Evidence Page **45** of **55**

Additional Information:

14.10.02	Part A - Reference Agency Po	olicies/Proc	edures, if applicable (600 char	acters max	rimum)				□ N/A
	MPD Policy - Subpoenas and Court Appearances								
14.10.02	Part B - Agency Training Deta	ails (field w	ill expand automatically)						
			omprehension of the above I		•				
			e of meeting with the prose ory - In addition to reviewing					م بیروا	nough time
			he prosecuting attorney. Thi						
			eting with the prosecuting at	•		•	rdinate a plan	of ap	proach for the
	trial and prepare him/her f	or any pla	nned questioning the attorn	ey has pre	epared for him/he	r.			
14.10.03	Principles of Effective Testim								
14.10.05	•	•	inciples of effective testimony.	These prin	ciples shall minimal	ly include:			
	A. Honesty		,	•	D. Objectivity	•			
	B. Clarity			1	E. Poise				
	C. Brevity								
Reference(s):						Case # (If applie	cable)	Incident #
	Received Instruction		Competency Demonstrat	ed	How	Remedia	al Training		How
	When completed, print full name	Date	When completed, print full name	Date	Demonstrated?	When completed, prin	t full name	Date	Remediated?
FTO:					Field Perform Role Play				Field Perform Role Play
Trainee:					☐ Written Test☐ Verbal Test				☐ Written Test☐ Verbal Test
Comments	(field will expand automatically)								

5.14 Investigations/Evidence Page **46** of **55**

Additional Information:

14.10.03	Part A - Reference Agency Policies/Procedures, if applicable (600 characters maximum)	□ N/A
	MPD Policy - Subpoenas and Court Appearances	

14.10.03 Part B - Agency Training Details (field will expand automatically)

- Trainee shall demonstrate comprehension of the above listed policy
- Trainee shall explain principles of effective testimony, to minimally include:
- a. Honesty Effective and ethical law enforcement depends on honest testimony. His/her right to testify requires complete honesty.
- b. Clarity Presenting quality testimony requires him/her to present a clear representation of observations, actions and other description of evidence.
- c. Brevity Testimony can become ineffective if it is drawn out or contains impertinent information. It is important to keep testimony brief and concise.
- d. Objectivity Quality testimony contains factual information. He/she should remain objective and not include opinions unless asked or as a court documented expert in the given issue
- e. Poise He/she should maintain professional composure. A case is not won with emotion, it is won with well prepared testimony and professionalism

5.14 Investigations/Evidence Page 47 of 55

14.10.04	Dealing with Attorney Personalities The trainee shall explain the value of furnishing testimony in a professional manner, even when confronted with attorneys that are:									
	A. Irate D. Argumentative									
	B. Offensive E. Overly friendly									
	C. Threatening									
Reference(s,	Case # (If applicable) Incident #									
	Received Instruction	l Training		How						
	When completed, print full name	Date	When completed, print full name	Date	Demonstrated?	When completed, print	full name	Date	Remediated?	
FTO:					Field Perform				Field Perform	
					Role Play Written Test				Role Play Written Test	
Trainee:	(field will expand automatically)				☐ Verbal Test				☐ Verbal Test	
Additional	Additional Information:									
14.10.04										
14.10.04	Part B - Agency Training Deta	ails (field wi	II expand automatically)							
	 Trainee shall understand they will be challenged by defense attorneys. Not all questioning will be favorable for the officer nor will the demeanor of the defense attorney always be pleasant. Trainee shall understand that courtroom examination is not personal and aggressive attitude or questioning should not be taken as such, and should not affect his/her response(s)/professionalism. Trainee shall explain the value of furnishing testimony in a professional manner, even when confronted with attorneys that are behaving 									

5.14 Investigations/Evidence Page **48** of **55**

in an unprofessional manner such as the above list.

14.10.05	0.05 Courtroom Security Policies and Procedures									
	The trainee shall become familiar with local courtroom security policies and procedures such as:									
	A. Prisoner Escort C. Screening of Courtroom Audience									
	B. Prisoner Restraint			1	D. Disturbance Pro	ocedures				
Reference(Reference(s): Case # (If applicable) Incident #									
	Received Instruction		Competency Demonstrat	ted	How	Remedia	al Training	How		
	When completed, print full name	Date	When completed, print full name	Date	Demonstrated?	When completed, print	t full name Date	Remediated?		
FTO:					Field Perform Role Play			Field Perform Role Play		
Trainee:					☐ Written Test☐ Verbal Test			☐ Written Test☐ Verbal Test		
Comments	(field will expand automatically)									
Additional	Information:									
14.10.05	Part A - Reference Agency Po	olicies/Proc	edures, if applicable (600 char	racters max	kimum)			⊠ N/A		
14.10.05	4.10.05 Part B - Agency Training Details (field will expand automatically)									
	- Trainee shall demonstrate ability to practice sound courtroom security. He/she shall monitor how the court escorts/restrains prisoners, screen the audience within a courtroom when entering (just as you would on the street), and be familiar with disturbance procedures (what is his/her role).									

5.14 Investigations/Evidence Page **49** of **55**

14.10.06	Perjury and Falsifying Police Reports									
	The trainee shall recognize that perjury and the falsification of police reports are crimes, and may result in the following consequences:									
	A. Criminal and civil action against the officer C. Irreparable damage to the prosecution of a case									
	B. Irreparable damage to the	•			-	ivil actions against th		50		
	b. Treparable damage to tr	ic officer 3	creatority (brady List)		b. Ividy result in c	ivii actions against ti			r .	
Reference(s):						Case # (If a	ıpplicable)	Incident #	
	Received Instruction		Competency Demonstrat	ed	How	Remedia	al Training		How	
	When completed, print full name	Date	When completed, print full name	Date	Demonstrated?	When completed, print	t full name	Date	Remediated?	
FTO:					Field Perform				Field Perform	
					Role Play Written Test				Role Play Written Test	
Trainee:					☐ Verbal Test				☐ Verbal Test	
Comments	(field will expand automatically)									
Additional	Information:									
14.10.06	Part A - Reference Agency Po	licies/Proc	edures, if applicable (600 char	acters max	imum)				□ N/A	
	MPD Policy - Brady Material Disclosure									

5.14 Investigations/Evidence Page **50** of **55**

14.10.06 Part B - Agency Training Details (field will expand automatically)

- Trainee shall demonstrate comprehension of the above listed policy
- Trainee shall recognize the ramifications of perjury or falsification of police reports. Trainee shall recognize these actions are crimes and can result in serious consequences including:
- a. Criminal and civil action against him/her He/she can be sued civilly and can be charged with Ca Penal Code 118 (Perjury) and or 118.1 (False police report)
- b. Irreparable damage to the officer's credibility (Brady List) Any officer who has had issues of credibility, dishonesty or has been engaged in an act of moral turpitude or criminal conduct can be placed on the "Brady List" which can affect his/her ability to testify in court. If an officer cannot testify in court they are unable to perform their full duties.
- c. Irreparable damage to the prosecution of a case Any dishonestly within testimony or report documentation will destroy the prosecution of a case.
- d. May result in civil actions against the agency He/she shall remember they are always representing the Monterey Police Department and his/her unlawful actions can bring civil action against the MPD and the City of Monterey. It is always better to risk losing a criminal case with honest testimony than to falsify any information in an attempt to win the case.

14.10.07	Courtroom Testimony Preparation and Demonstration The trainee shall demonstrate the ability to prepare and furnish courtroom testimony in such a manner as to promote professionalism and the administration of justice.										
Reference(s,	Reference(s): Case # (If applicable) Incident #										
	Received Instruction		Competency Demonstrat	ted	How	Remedia	Training		How		
	When completed, print full name	Date	When completed, print full name	Date	Demonstrated?	When completed, print	full name	Date	Remediated?		
FTO:					Field Perform Role Play				Field Perform Role Play		
Trainee:					☐ Written Test☐ Verbal Test				Written Test Verbal Test		
Comments (field will expand automatically)										

5.14 Investigations/Evidence Page 51 of 55

Additional Information:

14.10.07	Part A - Reference Agency Policies/Procedures, if applicable (600 characters maximum)	□ N/A
	MPD Policy - Subpoenas and Courtroom Appearances	

14.10.07 Part B - Agency Training Details (field will expand automatically)

- Trainee shall demonstrate comprehension of the above listed policy
- Trainee shall demonstrate ability to prepare for courtroom testimony according to MPD procedure/policy. Trainee shall obtain copies of reports, request evidence (if needed), make proper communication with the district attorney's office and satisfactorily refresh his/her memory to the case. He/she shall maintain professional demeanor within the courthouse and courtroom and furnish courtroom testimony in such a manner as to promote professionalism and the administration of justice.

See next page for Attestation

Part 5 - Section 14: Investigation/Evidence

ATTESTATION FOR SECTION 14

TO ENTER YOUR ELECTRONIC SIGNATURE:

- Click on the 'X' in the signature line to activate the signature field > Right click and select "Sign" from the menu.
- Click on "Select Image" > Locate your signature file > Click "Open" to place your signature (date appears automatically).
- Enter your full name next to your signature.

YOUR ELECTRONIC SIGNATURES VERIFY that the Field Training Officer (FTO) and Trainee attest to the following:

- 1. The FTO(s) provided all instruction, training, and related feedback/comments to the Trainee in accordance with the agency's training requirements for this portion of the Field Training Program.
- 2. The Trainee demonstrated all competencies required for this portion of the Field Training Program.
- 3. If remedial training was performed, the results were reviewed by the appropriate FTO(s) and accepted by the Trainee.
- 4. The final evaluation of the Trainee's performance for this portion of the Field Training Program were approved by the FTO(s) and accepted by the Trainee.

5.14 Investigations/Evidence

Primary Field Training Officer:	Print Full Name:	
X		
Trainee:	Print Full Name:	

IMPORTANT: After signing the Attestation, the file will be "locked" and **CANNOT BE MODIFIED**. If you need to make changes, both signatures must be removed and re-entered after the final revisions have been made.

To remove the electronic signature: Right click on the signature line > Select "Remove" from the menu.

See the following pages for Instructions to Administrators and FTOs

5.14 Investigations/Evidence

How to Complete Part 5 (Sections 1–18)

INSTRUCTIONS TO ADMINISTRATORS

VOLUME 2 OF THE FIELD TRAINING GUIDE CONSISTS OF 18 SECTIONS WHICH MAKE UP PART 5. Each section is provided as a separate file on the POST website (https://www.post.ca.gov/field-training--police-training.aspx). Prior to submitting your FTP Guide to POST for review, you must complete all 18 sections and include them as part of your Guide.

- 1. **Set up:** Keep an unchanged copy of each section file as a master for reference. Make a copy of the file to use for your agency-specific entries.
- 2. **Front cover** (optional): To keep a hard copy of Volume 2 for internal use, you can add your agency name and date to the front cover.
- 3. For each section (1–18):
 - Open the applicable file and add your agency name and date to the header on page 1. (DO NOT change any other headers or footers or alter any other sections of the file.)
 - Below each table:
 - Part A: Enter applicable references from your agency's Policies & Procedure Manual.
 - Part B: Enter your agency's training details.
- 4. **After completing ALL sections (1–18),** you MUST submit the following materials via flash drive, CD, or DVD to POST for review and approval (do not send printed copies):
 - 1) Your completed FTP Guide
 - FTP Approval Checklist (<u>POST Form 2-230</u>)
 NOTE: Guides submitted without this form will NOT be reviewed.
 - 3) Your Department's Policy & Procedure Manual
- 5. MAIL YOUR ELECTRONIC MEDIA TO:

Commission on POST 860 Stillwater Road, Suite 100 West Sacramento, CA 95605 Attn: Basic Training Bureau (BTB)

6. You will receive status notification within 90 days from the date received.

See next page for Instructions to Field Training Officers

5.14 Investigations/Evidence Page 54 of 55

How to Complete Part 5 (Sections 1-18)

INSTRUCTIONS TO FIELD TRAINING OFFICERS (FTOs)

VOLUME 2 OF THE FIELD TRAINING GUIDE CONSISTS OF 18 SECTIONS WHICH MAKE UP PART 5. Each section has been customized by your agency administrator(s) to include references to policies and procedures and training details to meet your agency's Field Training Program requirements. Each file is provided as a separate file. For each section (1–18), complete all tables for each topic.

- 1. **Set up:** Keep an unchanged copy of each section file as a master for reference. Make a copy of the file to use for your training sessions.
- 2. Tracking your training sessions:
 - Upon completing each competency, enter the FTO and trainee names and dates, and how the competency was demonstrated, into the applicable tables.
 - Enter any note-worthy comments related to the trainee's performance.
- 3. If trainee requires remedial training:
 - Enter the FTO and trainee names and dates, and how the competency was remediated, to show that each competency was completed.
 - Enter any additional note-worthy comments related to the trainee's performance.
- 4. **Attestation:** After all competencies have been performed, including any remedial training, the primary FTO and Trainee MUST enter their electronic signatures on the Attestation page (see instructions) to verify that the Trainee has completed this portion of the Field Training Program.

End Section

5.14 Investigations/Evidence Page 55 of 55

SECTION 15

Tactical Communication/Conflict Resolution

15.1 – 15.4 COMPETENCY REQUIREMENTS

	Contents					
15.1	Tactical Communications					
15.2	Handling Disputes (General)					
15.3	Civil Disputes					
15.4	Repossessions					
List of	Subtopics					
Attestation						
Instructions to Administrators						
Instruc	tions to FTOs					

Note to Administrators

In order for POST to review and approve your agency's Field Training Guide, you MUST submit the following electronic files:

- 1) The POST FTP Approval Checklist (Form 2-230)
- 2) Your department's Policy & Procedure Manual
- 3) Your completed Guide (Volumes 1 & 2), including ALL competency requirements covered in Part 5, Sections 1–18.

LIST OF SUBTOPICS

15.1 TACTICAL COMMUNICATION

15.1.01 Verbal and Nonverbal Cues 15.1.02 Benefits of Tactical Communication 15.1.03 Demonstration of Tactical Communication 15.1.04 Deflection Techniques 15.1.05 Five-Step Process for Generating Voluntary Compliance 15.2 HANDLING DISPUTES (GENERAL) 15.2.01 Basic Responsibilities at the Scene of a Dispute 15.2.02 Social Service Organizations 15.2.03 Inherent Dangers to Officers 15.2.04 Separating Parties in a Dispute 15.2.05 Private Person Arrest Procedures 15.2.06 Use of Different Techniques

15.3 CIVIL DISPUTES

15.3.01	Agency Policy on Landlord-Tenant Disputes
15.3.02	California Law and Agency Procedures Regarding Landlord- Tenant Disputes
15.3.03	Agency Policy on Labor-Management Disputes
15.3.04	Policing Problems During Labor-Management Disputes
15.3.05	Small Claims Court
15.3.06	Handling a Civil Dispute

15.4 REPOSSESSIONS

15.4.01 Rules and Agency Policy Regarding Repossessions

15.2.07 Handling a Dispute Situation

15 TACTICAL COMMU	NICATIO	N/CONFLICT RESOLUTION						
CHECK	ONE ONLY	: PHASE 1 PHAS	E 2 1	PHASE 3 P	HASE 4 PHA	SE 5		
			FTO					
								<u> </u>
TACTICAL COMMUNICATI	ION							
	v tactical co	mmunication involves both pro	ofessional d	emeanor and word	ls (verbal and nonve	rbal cues).		
ce(s): Case # (If applicable) Incident #							Incident #	
·/·								
Received Instruction	1	' '	Competency Demonstrated		Remedial Training		How	
Signature	Date	Signature	Date		Signature		Date	Remediated?
				Role Play				☐ Field Perform☐ Role Play
				☐ Written Test☐ Verbal Test				☐ Written Test☐ Verbal Test
	1							
Information:								
Part A - Reference Agency P	olicies/Pro	cedures, if applicable (600 cha	racters max	imum)				⊠ N/A
	TACTICAL COMMUNICATION Verbal and Nonverbal Cues The trainee shall discuss how Received Instruction Signature Information:	TACTICAL COMMUNICATION Verbal and Nonverbal Cues The trainee shall discuss how tactical co Received Instruction Signature Date Information:	TACTICAL COMMUNICATION Verbal and Nonverbal Cues The trainee shall discuss how tactical communication involves both pro Received Instruction Competency Demonstrate Signature Date Signature Information:	TACTICAL COMMUNICATION Verbal and Nonverbal Cues The trainee shall discuss how tactical communication involves both professional description: Received Instruction Competency Demonstrated Signature Date Signature Date Information:	CHECK ONE ONLY: PHASE 1 PHASE 2 PHASE 3 P FTO TACTICAL COMMUNICATION Verbal and Nonverbal Cues The trainee shall discuss how tactical communication involves both professional demeanor and word: Received Instruction Competency Demonstrated How Demonstrated? Received Instruction Signature Date Field Perform Role Play Written Test Verbal Test Verbal Test	CHECK ONE ONLY: PHASE 1 PHASE 2 PHASE 3 PHASE 4 PHA FTO TACTICAL COMMUNICATION Verbal and Nonverbal Cues The trainee shall discuss how tactical communication involves both professional demeanor and words (verbal and nonverbal): Received instruction Competency Demonstrated How Demonstrated? Signature Field Perform Role Play Written Test Verbal Test Verbal Test Information:	CHECK ONE ONLY: PHASE 1 PHASE 2 PHASE 3 PHASE 4 PHASE 5 FTO TACTICAL COMMUNICATION Verbal and Nonverbal Cues The trainee shall discuss how tactical communication involves both professional demeanor and words (verbal and nonverbal cues). Case # (f a) Received Instruction Competency Demonstrated How Demonstrated? Signature Signature Date Signature Date Field Perform Role Play Written Test Verbal Test Information:	CHECK ONE ONLY: PHASE 1 PHASE 2 PHASE 3 PHASE 4 PHASE 5 FTO TACTICAL COMMUNICATION Verbal and Nonverbal Cues The trainee shall discuss how tactical communication involves both professional demeanor and words (verbal and nonverbal cues). Received Instruction Competency Demonstrated How Demonstrated? Signature Date Signature Date Signature Signature Pield Perform Role Play Written Test Verbal Test Verbal Test Professional demeanor and words (verbal and nonverbal cues).

15.1.01 Part B - Agency Training Details (field will expand automatically)

- Trainee shall discuss how tactical communication involves both professional demeanor and words.
- Trainee shall understand that uncooperative subjects or stressful situations do not always warrant an escalated physical/verbal response. In many cases, the situation can be resolved with calm authority. Maintaining a professional and controlled approach will not only allow him/her to make sound decisions, but it will gain respect from the public.
- Officer safety is always priority but officer safety does not translate to an over officious approach. Using tactical communication can deescalate situations and potentially prevent the need for use of force or physical engagement.

15.1.02	Benefits of Tactical Commu	nication							
	The trainee shall identify and	d explain th	e benefits of tactical communic	cation, inclu	ding:				
	A. Enhanced safety (reduced likelihood of physical confrontation and injury) B. Enhanced professionalism (decreased citizen complaints, person professional stress, and civil liability)								s, personal and
Reference(reference(s):							pplicable)	Incident #
	Received Instruction	1	Competency Demonstra	ted	How	Remedial Training		How	
	Signature	Date	Signature	Date	Demonstrated?	Signature		Date	Remediated?
FTO:					Field Perform				Field Perform
					Role Play Written Test				Role Play Written Test
Trainee:					Verbal Test				Verbal Test
Comments					<u> </u>				
Additional	Information:								
15.1.02	Part A - Reference Agency P	olicies/Pro	cedures, if applicable (600 cha	racters max	imum)				⊠ N/A
		•	, ,		,				

15.1.02	Part B - Agency	Training Details	(field will	expand automatically)
---------	-----------------	------------------	-------------	-----------------------

- Trainee shall discuss how tactical communication can enhance safety through de-escalation and verbally gained compliance, and enhance professionalism which will result in a decrease of citizen complaints, personal and professional stress, and civil liability.

15.1.03	Demonstration of Tactical	Communica	ation					
ı	The trainee shall demonst	rate an abilit	ty to perform in a calm, profession	onal demea	nor while de-escal	ating hostilities or co	nflicts (i.e., without r	esorting to
i	physical violence).		, to periodical and a sum, periodical and a sum of the				()	
	physical violence,.						•	
Reference(s	;):						Case # (If applicable)	Incident #
	Received Instruction		Competency Demonstrated		How	Remedial Training		How
ı	Signature	Date	Signature	Date	Demonstrated?	Signature	Date	Remediated?
FTO:	I				Field Perform			Field Perform
					Role Play			Role Play
Trainee:	I				Written Test			Written Test
	<u> </u>				☐ Verbal Test			☐ Verbal Test
Comments:								
Additional	Information:							
15.1.03	Part A - Reference Agency	Policies/Pro	ocedures, if applicable (600 chai	racters max	kimum)			⊠ N/A
					,			<u>~ ×</u> ,
15.1.03	Part B - Agency Training D	etails (field)	will expand automatically)					
	Tuoinee chell de		allillitation also seedlets a situati		tipal aanaman mis		بان اموام برام ساخت	-1
			ability to de-escalate a situati	•			•	
	 Trainee shall ma 	iintain a cal	Im and professional demeand	or and not	allow his/her em	otions or personal	feelings to affect hi	is/her actions

15.1.04	Deflection Techniques							
	The trainee shall explain an professional language that				s in response to ver	bal abuse. Every wor	d that follows "but" s	should be
	A. "I appreciate that, but registration, and proof			icle	B. "I understand	that, but I need you	to move your vehicle.	<i>"</i>
Reference(s	5):						Case # (If applicable)	Incident #
	Received Instruction	n	Competency Demo	nstrated	How	Remedia	al Training	How
	Signature	Date	Signature	Date	Demonstrated?	Signature	Date	Remediated?
FTO:					Field Perform Role Play			Field Perform Role Play
Trainee:					☐ Written Test☐ Verbal Test			☐ Written Test☐ Verbal Test
Comments:								
Additional	Information:							
15.1.04	Part A - Reference Agency	Policies/Pro	ocedures, if applicable (600	ocharacters mo	ıximum)			⊠ N/A
15.1.04	Part B - Agency Training De	tails (field v	vill expand automatically)					
		nonstrate t	ability to deflect verbal a echniques such as those		-			rbal abuse to

15.1.05	Five-Step Process for General	ating Volun	tary Compliance						
	Given a scenario or an actua process:	l incident ir	volving an uncooperative subj	ect(s), the t	rainee shall be able	to generate volunta	ry compliance using	the five-step	
	A. Ask (Ethical Appeal) – The comply by simply being	-	s given an opportunity to volur mply	ıtarily	 Confirm (Practice Appeal) – Provides one last opportunity for voluntary compliance. For example, 				
			The "why" questions are answ of the law, policy, or rationale		"Is there anything I can say to gain your cooperation at this time?" E. Act (Take appropriate action)				
	C. Present Options (Person	nal Appeal)	– Explain possible options						
Reference(s	;):						Case # (If applicable)	Incident #	
	Received Instruction	T _	Competency Demonstra	1	How Demonstrated?		Remedial Training		
FTO:	Signature	Date	Signature	Date	Field Perform Role Play Written Test	Signature	Date	Remediated? Field Perform Role Play Written Test	
Trainee:					Verbal Test			☐ Written Test☐ Verbal Test	
Comments:									
Additional	Information:								
15.1.05	5.1.05 Part A - Reference Agency Policies/Procedures, if applicable (600 characters maximum)								

15.1.05 Part B - Agency Training Details (field will expand automatically)

- Trainee shall handle an incident involving an uncooperative subject(s) and generate voluntary compliance using the five-step process. The five-step process includes:
- a. Ask the subject and give them an opportunity to voluntarily comply
- b. Set the context and tell the subject why you are asking for compliance
- c. Present the subject with possible options
- d. Confirm the subject's stance and provide one last opportunity for voluntary compliance
- e. Take appropriate action in the absence of voluntary compliance (physical detention, psychiatric hold, arrest)

15.2	HANDLING DISPUTES (GENERAL)									
15.2.01	Basic Responsibilities at the	Scene of a	Dispute							
	The trainee shall explain an	officer's ba	sic responsibilities at the scene	of a dispute	. These responsibil	ities shall minimally	include:			
	A. Remaining impartial			F	Suggesting solu	utions to the probler	n			
	B. Preserving the peace			(G. Offering appropriate referrals					
	C. Determining whether or	r not a crim	e has been committed	H	•	rest as a reasonable	alternative if a crime	has been		
	D. Conducting an investiga	tion if a cri	me has been committed.	committed						
	E. Providing safety to individuals and property									
Reference(s):							Case # (If applicable)	Incident #		
	Received Instruction									
	Received Instruction		Competency Demonstrat	ed	How	Remedia	al Training	How		
	Received Instruction Signature	Date	Competency Demonstrat	ed Date	How Demonstrated?	Remedia Signature	al Training Date	How Remediated?		
FTO:		1			Demonstrated? Field Perform			Remediated? Field Perform		
		1			Demonstrated?			Remediated?		
FTO: Trainee:		1			Demonstrated? Field Perform Role Play			Remediated? Field Perform Role Play		
	Signature	1			Demonstrated? Field Perform Role Play Written Test			Remediated? Field Perform Role Play Written Test		
Trainee:	Signature	1			Demonstrated? Field Perform Role Play Written Test			Remediated? Field Perform Role Play Written Test		
Trainee:	Signature	1			Demonstrated? Field Perform Role Play Written Test			Remediated? Field Perform Role Play Written Test		

Additional	Information:								
15.2.01	Part A - Reference Agency P	olicies/Pro	cedures, if applicable (600 chai	racters max	rimum)				⊠ N/A
15.2.01	Part B - Agency Training Det	ails (field w	vill expand automatically)						
	 Trainee shall explain his/her basic responsibilities at the scene of a dispute. Trainee shall explain his/her understanding of the above listed responsibilities at the scene of a dispute 								
15.2.02	The trainee shall identify various social service organizations that are available within the city or county to render assistance in dispute situations. These organizations shall minimally include those dealing with: A. Public health B. Alcohol problems C. Family counseling and child guidance D. Drug problems E. Humane Society/Society for the Prevention of Cruelty to Animals (SPCA) F. Any additional city/county agencies or organizations								
Reference(5):						Case # (If applied	cable)	Incident #
	Received Instruction Signature	Date	Competency Demonstrat	Date	How Demonstrated?	Remedia Signature	Il Training	e	How Remediated?
FTO:					Field Perform Role Play				Field Perform Role Play
Trainee:					☐ Written Test☐ Verbal Test				☐ Written Test ☐ Verbal Test
Comments									

Additional	Information:								
15.2.02	Part A - Reference Agency	Policies/Pro	cedures, if applicable (600 cha	racters max	kimum)				⊠ N/A
15.2.02	Part B - Agency Training De	stails (field)	will avaged gutamatically)						
15.2.02				ions avails	able within the Cir	ty of Monterey	and the Cou	nty of Mo	ntorov This
	- Trainee shall identify the various social service organizations available within the City of Monterey and the County of Monterey. This shall include the in house mobile crisis worker who is generally available to respond to calls within the city.								
	- Trainee shall mir	imally ider	tify the above list of organiz	ations.					
15.2.03 Inherent Dangers to Officers The trainee shall explain the inherent dangers to officers who enter the home of a family (or other occupants) involved in a dispute.									
Reference(s	5):						Case # (If	applicable)	Incident #
	Received Instruction		Competency Demonstra		How		edial Training		How
570	Signature	Date	Signature	Date	Demonstrated? Field Perform	Signature		Date	Remediated? Field Perform
FTO:					Role Play Written Test				Role Play Written Test
Trainee:					☐ Verbal Test				☐ Verbal Test
Comments									
Additional	Information:								
15.2.03	Part A - Reference Agency	Policies/Pro	scedures if applicable (600 cha	racters may	(imum)				⊠ N/A
			cedures, ii applicable (000 cha	racters max	annuni)				

15.2.03 Part B - Agency Training Details (field will expand automatically)

- Trainee shall explain their understanding of the dangers that come with entering the home of subjects involved in a dispute.
- Trainee shall minimally understand that the environment is already escalated upon arrival. The subjects are generally not receptive to law enforcement being in their home during a dispute making voluntary compliance more difficult. The subjects have access to unknown weapons and items that could be used as weapons. Sounds officer safety tactics, tactical communication and calm control of the situation is essential.

15.2.04	Separating Parties in a Dispute										
	The trainee shall explain the	he advantage	es and disadvantages of separat	ing parties i	n a dispute and gat	hering information f	rom them individual	ly.			
Reference(s):											
	Received Instructi	on	Competency Demonstra	ted	How	Remedia	al Training	How			
	Signature	Date	Signature	Date	Demonstrated?	Signature	Date	Remediated?			
FTO:					Field Perform			Field Perform			
					Role Play Written Test			Role Play Written Test			
Trainee:					☐ Verbal Test			☐ Verbal Test			
Comments	•	'					,	•			
Additiona	Information:										
15.2.04	Part A - Reference Agency	/ Policies/Pro	ocedures, if applicable (600 cha	racters max	rimum)			⊠ N/A			

15.2.04	Part B - Agency Training Details (field will expand automatically)											
	 Trainee shall explain the advantages and disadvantages of separating parties in a dispute to minimally include: Separating involved parties allows for gathering independent, uninfluenced statements 											
	b. Separating involved parties eliminates the continuation of the dispute and prevents physical confrontation between parties											
	c. Separating involved parties adds the need for additional officers to monitor each subject involved											
15.2.05	Private Person Arrest Procedures											
	The trainee shall explain private person arrest procedures at disputes.											
Reference):	Case # (If applicable)	Incident #									

	Received Instruction Signature	Date	Competency Demonstrated Signature Date Date		How Demonstrated?	Remedia Signature	Il Training Date	How Remediated?		
FTO:					Field Perform Role Play			Field Perform Role Play Written Test		
Trainee:					☐ Written Test☐ Verbal Test			☐ Written Test☐ Verbal Test		
Comments	Comments:									
Additional	Information:									
15.2.05	Part A - Reference Agency P	olicies/Pro	cedures, if applicable (600 chai	racters max	imum)			□ N/A		
	MPD Policy - Private Perso	on's Arrest								

15.2.05 Part B - Agency Training Details (field will expand automatically)

- Trainee shall demonstrate comprehension of the above listed policy
- Trainee shall explain private person arrest procedures at disputes, to minimally include: Arrests by Private Persons Penal Code 837 provides that a private person may arrest another:
- a. For a public offense committed or attempted in his or her presence
- b. When the person arrested has committed a felony, although not in his or her presence
- c. When a felony has been in fact committed, and he or she has reasonable cause for believing the person arrested has committed it

Officer Responsibilities - Any officer presented with a private person wishing to make an arrest must determine whether or not there is reasonable cause to believe that such an arrest would be lawful (Penal Code 847)

- a. Should any officer determine that there is no reasonable cause to believe that a private person's arrest is lawful, the officer should take no action to further detain or restrain the individual beyond that which reasonable appears necessary to investigate the matter, determine the lawfulness of the arrest and protect the public safety.
- b. Whenever an officer determines that there is reasonable cause to believe that a private person's arrest is lawful, the officer may exercise any of the following options:
- 1. Take the individual into physical custody for booking
- 2. Release the individual pursuant to a Notice to Appear
- 3. Release the individual pursuant to Penal Code 849

15.2.06	Use of Different Techniques The trainee shall assess and 6	The trainee shall assess and explain different techniques to use in given dispute situations. These situations shall minimally include:										
	A. Family disputesB. Neighbor disputes											
	B. Neighbor disputes). Loud parties/lo	uu noise	0 "/(5 "/ 1					
Reference(s	Case # (If applicable) Incident #											
	Received Instruction	Remedia	l Training	How								
	Signature	Date	Signature	Date	Demonstrated?	Signature	Date	Remediated?				
						- 8						
FTO:					Field Perform Role Play			Field Perform Role Play				
FTO: Trainee:					=			=				
					Role Play Written Test			Role Play Written Test				
Trainee:					Role Play Written Test			Role Play Written Test				
Trainee:					Role Play Written Test			Role Play Written Test				

FIELD TRAINII	NG PROGRAM GUIDE – VOLUME 2	PART 5. POST FIELD TRAINING MODEL								
Additiona	Additional Information:									
15.2.06	Part A - Reference Agency Policies/Procedures, if applicable (600 characters maximum)	⊠ N/A								
15.2.06	Part B - Agency Training Details (field will expand automatically)									

- Trainee shall assess and explain different techniques to use in the above listed situations. Separating the involved parties should generally occur in all disputes. He/she shall use tactical communication to attempt to gain voluntary compliance and a peaceful resolution. **Handling a Dispute Situation** 15.2.07 Given a scenario or an actual incident involving a dispute, the trainee shall assess and handle the dispute in a safe, efficient, reasonable, and discretionary manner. Case # (If applicable) Incident # Reference(s): **Received Instruction Competency Demonstrated Remedial Training** How How Date Demonstrated? Remediated? Signature Date Signature Date Signature Field Perform Field Perform FTO: Role Play Role Play ■ Written Test Written Test Trainee: Verbal Test ☐ Verbal Test Comments:

Additional Information:

15.2.07	Part A - Reference Agency Policies/Procedures, if applicable (600 characters maximum)	⊠ N/A

- Trainee shall handle a dispute situation in a safe, efficient, reasonable and discretionary manner within MPD policies and procedures

15.3	CIVIL DISPUTES											
15.3.01	Agency Policy on Landlord-	Tenant Dis	putes									
	The trainee shall review and explain the agency's policy on handling landlord-tenant disputes.											
Reference(s): Case # (If applicable) Incident #												
	Received Instruction	1	Competency Demonstrat	ed	How	Remedia	l Training		How			
	Signature	Date	Signature	Date	Demonstrated?	Signature		Date	Remediated?			
FTO:					Field Perform				Field Perform			
					Role Play Written Test				Role Play Written Test			
Trainee:					☐ Verbal Test				☐ Verbal Test			
Additional	Information:											
15.3.01	Part A - Reference Agency F	Policies/Pro	ocedures, if applicable (600 chai	racters max	imum)				□ N/A			
	MPD Policy - Civil Dispute		,		,							
	WIFD FOILCY - CIVII DISPUTE	:5										
15.3.01	Part B - Agency Training De	tails (field v	vill expand automatically)									
	- Trainee shall exp	lain MPD p	comprehension of the above policy on handling landlord-teartments) should generally be	nant dispu	ites to minimally			ession or o	occupancy of			

15.2.07

Part B - Agency Training Details (field will expand automatically)

15.3.02	California Law and Agency	Procedures	Regarding Landlord-Tenant Di	sputes				
	The trainee shall identify ar	nd explain C	california law (civil and criminal)	and agency	procedures applic	able to situations th	at arise from landlord	-tenant
	disputes. These situations s	shall minima	illy include:					
	A. Evictions				C Trochassos			
				(C. Trespasses			
	B. Lockouts			ļ	D. Confiscation of	f property		
							Case # (If applicable)	Incident #
Reference(s	;):							
	Received Instruction	ın.	Competency Demonstration	ted		Remedi	al Training	
 	Signature	Date	Signature	Date	How Demonstrated?	Signature	Date	How Remediated?
I	Signature	Date	Signature	Date	Field Perform	Signature	Duto	Field Perform
FTO:					Role Play			Role Play
					Written Test			Written Test
Trainee:					☐ Verbal Test			☐ Verbal Test
Comments:								
Additional	Information:							
15.3.02	Part A - Reference Agency	Policies/Pro	ocedures, if applicable (600 cha	racters max	imum)			□ N/A
	MPD Policy - Civil Dispute	00						
	WIPD FUILTY - CIVII DISPUL	25						
15.3.02	Part B - Agency Training De	etails (field v	will expand automatically)					
	- Trainee shall der	nonstrate (comprehension of the above	listed poli	CV			
						_		
	 Trainee shall den 	nonstrate (comprehension of California	law (civil a	nd criminal) and	MPD procedures a	pplicable to landlor	d-tenant
			comprehension of California ply to the above list. Trainee	-	•	•	• •	

15.3.03	Agency Policy on Labor-Ma The trainee shall review and	•	Disputes e agency's policy on labor-mana	agement dis	putes.			
Reference(s	5):						Case # (If applicable)	Incident #
	Received Instructio	ın	Competency Demonstrat	ted	How	Remedia	al Training	How
	Signature	Date	Signature	Date	Demonstrated?	Signature	Date	Remediated?
FTO:					Field Perform Role Play			Field Perform Role Play
Trainee:					☐ Written Test☐ Verbal Test			Written Test Verbal Test
Comments:								
Additional	Information:							
15.3.03	Part A - Reference Agency	Policies/Pro	ocedures, if applicable (600 cha	racters max	imum)			□ N/A
	MPD Policy - First Amend	dment Asse	emblies					
	MPD Policy - Civil Dispute	es						
15.3.03	Part B - Agency Training De	etails (field v	vill expand automatically)					
			comprehension of the above policy as it relates to civil disp			assemblies.		

15.3.04	Policing Problems During Labor-Management Disputes										
	The trainee shall explain age shall minimally include:	ency policy a	and procedures relative to typic	cal policing p	problems that occu	ur during labor-mana	gement disputes. The	ese problems			
	A. Obstruction of ingress of	or egress		Γ	D. Violence and v	vandalism					
	B. Blocking of sidewalks ar	nd roadway	S	E	E. Trespasses						
	C. Outside agitators										
Reference(s	;):						Case # (If applicable)	Incident #			
	Received Instruction	1	Competency Demonstra	ted	How	Remedia	al Training	How			
,	Signature	Date	Signature	Date	Demonstrated?	Signature	Date	Remediated?			
FTO:					Field Perform Role Play			Field Perform Role Play			
Trainee:					Written Test			Written Test			
Comments:					☐ Verbal Test			☐ Verbal Test			
Additional	Information:										
15.3.04	Part A - Reference Agency F	Policies/Pro	cedures, if applicable (600 cha	racters max	imum)			□ N/A			
	MPD Policy - First Amend MPD Policy - Civil Dispute		mblies								
15.3.04	Part B - Agency Training De	tails (field w	vill expand automatically)								
	- Trainee shall expl to minimally include the a	lain MPD p above list.	comprehension of the above policy and procedures for har labor-management dispute	ndling typic	al policing proble		_	•			

15.3.05	Small Claims Court The trainee shall explain the	e role of the	small claims court relative to c	ivil disputes	5.				
Reference(s	5):						Case # (If ap	oplicable)	Incident #
	Received Instruction	1	Competency Demonstra	1	How		l Training		How
FTO:	Signature	Date	Signature	Date	Demonstrated? Field Perform Role Play Written Test	Signature		Date	Remediated? Field Perform Role Play Written Test
Trainee:					☐ Verbal Test				☐ Verbal Test
	Information:								
15.3.05	Part A - Reference Agency F	Policies/Pro	cedures, if applicable (600 cha	racters max	kimum)				□ N/A
	MPD Policy - Civil Dispute	!S							
15.3.05	Part B - Agency Training De	tails (field v	vill expand automatically)						
	- Trainee shall expl	ain the rol	comprehension of the above e of small claims court in civ advise subjects involved in ci	il disputes.	•	order.			

15.3.06	Handling a Civil Dispute							
	Given any situation involving and state law.	ng a civil dis	spute, the trainee shall a	assess and handle th	ne situation in a safe	e and effective mann	er, consistent with ag	gency policy
Reference(s	5):						Case # (If applicable)	Incident #
	Received Instruction		Competency D	Demonstrated	How	Remedia	al Training	How
	Signature	Date	Signature	Date	Demonstrated?	Signature	Date	Remediated?
FTO:					Field Perform Role Play			Field Perform Role Play
		+			Written Test			Written Test
Trainee:					☐ Verbal Test			☐ Verbal Test
Comments:								
Additional	Information:							
15.3.06	Part A - Reference Agency	Policies/Pr	ocedures, if applicable	(600 characters ma	iximum)			□ N/A
	MPD Policy - Civil Disput	es						
15.3.06	Part B - Agency Training Do	etails (field	will expand automatica	ılly)				
	- Trainee shall der	monstrate	comprehension of the	e above listed pol	icv			
			handle a civil dispute	•	•	nin MPD policy and	procedures and Ca	lifornia law

15.4	REPOSSESSIONS								
15.4.01	Rules and Agency Policy Regarding Repossessions								
	The trainee shall explain and discuss the general rules and agency policies regarding property repossessions. These shall minimally include:								
	A. What property is subje	ession	C. To what lengths a repossessor may go						
	B. Who may make a repossession				D. When a repossession is complete				
Reference(s	nce(s):						Case # (If applicable)	Incident #	
	Received Instruction	n	Competency Demonstrated		How	Remedia	dial Training How		
	Signature	Date	Signature	Date	Demonstrated?	Signature	Date	Remediated?	
FTO:					Field Perform Role Play			Field Perform Role Play	
Tusinası					Written Test			Written Test	
Trainee:					☐ Verbal Test			☐ Verbal Test	
Additional Information:									
15.4.01	1 Part A - Reference Agency Policies/Procedures, if applicable (600 characters maximum)								
15.4.01	Part B - Agency Training Details (field will expand automatically)								
	- Trainee shall explain MPD's involvement in property repossession situations. Generally, MPD will not become involved in property								
	repossession situations unless they evolve into a dispute. MPD will maintain the peace and remain impartial.								
	- Trainee shall explain his/her understanding of the above listed issues.								

See next page for Attestation

Part 5 - Section 15: Tactical Communication/Conflict Resolution

ATTESTATION FOR SECTION 15

TO ENTER YOUR ELECTRONIC SIGNATURE:

- Click on the 'X' in the signature line to activate the signature field > Right click and select "Sign" from the menu.
- Click on "Select Image" > Locate your signature file > Click "Open" to place your signature (date appears automatically).
- Enter your full name next to your signature.

YOUR ELECTRONIC SIGNATURES VERIFY that the Field Training Officer (FTO) and Trainee attest to the following:

- 1. The FTO(s) provided all instruction, training, and related feedback/comments to the Trainee in accordance with the agency's training requirements for this portion of the Field Training Program.
- 2. The Trainee demonstrated all competencies required for this portion of the Field Training Program.
- 3. If remedial training was performed, the results were reviewed by the appropriate FTO(s) and accepted by the Trainee.
- 4. The final evaluation of the Trainee's performance for this portion of the Field Training Program were approved by the FTO(s) and accepted by the Trainee.

X	
Primary Field Training Officer:	Print Full Name:
_X	
Trainee:	Print Full Name:

IMPORTANT: After signing the Attestation, the file will be "locked" and **CANNOT BE MODIFIED**. If you need to make changes, both signatures must be removed and re-entered after the final revisions have been made.

To remove the electronic signature: Right click on the signature line > Select "Remove" from the menu.

See the following pages for Instructions to Administrators and FTOs

How to Complete Part 5 (Sections 1–18)

INSTRUCTIONS TO ADMINISTRATORS

VOLUME 2 OF THE FIELD TRAINING GUIDE CONSISTS OF 18 SECTIONS WHICH MAKE UP PART 5. Each section is provided as a separate file on the POST website (https://www.post.ca.gov/field-training--police-training.aspx). Prior to submitting your FTP Guide to POST for review, you must complete all 18 sections and include them as part of your Guide.

- 1. Set up: Keep an unchanged copy of each section file as a master for reference. Make a copy of the file to use for your agency-specific entries.
- 2. Front cover (optional): To keep a hard copy of Volume 2 for internal use, you can add your agency name and date to the front cover.
- 3. For each section (1–18):
 - a. Open the applicable file and add your agency name and date to the header on page 1. (DO NOT change any other headers or footers or alter any other sections of the file.)
 - b. Below each table:
 - Part A: Enter applicable references from your agency's Policies & Procedure Manual.
 - Part B: Enter your agency's training details.
- 4. **After completing ALL sections (1–18),** you MUST submit the following materials via flash drive, CD, or DVD to POST for review and approval (do not send printed copies):
 - 1) Your completed FTP Guide
 - 2) FTP Approval Checklist (<u>POST Form 2-230</u>)
 NOTE: Guides submitted without this form *will NOT be reviewed*.
 - 3) Your Department's Policy & Procedure Manual
- 5. MAIL YOUR ELECTRONIC MEDIA TO:

Commission on POST 860 Stillwater Road, Suite 100 West Sacramento, CA 95605 Attn: Basic Training Bureau (BTB)

6. You will receive status notification within 90 days from the date received.

See next page for Instructions to Field Training Officers

How to Complete Part 5 (Sections 1-18)

INSTRUCTIONS TO FIELD TRAINING OFFICERS (FTOs)

VOLUME 2 OF THE FIELD TRAINING GUIDE CONSISTS OF 18 SECTIONS WHICH MAKE UP PART 5. Each section has been customized by your agency administrator(s) to include references to policies and procedures and training details to meet your agency's Field Training Program requirements. Each file is provided as a separate file. For each section (1–18), complete all tables for each topic.

- 1. **Set up:** Keep an unchanged copy of each section file as a master for reference. Make a copy of the file to use for your training sessions.
- 2. Tracking your training sessions:
 - a. Upon completing each competency, enter the FTO and trainee names and dates, and how the competency was demonstrated, into the applicable tables.
 - b. Enter any note-worthy comments related to the trainee's performance.
- 3. If trainee requires remedial training:
 - c. Enter the FTO and trainee names and dates, and how the competency was remediated, to show that each competency was completed.
 - d. Enter any additional note-worthy comments related to the trainee's performance.
- 4. **Attestation:** After all competencies have been performed, including any remedial training, the primary FTO and Trainee MUST enter their electronic signatures on the Attestation page (see instructions) to verify that the Trainee has completed this portion of the Field Training Program.

End Section

AGENCY: MONTEREY POLICE DEPARTMENT
FIELD TRAINING PROGRAM GUIDE – VOLUME 2

SECTION 16 Traffic

16.1 – 16.5 COMPETENCY REQUIREMENTS

	Contents
16.1	Vehicle Codes
16.2	Impounding/Storing Vehicles
16.3	Vehicle Collisions
16.4	Traffic Control/Direction
16.5	Driving Under the Influence (DUI)
List of	Subtopics
Attest	ation
Instru	ctions to Administrators
Instru	ctions to FTOs

Note to Administrators

In order for POST to review and approve your agency's Field Training Guide, you MUST submit the following electronic files:

- 1) The POST FTP Approval Checklist (Form 2-230)
- 2) Your department's Policy & Procedure Manual
- 3) Your completed Guide (Volumes 1 & 2), including ALL competency requirements covered in Part 5, Sections 1–18.

LIST OF SUBTOPICS

5.1	VEHICLE	CODES
	16.1.01	Vehicle Code Laws
	16.1.02	Vehicle Code Terminology
	16.1.03	Vehicle Code Authority to Arrest
	16.1.04	Common Vehicle Code Violations
	16.1.05	Enforcement Options
	16.1.06	Completing a Citation
	16.1.07	Promise to Appear
16.2	IMPOUN	DING/STORING VEHICLES
	16.2.01	Agency Policy Regarding Tows
	16.2.02	Towing Authorities
	16.2.03	Impounds from Public or Private Property
	16.2.04	Handling a Vehicle Impound/Storage
16.3	VEHICLE	COLLISIONS
	VLITICEL	55-1-51-51-5
	16.3.01	Preventing Accidents
	16.3.01	Preventing Accidents
	16.3.01 16.3.02	Preventing Accidents Primary Duties at Traffic Accident Scene
	16.3.01 16.3.02 16.3.03	Preventing Accidents Primary Duties at Traffic Accident Scene Agency Policy Regarding Collision Investigations
	16.3.01 16.3.02 16.3.03 16.3.04	Preventing Accidents Primary Duties at Traffic Accident Scene Agency Policy Regarding Collision Investigations Removing Vehicles from the Highway
	16.3.01 16.3.02 16.3.03 16.3.04 16.3.05	Preventing Accidents Primary Duties at Traffic Accident Scene Agency Policy Regarding Collision Investigations Removing Vehicles from the Highway Mandatory Investigations
	16.3.01 16.3.02 16.3.03 16.3.04 16.3.05 16.3.06	Preventing Accidents Primary Duties at Traffic Accident Scene Agency Policy Regarding Collision Investigations Removing Vehicles from the Highway Mandatory Investigations Collision Investigation Terminology
	16.3.01 16.3.02 16.3.03 16.3.04 16.3.05 16.3.06 16.3.07	Preventing Accidents Primary Duties at Traffic Accident Scene Agency Policy Regarding Collision Investigations Removing Vehicles from the Highway Mandatory Investigations Collision Investigation Terminology Factual Diagram
	16.3.01 16.3.02 16.3.03 16.3.04 16.3.05 16.3.06 16.3.07 16.3.08	Preventing Accidents Primary Duties at Traffic Accident Scene Agency Policy Regarding Collision Investigations Removing Vehicles from the Highway Mandatory Investigations Collision Investigation Terminology Factual Diagram Types of Physical Evidence

16.4	TRAFFIC	CONTROL/DIRECTION
	16.4.01	Traffic Hand Signals
	16.4.02	Directing Traffic Using a Flashlight
	16.4.03	Use of Flares
	16.4.04	Demonstrating Appropriate Traffic Control
16.5	DRIVING	UNDER THE INFLUENCE (DUI)
	16.5.01	Recognizing Suspected DUI Drivers
	16.5.02	Sobriety Tests
	16.5.03	Chemical Tests
	16.5.04	Chemical Test Refusals
	16.5.05	DUI Report Forms
	16.5.06	Handling a Driving Under the Influence Case

SECTION	116 TRAFFIC							
	СНІ	ECK ONE ONLY	': PHASE 1	PHASE 2	PHASE 3 P	HASE 4 PHA	SE 5	
Trainee				FTO				
								_
16.1	VEHICLE CODES							
16.1.01	Vehicle Code Laws							
	The trainee shall discuss	s the California \	Vehicle Code laws that	pertain to the opera	ation of motor vehi	cles and shall be able	e to recognize violati	ons.
Reference(s):						Case # (If applicable)	Incident #
	Received Instru	ıction	Competency D	emonstrated	How	Remedia	l Training	How
	Signature	Date	Signature	Date	Demonstrated?	Signature	Date	Remediated?
FTO:					Field Perform			Field Perform
					Role Play Written Test			Role Play Written Test
Trainee:					☐ Verbal Test			☐ Verbal Test
Comments								
Additional	Information:							
16.1.01	Part A - Reference Ager	ncy Policies/Pro	cedures, if applicable	(600 characters max	rimum)			□ N/A
	MPD Policy - Traffic F	unction and Re	esponsibility					
16.1.01	Part B - Agency Training	g Details (field w	vill expand automatica	lly)				
			omprehension of the					
		demonstrate k	nowledge of the Cal	ifornia Vehicle Cod	le laws and be ab	le to recognize app	olicable violations o	ommitted by
	motorists							

5.16 Traffic Page **3** of **39**

16.1.02	Vehicle Code Terminology							
	The trainee shall define the following terms as used in the California Vehicle Code:							
	A. Crosswalk	_			G. Motor vehicle			
	B. Darkness			H. Roadway				
	C. Driver				I. School bus			
	D. Highway				J. Sidewalk			
	E. Intersection			•	K. Vehicle			
	F. Limit line				L. Pedestrian			
	1. Little line				L. Tedestrian			1
Reference(s):						Case # (If applicable)	Incident #
	Received Instruction		Competency Demonstrat	ed.		Remedi	al Training	
	Signature	Date	Signature	Date	How Demonstrated?	Signature	Date	How Remediated?
FTO:					Field Perform			Field Perform
110.					Role Play Written Test			Role Play Written Test
Trainee:					☐ Written Test☐ Verbal Test			☐ Verbal Test
Comments	•	·					,	
Additional	Information:							
16.1.02	Part A - Reference Agency P	olicies/Pro	cedures, if applicable (600 char	racters max	rimum)			⊠ N/A
20.2.02	raith itererence ngency r	0	courtes, in applicable (000 char	accers max	,			
16.1.02	Dort P. Agones Training Dat	esile /field	ill oynand automatically)					
16.1.02	Part B - Agency Training Det	-						
	- Trainee shall defir	ne the abo	ve listed terms as used in the	e California	a Vehicle Code.			

5.16 Traffic Page **4** of **39**

16.1.03	Vehicle Code Authority to A	Arrest						
	The trainee shall review and	l explain the	e elements of vehicle code secti	ons giving a	uthority to arrest.			
Reference(s):						Case # (If applicable)	Incident #
	Received Instruction	1	Competency Demonstra	ted	How	Remedi	al Training	How
	Signature	Date	Signature	Date	Demonstrated?	Signature	Date	Remediated?
FTO:					Field Perform			Field Perform
					Role Play Written Test			Role Play Written Test
Trainee:					☐ Verbal Test			☐ Verbal Test
Additional	Information:							
16.1.03	Part A - Reference Agency F	Policies/Pro	cedures, if applicable (600 cha	racters max	imum)			□ N/A
	MPD Policy - Impaired Dr	iving						
	, , , , , , , , , , , , , , , , , , ,	•	esponsibility (Suspended or F	Revoked Di	rivers Licenses)			
	,		, ,,,,		•			
16.1.03	Part B - Agency Training De	tails (field w	vill expand automatically)					
	- Trainee shall expl	ain the ele	comprehension of the above ements of the vehicle code se n, Driving Without a License,	ections givi	ng authority to a		sections which give	authority to

5.16 Traffic Page **5** of **39**

16.1.04	Common Vehicle Code Viola The trainee shall identify condealing with:		ornia Vehicle Code violations by	code numb	er an	nd classificatio	on. These violations s	shall minim	ally includ	e those
	 A. Vehicle registration and insurance requirements B. Theft of and tampering with vehicles C. Driver's license and identification cards including suspensions D. Hit and run E. Traffic control signals F. Other traffic control devices G. Driving, overtaking, and passing H. Right of way I. Pedestrians 					topping, stand riving under the quipment violate leeing/evading eckless driving eatbelt violation ther public of	ations g an officer g ons			
Reference(s):							Case # (If a	pplicable)	Incident #
	Received Instruction Signature	Date	Competency Demonstrate	ed Date	Der	How monstrated?	Remedia Signature	l Training	Date	How Remediated?
FTO: Trainee:	Signature	Date	Signature	Date	F	Field Perform Role Play Written Test Verbal Test	Signature		Date	Field Perform Role Play Written Test Verbal Test
Comments:										
Additional	Information:									
16.1.04	Part A - Reference Agency Po MPD Policy - Traffic Function		cedures, if applicable (600 char sponsibility	acters maxii	mum) 				□ N/A

5.16 Traffic Page **6** of **39**

16.1.04	Part B -	Agency Training Details (field will expand automatically)
	-	Trainee shall demonstrate comprehension of the above listed policy
	-	Trainee shall identify commonly used California Vehicle Code violations by code number and classification, to minimally include:
	a.	Vehicle registration (4000(a)(1)), Insurance requirements (16028(a))
	b.	Theft of vehicle (10851(a)), Tampering with vehicles (10852)
	C.	Driver's license (12500(a)), Suspended driver's license (14601.1(a))
	d.	Hit and Run (20002(a))
	e.	Traffic control signals (21453(a))
	f.	Other traffic control devices - Stop Sign (22450(a))
	g.	Overtaking and passing (21751) h. Right of way (21800-21809)
	i.	Pedestrians (21949-21971)
	j.	U-turns (22100.5, 22102, 22103, 22104, 22105, etc.)
	k.	Stopping, standing, and parking (22500-22526) I. DUI (23152(a), 23152(b), 23153(a), etc.)
	m.	Equipment violations (various)
	n.	Fleeing/evading an officer (2800(a))
	0.	Reckless driving (23103)
	p.	Seatbelt violations (27315(d)(1))

16.1.05	Enforcement Options The trainee shall discuss enforcement options after observing a traffic violation, including:								
	A. Verbal warning B. Issuing a citation C. Physical Arrest								
Reference(s	5):						Case # (If a	pplicable)	Incident #
	Received Instruction		Competency Demonstrat	Competency Demonstrated		Remedial Training		How	
	Signature	Date	Signature	Date	Demonstrated?	Signature		Date	Remediated?
FTO:					Field Perform Role Play				☐ Field Perform☐ Role Play
Trainee:					☐ Written Test☐ Verbal Test				☐ Written Test☐ Verbal Test
Comments:									

5.16 Traffic Page **7** of **39**

16.1.05	Part A - Reference	Agency Policies/Pro	cedures, if applicable (60	00 characters ma	nximum)			□ N/
	MPD Policy - Traf	fic Function and R	esponsibility					
16.1.05	Part B - Agency Tra	ining Details (field v	vill expand automatically)				
	- Trainee s	nall discuss enforc	comprehension of the a ement options after ob tent of his/her discretion	oserving a traffi	c violation to inclu		gs, issuing a citation	or physical
16.1.06	Completing a Citati		omplete a citation for an	observed traffic	offense within a rea:	sonable amount o	f time.	
Defenence	's):		<u> </u>				Case # (If applicable)	Incident #
Reference(nstruction	Competency Dem	nonstrated	How		dial Training Date	How Remediated?
кејегепсе(.			Signature	Date	Demonstrated?	Signature		
FTO:	Signature	Date	Signature	Date	Demonstrated? Field Perform Role Play Written Test Verbal Test	Signature	Date	Field Perforn Role Play Written Test Verbal Test

5.16 Traffic Page 8 of 39

Additional	Information:							
16.1.06	Part A - Reference Agency Policies/Procedures, if applicable (600 characters maximum)							
	MPD Policy - Traffic Function	on and Re	sponsibility					
16.1.06	Part B - Agency Training Deta	ils (field w	ill expand automatically)					
	- Trainee shall demo citation within a reasonable	nstrate a e amount	omprehension of the above bility to recognize a traffic of time. ttention to detail ensuring	offense, ini	tiate a proper traf			
16.1.07	Promise to Appear The trainee shall explain that	the requir	ed signature of a violator on a	ı citation is n	ot an admission of	guilt, but a promise	to appear.	
Reference(s):						Case # (If applicable)	Incident #
	Received Instruction		Competency Demonstra	ated	How	Remed	ial Training	How
	Signature	Date	Signature	Date	Demonstrated?	Signature	Date	Remediated?
FTO: Trainee:					Field Perform Role Play Written Test Verbal Test			Field Perform Role Play Written Test Verbal Test

5.16 Traffic Page **9** of **39**

Comments:

Additional Information:

16.1.07	Part A - Reference Agency Policies/Procedures, if applicable (600 characters maximum)	□ N/A
	MPD Policy - Traffic Function and Responsibility	
16.1.07	Part B - Agency Training Details (field will expand automatically)	
10.1.07		
	- Trainee shall demonstrate comprehension of the above listed policy	Traince
	- Trainee shall explain that the required signature of a violator on a citation is not an admission of guilt, but a promise to appear.	
	shall give methods to convince a violator to sign a citation when they are refusing. Trainee shall maintain professional composure, conta supervisor and use tactical communication.	ict a
	- Trainee shall explain his/her understanding of their authority to arrest the violator if he/she (or supervisor) is unable to convince	e them
	to sign the citation.	

16.2	IMPOUNDING/STORING	/EHICLES							
16.2.01	Agency Policy Regarding Tov The trainee shall review and		e agency's policy regarding towi	ng procedu	res.				
Reference(s): Case # (If applicable) Incide									
	Received Instruction		Competency Demonstrated		How	Remedial Training			How
	Signature	Date	Signature	Date	Demonstrated?	Signature		Date	Remediated?
FTO:					Field Perform Role Play				Field Perform Role Play
Trainee:					☐ Written Test☐ Verbal Test				☐ Written Test☐ Verbal Test
Comments									

5.16 Traffic Page **10** of **39**

Additional Information:

16.2.01	Part A -	Reference Agency Policies/Procedures, if applicable (600 characters maximum)	□ N/A
	MPD P	olicy - Vehicle Towing and Release	
16.2.01	Part B -	Agency Training Details (field will expand automatically)	
	-	Trainee shall demonstrate comprehension of the above listed policy	
	-	Trainee shall explain MPD policy regarding towing procedures, to minimally include:	
	a.	When he/she is authorized to tow a vehicle.	
	b.	When he/she is required to tow a vehicle.	
	C.	When a supervisor should be consulted regarding the towing of a vehicle.	
	d.	The proper completion of a CHP-180 form	
	e.	Process for requesting a tow company	

5.16 Traffic Page **11** of **39**

16.2.02	02 Towing Authorities											
	The trainee shall identify a	nd explain si	tuations where he or she ma	ay have the aut	thority to remove,	store, and/or impou	nd vehicles, including	:				
	A. Abandoned vehicles –	VEH 22669(<u>a)</u>		F. Held for invest	igation – <u>VEH 22655.</u>	. <u>5</u>					
	B. Traffic hazards- <u>VEH 2</u>	2651(b)			G. Involved in hit	and run – <u>VEH 2265</u>	<u>5</u> or <u>VEH 22653(b)</u>					
	C. Incident to an arrest—	VEH 22651(l	<u>ı)</u>	H. VIN removed – <u>VEH 10751</u>								
	D. Stored for safekeeping	g – <u>VEH 2265</u>	<u>1(g)</u>		 Held for opera 	tion by unlicensed d	river – <u>VEH 22651(p)</u>					
		l not release	d in the field – <u>VEH 22651(c</u>)	<u>and</u>								
	<u>VEH 22653(a)</u>											
Reference(s):						Case # (If applicable)	Incident #				
	Received Instruction	on	Competency Demon	strated	How	Remedia	al Training	How				
	Signature	Date	Signature	Date	Demonstrated?	Signature	Date	Remediated?				
FTO:					Field Perform Role Play			Field Perform Role Play				
Tuoimaa					Written Test			Written Test				
Trainee:		□ Verbal Test □ Verbal Test										
Comments:	Comments:											
Additional	Information:											
16.2.02	Part A - Reference Agency	Policies/Pro	ocedures, if applicable (600	characters max	kimum)			☐ N/A				
	MPD Policy - Vehicle Tov	wing and Re	elease									
	•	J										
16.2.02	2.02 Part B - Agency Training Details (field will expand automatically)											
	- Trainee shall der	monstrate (comprehension of the abo	ove listed poli	су							
			xplain situations where he		•		•					
			ove list, he/she should be				•	nines that a				
	person was driving a ver	nicle while t	heir driving privilege was	suspended o	r revoked under C	Ca Vehicle Code 14	602.6(a)(1).					

5.16 Traffic Page **12** of **39**

16.2.03	Impounds from Public or Pu	-	erty prities and instances, which per	mit an offic	er to remove, impo	ound, and/or store a	vehicle from public a	nd/or private
Reference(s	;):						Case # (If applicable)	Incident #
	Received Instruction	1	Competency Demonstra	ted	How	Remedia	l Training	How
	Signature	Date	Signature	Date	Demonstrated?	Signature	Date	Remediated?
FTO:					Field Perform Role Play			Field Perform Role Play
Trainee:					☐ Written Test☐ Verbal Test			☐ Written Test☐ Verbal Test
Additional	Information:							
16.2.03	Part A - Reference Agency I	Policies/Pro	cedures, if applicable (600 cha	racters max	rimum)			□ N/A
	-	-			,			
	MPD Policy - Vehicle Tow	ing and Re	elease					
16.2.03	Part B - Agency Training De	tails (field v	vill expand automatically)					
	 Part B - Agency Training Details (field will expand automatically) Trainee shall demonstrate comprehension of the above listed policy Trainee shall discuss the legal authorities and instances, which permit him/her to remove, impound, and/or store a vehicle from public and/or private property. Removal from private property requires a crime having been committed warranting the removal, the property owner requesting the tow, or inherent danger if the vehicle is not removed. 							

5.16 Traffic Page **13** of **39**

16.2.04	Handling a Vehicle Impour	nd/Storage						
		a vehicle is t	to b e impounded or stored, the	ne trainee s	hall impound or stor	e the vehicle in an a	uthorized manner. Th	is shall
	minimally include:						_	
	A. Compliance with state				C. Completion of	all required reports	in a satisfactory mani	ner
	B. Compliance with agend	cy policy						
Reference(s	5):						Case # (If applicable)	Incident #
	Received Instructio	n	Competency Demonstr	rated	How	Remedi	ial Training	How
	Signature	Date	Signature	Date	Demonstrated?	Signature	Date	Remediated?
FTO:					Field Perform Role Play			Field Perform Role Play
-			+		Written Test			Written Test
Trainee:					☐ Verbal Test			☐ Verbal Test
Comments:								
Additional	Information:							
16.2.04	Part A - Reference Agency	Policies/Pro	ocedures, if applicable (600 ch	naracters m	aximum)			□ N/A
	MPD Policy - Vehicle Tow	wing and Re	elease					
	·	Ü						
16.2.04	Part B - Agency Training De	etails (field \	will expand automatically)					
	- Trainee shall der	monstrate (comprehension of the abov	e listed no	alicy			
			ability to impound or store	•	•	anner. He/she shal	l minimally follow st	tate law. MPD
			all required forms and repo				, , , , , , , , , , , , , , , , , , , ,	, =
		•	great responsibility that co		the removal of one	's vehicle. He/she	shall treat it with re	spect and take
	every precaution to safe	guard the v	vehicle regardless of the rea	ason for its	removal.			

5.16 Traffic Page **14** of **39**

16.3	VEHICLE COLLISIONS										
16.3.01	Preventing Accidents										
	The trainee shall discuss an o	officer's res	sponsibilities in preventing accid	lents in the	community, includ	ling:					
	A. Education			E.	E. Environmental	factors that detract	from traffic safety				
	B. Enforcement			F	•	of positive inter-agen		-			
	C. Proactive engineering re	ecommenda	ations		department, p	ublic works, planning	ر, and traffic safety	commission.			
	D. Patrol awareness (include	ling assistin	ng stranded motorists)								
Reference(s	·						Case # (If applicable)	Incident #			
nejerence(s	<i>).</i>										
	Received Instruction	1	Competency Demonstrat	1	How		al Training	How			
	Signature	Date	Signature	Date	Demonstrated? Field Perform	Signature	Date	Remediated? Field Perform			
FTO:					Role Play			Field Perform Role Play			
Trainee:					☐ Written Test ☐ Verbal Test			Written Test Verbal Test			
Comments:								L verbar rest			
	Annients.										
Additional	Information:										
16.3.01	Part A - Reference Agency P	olicies/Pro	cedures, if applicable (600 chai	racters max	aimum)			□ N/A			
	MPD Policy - Traffic Funct	-			·						
	Wil D'I Olicy Trainer anet	ion and ite	эропышту								
16.3.01	01 Part B - Agency Training Details (field will expand automatically)										
	- Trainee shall dem	onstrate c	comprehension of the above	listed polic	CV						
			ned time to be proactive in pr			n be accomplished	through active tra	affic			
	enforcement (resulting in	either cita	ation issuance or verbal warn	ing educat	tion), proactive o	bservation of road	way issues/signag	e			
			etract from traffic safety, and	•	ng positive inter-	agency relationship	os with city depar	ments such as			
	streets/public works/plan	ning and t	the traffic safety commission								

5.16 Traffic Page **15** of **39**

3.02 Primary Duties at Traffic Accident Scene										
The trainee shall explain the	primary du	ties of an officer at any traffic a	ccident sce	ne, including:						
A. Determining injuries and	d need for e	mergency first aid treatment	I	D. Ascertaining th	e need for medics/a	mbulance service				
B. Protecting the scene, inc	cluding pers	sons and property involved		E. Considering the	e need for tow servi	ces				
C. Appropriate use of flares etc.)	s (away fro	m flammable materials, spilled f	uel, f	Determining th	e need for further a	ssistance				
:						Case # (If applicable)	Incident #			
Received Instruction		Competency Demonstrate	ed	How	Remedia	al Training	How			
Signature	Date	Signature	Date	Demonstrated?	Signature	Date	Remediated?			
				Field Perform			Field Perform Role Play			
				Written Test			Written Test			
Trainee: Verbal Test Comments:							☐ Verbal Test			
nformation:										
Part A - Reference Agency Policies/Procedures, if applicable (600 characters maximum)										
MPD Policy - Traffic Collision Reporting										
·	·									
	The trainee shall explain the A. Determining injuries and B. Protecting the scene, ind C. Appropriate use of flare etc.) Received Instruction Signature nformation: Part A - Reference Agency Processing to the protection of t	The trainee shall explain the primary du A. Determining injuries and need for e B. Protecting the scene, including pers C. Appropriate use of flares (away from etc.) Received Instruction Signature Date nformation: Part A - Reference Agency Policies/Production	The trainee shall explain the primary duties of an officer at any traffic a A. Determining injuries and need for emergency first aid treatment B. Protecting the scene, including persons and property involved C. Appropriate use of flares (away from flammable materials, spilled fetc.) Competency Demonstrate Signature Date Signature Date Da	The trainee shall explain the primary duties of an officer at any traffic accident see A. Determining injuries and need for emergency first aid treatment B. Protecting the scene, including persons and property involved C. Appropriate use of flares (away from flammable materials, spilled fuel, etc.) Competency Demonstrated Signature Date Signature Date Date Date Date Part A - Reference Agency Policies/Procedures, if applicable (600 characters max)	The trainee shall explain the primary duties of an officer at any traffic accident scene, including: A. Determining injuries and need for emergency first aid treatment B. Protecting the scene, including persons and property involved C. Appropriate use of flares (away from flammable materials, spilled fuel, etc.) F. Determining the etc.) Received Instruction Competency Demonstrated How Demonstrated? Field Perform Role Play Written Test Verbal Test Nermation: Part A - Reference Agency Policies/Procedures, if applicable (600 characters maximum)	The trainee shall explain the primary duties of an officer at any traffic accident scene, including: A. Determining injuries and need for emergency first aid treatment B. Protecting the scene, including persons and property involved C. Appropriate use of flares (away from flammable materials, spilled fuel, etc.) F. Determining the need for tow service. Received Instruction Competency Demonstrated How Demonstrated? Signature Date Signature Date Signature Date Signature Date Field Perform Role Play Written Test Werbal Test Normation: Part A - Reference Agency Policies/Procedures, if applicable (600 characters maximum)	The trainee shall explain the primary duties of an officer at any traffic accident scene, including: A. Determining injuries and need for emergency first aid treatment B. Protecting the scene, including persons and property involved E. Considering the need for tow services C. Appropriate use of flares (away from flammable materials, spilled fuel, etc.) Received Instruction Competency Demonstrated How Demonstrated? Pomonstrated? Signature Date Pomonstrated? Signature Date Pomonstrated? Pomonstrated			

5.16 Traffic Page **16** of **39**

16.3.02 Part B - Agency Training Details (field will expand automatically)

- Trainee shall demonstrate comprehension of the above listed policy and explain his/her primary duties at any traffic accident scene, to minimally include:
- a. Determining injuries and need for emergency first aid treatment Upon arrival to an accident scene he/she should evaluate injuries, triage injured subjects and request emergency medical personnel.
- b. Protecting the scene, including persons and property involved Once injuries (or lack thereof) have been addressed, scene protection is necessary to preserve evidence and protect the involved parties and property. Additional officer(s) should be requested to perform traffic control, create cone patterns to redirect traffic and block intersections with marked units (with emergency lighting activated).
- c. Appropriate use of flares He/she shall demonstrate ability to safely activate flares and deploy them in a fashion which best prevents access to, or redirects traffic away from, an accident scene.
- d. Ascertain the need for medics/ambulance services He she immediately determines if any victims require or request medical attention. He/she shall request needed emergency medical personnel as soon as possible. The type of response requested will be dependent on the severity of the victim's injuries. He/she shall know their obligation to render first aid/CPR if determined it is needed, and should not wait for emergency medical personnel's arrival to begin.
- e. Consider the need for tow services He/she shall determine, as soon as practicable, whether tow services will be needed. He/she shall be cognizant of time and request tow services early as tow services can have an extended response time.
- f. Consider the need for further assistance He/she shall evaluate the totality of the incident and determine early if he/she will need further assistance such as the fire department for hazmat cleanup, additional officers for subject statements/assistance with evidence collection, etc.

16.3.03	Agency Policy Regarding Col The trainee shall review and		stigations e agency's policy regarding traff	ic collision	investigation and re	eporting.			
Reference(5):						Case # (If o	applicable)	Incident #
	Tiow 100							nedial Training	
	Signature	Date	Signature	Date	Demonstrated?	Signature		Date	Remediated?
FTO:					Field Perform Role Play				Field Perform Role Play
Trainee:					☐ Written Test ☐ Verbal Test				☐ Written Test ☐ Verbal Test
Comments									

5.16 Traffic Page **17** of **39**

Additional	Information:									
16.3.03	Part A - Reference Agency	Policies/Pro	ocedures, if applicable (6	00 characters m	aximun	n)				□ N/A
	MPD Policy - Traffic Colli	ision Repor	ting							
			-							
16.3.03	Part B - Agency Training D	etails (field	will expand automatically	<i>(</i>)						
		-	comprehension of the a		olicy an	nd explain his	/her obligations in	respondir	ng to inv	estigating and
	reporting collisions.	monstrate	comprehension of the t	above fisted po	oney an	ій схрійні ніз	y ner obligations if	respondi	16 (0, 111)	zatigating, and
16.3.04	Removing Vehicles from the	he Highway								
	The trainee shall discuss ac	dvantages ar	nd disadvantages of imme	ediately removin	ng (or ha	aving removed	d) from the highway	all vehicles	involved i	n a traffic
	accident. Case # (If applicable) Incident #									
Reference(s	;):							Case # (If a	ipplicable)	Incident #
	Received Instruction	on	Competency Den	nonstrated		How	Remedi	ial Training		How
	Signature	Date	Signature	Date		emonstrated?	Signature		Date	Remediated?
FTO:						Field Perform Role Play				Field Perform Role Play
Trainee:						Written Test				Written Test Verbal Test
Comments						Verbal Test				☐ Verbal Test
Additional	Information:									
16.3.04	Part A - Reference Agency	Policies/Pro	ocedures, if applicable (6	00 characters m	aximun	n)				□ N/A
	MPD Policy - Traffic Colli									
	MPD Policy - Vehicle Tov	wing and Re	elease							

5.16 Traffic Page **18** of **39**

Trainee shall discuss the advantages and disadvantages of removing all vehicles involved in a traffic accident from the highway, to

16.3.04

minimally include:

a.

b.

c.

Part B - Agency Training Details (field will expand automatically)

Trainee shall demonstrate comprehension of the above listed policies

Removing vehicles too quickly can destroy evidence and hinder an investigation

Removing vehicles quickly enables the roadways to be reopened, allowing normal flow of traffic

Removing vehicles quickly prevents further risk of damage to the vehicles and subjects involved

16.3.05	Mandatory Investigations The trainee shall discuss the A. Injury accidents B. Hit and run accidents	instances v	vhen a traffic accident must be	(C. Accidents invol	y policy. These insta lving suspected drun ving city, county, or s	k drivers	include any:		
Reference(s	eference(s): Case # (If applicable) Incident #									
	Received Instruction	T _	Competency Demonstrat	1	How Demonstrated?		l Training	How Remediated?		
FTO: Trainee:	Signature	Date	Signature	Date	Field Perform Role Play Written Test Verbal Test	Signature	Date	Field Perform Role Play Written Test Verbal Test		
Comments:							,			
Additional	Information:									
16.3.05	Part A - Reference Agency Policies/Procedures, if applicable (600 characters maximum)									
	MPD Policy - Traffic Collisi	on Report	ing							

5.16 Traffic Page **19** of **39**

16.3.05 Part B - Agency Training Details (field will expand automatically)

- Trainee shall demonstrate comprehension of the above listed policy
- Trainee shall discuss when he/she must investigate a traffic accident by law and MPD policy, to minimally include the above list as well as involved party requests.

16.3.06 Collision Investigation Terminology

The trainee shall review and discuss the terms relevant to traffic collision investigations, to include:

- A. **Accident or Collision** An unintentional event that causes damage, injury, or death
- B. **Area of Impact** The geographical location at which the involved parties came into contact, as a result of the vehicle collision, with one another, another object, or a surface
- C. **Classification of Injuries** Complaint of pain, fatal injury, severe injury, and other visible injuries
- D. **Coefficient of Friction** Measure of adhesion between two surfaces (e.g., a tire and the roadway); the lower the coefficient of friction, the more slippery the road surface
- E. **Deliberate Intent** An intentional act that directly or indirectly involves a motor vehicle in transport that purposely causes damage to property or injury to any person

- F. In Transport The state or condition of a vehicle when it is in use primarily for moving persons or property (including the vehicle itself) from one to place to another
- G. Other Parties A person other than the operator of the motor vehicle (includes driverless vehicle, a vehicle being towed by other than a rigid tow bar or tow truck, animal drawn conveyances, injured equestrians, injured parties in a train, airplane or cable car, or in highway construction equipment not in transport, injured parties in or upon a structure)
- H. **Primary Collision Factor** The one element or driving action, which in the officer's opinion best describes the primary or main cause of the collision
- I. Witness A person other than an involved party or a passenger who can provide information relevant to the accident

	or injury to any person				-				
Reference(s	;):						Case # (If a	pplicable)	Incident #
	Received Instruction Competency Demonstrated Signature Date Signature Date				How	Remedia	l Training		How
	Signature	Date	Signature	Date	Demonstrated?	Signature		Date	Remediated?
FTO:					Field Perform				Field Perform
F10.					Role Play				Role Play
Trainee:					Written Test				Written Test
Trainee.					☐ Verbal Test				☐ Verbal Test
Comments:									

5.16 Traffic Page **20** of **39**

Additional	Information:										
16.3.06	Part A - Reference Agency P	olicies/Pro	cedures, if applicable (600 chai	racters max	kimum)			□ N/A			
	MPD Policy - Traffic Collisi	ion Report	ing								
16.3.06	Part B - Agency Training Det	ails (field w	vill expand automatically)								
	- Trainee shall dem	onstrate c	omprehension of the above	listed poli	су						
	- Trainee shall expl	ain his/her	understanding of common	terms use	d in traffic collisio	n investigations, to	o minimally inclu	de the above list.			
16.3.07											
	The trainee shall identify the basic elements necessary to complete a factual diagram and/or sketch when investigating the scene of a traffic collision. The elements are:										
	A. Indications of compass of	direction			C. Use of appropr	riate illustrations					
	•		ortion, but not necessarily to so			ne area of impact and	d the point of rest				
		<u> </u>	· ·			·	Case # (If applicable	e) Incident #			
Reference(5):						(3 77				
	Received Instruction		Competency Demonstrat	1	How		al Training	How			
	Signature	Date	Signature	Date	Demonstrated? Field Perform	Signature	Date	Remediated? Field Perform			
FTO:					Role Play			Role Play			
Trainee:					☐ Written Test☐ Verbal Test			☐ Written Test☐ Verbal Test			
Comments											

5.16 Traffic Page **21** of **39**

Additional	Information:										
16.3.07	Part A - Reference Agency P	rt A - Reference Agency Policies/Procedures, if applicable (600 characters maximum) PD Policy - Traffic Collision Reporting									
	MPD Policy - Traffic Collisi CHP-555 pages 2 and 4	on Report	ting								
16.3.07	Part B - Agency Training Det	ails (field v	vill expand automatically)								
10.0.07	 Trainee shall demonstrate comprehension of the above listed policy and CHP-555 sketch/factual diagram forms Trainee shall identify the basic elements necessary to complete a factual diagram and/or sketch when investigating the scene of a traffic collision and demonstrate ability to complete the required sketch/diagram 										
16.3.08	Types of Physical Evidence The trainee shall identify typ	es of physi	cal evidence used to determine	e the cause	of a collision, includ	ding:					
	A. Locked wheel skid, critic acceleration scuff	cal speed so	cuff, impending skid, side skids,		B. Debris, glass, vC. Photographs o	•	and other related pro	perty damage			
Reference(s):						Case # (If applicable)	Incident #			
	Received Instruction		Competency Demonstra	ted	How	Remedia	al Training	How			
	Signature	Date	Signature	Date	Demonstrated?	Signature	Date	Remediated?			
FTO:					Field Perform Role Play			Field Perform Role Play			
Trainee:					Written Test Verbal Test			Written Test Verbal Test			
Comments	:										

5.16 Traffic Page 22 of 39

Additional	Information:								
16.3.08	Part A - Reference Agency	Policies/Pro	cedures, if applicable (600 cho	aracters ma	ximum)				□ N/A
	MPD Policy - Traffic Collis	sion Report	ting						
	,		· · ·						
16.3.08	Part B - Agency Training De	etails (field v	vill expand automatically)						
	- Trainee shall den	nonstrate o	comprehension of the above	listed pol	icy				
	•		r understanding of physical				ion		
	- Trainee shall ide	ntify which	physical evidence could be	used to de	termine the cause	of a collision			
16.3.09	Collision Investigation Info	rmation							
	The trainee shall identify in	formation to	be obtained during a collisior	n investigati	on interview, includ	ing:			
	A. Identity of the involved	parties and	vehicle information		C. Chronology of	collision events			
	B. Time and location of co	llision event	S		D. Elements uniq	ue to hit and run colli	sions, if appl	icable	
							Case # (If ap	oplicable)	Incident #
Reference(5):						,,,,		
	Received Instruction	n	Competency Demonstra	ated	How	Remedia	al Training		How
	Signature	Date	Signature	Date	Demonstrated?	Signature		Date	Remediated?
FTO:					Field Perform Role Play				Field Perform Role Play
Tuoimaa					Written Test				Written Test
Trainee:					☐ Verbal Test				☐ Verbal Test
Comments									

5.16 Traffic Page 23 of 39

Additional Information:

16.3.09	Part A - Reference Agency Policies/Procedures, if applicable (600 characters maximum)	□ N/A
	MPD Policy - Traffic Collision Reporting	

16.3.09 Part B - Agency Training Details (field will expand automatically)

- Trainee shall demonstrate comprehension of the above listed policy
- Trainee shall explain why it is important to interview involved parties separately, to minimally include receiving uninfluenced statements and minimizing conflict between involved parties.
- Trainee shall identify information to be obtained during a collision investigation interview, to minimally include:
- a. Identity of the involved parties and vehicle information Receive valid driver's licenses, identification cards, confirm vehicle registration and ownership, and confirm vehicle operators at the time of the collision.
- b. Time and location of the collision events Interview involved parties separately to receive uninfluenced statements about the time and location of the events.
- c. Chronology of collision events Ask interview questions which allow the involved (under stress) parties to answer with clear chronological statements of the events. It is important to get a clear representation of what occurred in order to determine collision cause, fault, and properly document the incident.
- d. Elements unique to hit and run collisions, if applicable The identity of the suspect driver and vehicle is dependent on witness statements and at times physical evidence. Additional resources may be needed such as requesting an outside agency perform an area check near the residence listed on the suspect vehicle registration, MPD units to perform an area check within Monterey city limits, etc.

5.16 Traffic Page **24** of **39**

16.3.10	Given a traffic accident, the trainee shall respond in a safe, efficient, and effective manner, and shall properly and accurately report the accident according to agency policy, including identification of the primary collision factor, along with any associated collision factors.									
Reference(s	5):						Case # (If applicable)	Incident #		
	Received Instruction		Competency Demonstrat		How		nl Training	How		
FTO: Trainee:	Signature	Date	Signature	Date	Demonstrated? Field Perform Role Play Written Test Verbal Test	Signature	Date	Remediated? Field Perform Role Play Written Test Verbal Test		
Comments:										
Additional	Information:									
16.3.10	Part A - Reference Agency	Policies/Pro	ocedures, if applicable (600 char	racters max	kimum)			□ N/A		
	MPD Policy - Traffic Collision Reporting									
16.3.10	Part B - Agency Training De	-								
			comprehension of the above complete a collision investigate		•	procedures.				

5.16 Traffic Page **25** of **39**

16.4	TRAFFIC CONTROL/DIRE	CTION							
16.4.01	Traffic Hand Signals								
	The trainee shall demonstra	ate recogniz	ed traffic hand signals used to c	lirect a drive	er to include:				
	A. Stop			I	D. Turn right				
	B. Start			ı	E. Turn left				
	C. Keep moving			F	F. Make a U-turn				
Reference(s	;):						Case # (If a	pplicable)	Incident #
	Received Instruction	l Training		How					
	Signature	Date	Signature	Date	Demonstrated? Field Perform	Signature		Date	Remediated? Field Perform
FTO:					Role Play				Role Play
Trainee:					☐ Written Test☐ Verbal Test				☐ Written Test☐ Verbal Test
	Comments:								
	Information:								
16.4.01	Part A - Reference Agency	Policies/Pro	cedures, if applicable (600 cha	racters max	imum)				⊠ N/A
16.4.01	4.01 Part B - Agency Training Details (field will expand automatically)								
	- Trainee shall physically demonstrate recognized traffic hand signals used to direct a driver, to minimally include the above listed hand								
	signals.								
	- Trainee shall disc	cuss which	types of traffic situations he	she would	utilize such hand	d signals.			

5.16 Traffic Page **26** of **39**

16.4.02	Directing Traffic Using a Flashlight The trainee shall demonstrate a method for using the flashlight to direct traffic in the hours of darkness.								
Reference(s		- The third	a for daining the maximight to direct	st trame in			Case # (If applicable)	Incident #	
	Received Instruction		Competency Demonstrat	ed	How	Remedia	al Training	How	
	Signature	Date	Signature	Date	Demonstrated?	Signature	Date	Remediated?	
FTO:					Field Perform Role Play			Field Perform Role Play	
Trainee:					☐ Written Test☐ Verbal Test			☐ Written Test☐ Verbal Test	
Comments:									
Additional	Information:								
16.4.02	L6.4.02 Part A - Reference Agency Policies/Procedures, if applicable (600 characters maximum) □ N/A								
16.4.02	Part B - Agency Training Details (field will expand automatically)								
	- Trainee shall demonstrat	te how to	utilize his/her flashlight to as	sist with d	lirecting traffic or	while making hand	d signals in hours of	f darkness.	

5.16 Traffic Page **27** of **39**

16.4.03	Use of Flares							
	The trainee shall explain flar	e patterns,	and be able to safely light and	extinguish a	flare.			
Reference(s	:):						Case # (If applicable)	Incident #
	Received Instruction		Competency Demonstrat	ed	How	Remedia	l Training	How
	Signature	Date	Signature	Date	Demonstrated? Field Perform	Signature	Date	Remediated? Field Perform
FTO:					Role Play			Role Play
Trainee:					☐ Written Test☐ Verbal Test			☐ Written Test☐ Verbal Test
Comments:				1				
Additional	Information:							
16.4.03	Part A - Reference Agency P	olicies/Pro	cedures, if applicable (600 chai	racters max	imum)			⊠ N/A
16.4.03	.03 Part B - Agency Training Details (field will expand automatically)							
	- Trainee shall demonstrate ability to safely light and extinguish a flare and demonstrate common flare patters. He/she shall explain how flare patterns are used to alert drivers of hazards in the roadway. He/she shall explain how certain flare patterns can be used to redirect traffic, close off a scene from the flow of traffic or just alert drivers.							

5.16 Traffic Page **28** of **39**

16.4.04	Demonstrating Appropria			مع عال مع معاد يا		types of troffic		will best protect	
			an accident scene, the trainee s ne presences of flammable mat		•	Eular types of traffic (control devices that v	viii best protect	
Reference(s	5):						Case # (If applicable)	Incident #	
	Received Instructi		Competency Demonstra		How		al Training	How	
	Signature	Date	Signature	Date	Demonstrated?	Signature	Date	Remediated?	
FTO:					Field Perform Role Play			Field Perform Role Play	
Trainee:					Written Test Verbal Test			Written Test Verbal Test	
Comments:									
Additional	Information:								
16.4.04	Part A - Reference Agence	y Policies/Pro	ocedures, if applicable (600 cho	aracters ma	ximum)			⊠ N/A	
16 4 04	Don't D. Agonou Training I	Dataile (field	will are and automatically)						
16.4.04	Part B - Agency Training Details (field will expand automatically)								
	- During scenario based training, he/she shall demonstrate understanding that flares should not be deployed near flammable materials. He/she shall always consider the safety of all involved parties when deploying traffic control devices.								

5.16 Traffic Page **29** of **39**

16.5	DRIVING UNDER THE INF	LUENCE (DUI)								
16.5.01	Recognizing Suspected DUI The trainee shall recognize a		the common behaviors and dr	iving patterr	ns of a person suspe	ected of driving unde	er the influence.				
Reference(s	;):						Case # (If applicable)	Incident #			
	Received Instruction	1	Competency Demonstra	ated	How	Remedia	al Training	How			
	Signature	Date	Signature	Date	Demonstrated?	Signature	Date	Remediated?			
FTO:					Field Perform Role Play			Field Perform Role Play			
Trainee:					☐ Written Test☐ Verbal Test			Written Test Verbal Test			
Comments:					Verbui rest			Verbui rest			
Additional	Information:										
16.5.01	Part A - Reference Agency F	Policies/Pro	cedures, if applicable (600 cho	aracters max	rimum)			☐ N/A			
	MPD Policy - Impaired Dr	iving									
	MPD Policy - Traffic Funct	tion and R	esponsibility								
16.5.01	Part B - Agency Training De	tails (field v	vill expand automatically)								
20.0.02					-:						
			comprehension of the above explain the common behave	•		nerson suspected	l of driving under t	he influence to			
	- Trainee shall recognize and explain the common behaviors and driving patterns of a person suspected of driving under the influence to minimally include:										
	a. Inability to maintain control of vehicle travel path										
	b. Inconsistent speeds										
	c. Delayed or over o	•	•								
	d. Failure to recognize and obey traffic signs/signals										

5.16 Traffic Page **30** of **39**

16.5.02	Sobriety Tests The trainee shall explain and demonstrate the sobriety tests used by the agency.									
Reference(s):						Case # (If applicable)	Incident #		
	Received Instruction		Competency Demonstrat	ted	How	Remedia	al Training	How		
	Signature	Date	Signature	Date	Demonstrated?	Signature	Date	Remediated?		
FTO:					☐ Field Perform☐ Role Play			Field Perform Role Play		
Trainee:					☐ Written Test☐ Verbal Test			☐ Written Test☐ Verbal Test		
Comments							1			
Additional	Additional Information:									
16.5.02	Part A - Reference Agency Policies/Procedures, if applicable (600 characters maximum)									
	MPD Policy - Impaired Driv MPD Policy - Traffic Functi	_	esponsibility							
16.5.02	Part B - Agency Training Det	ails (field w	vill expand automatically)							
	- Trainee shall dem	onstrate c	omprehension of the above	listed polic	cies					
	•		monstrate the sobriety tests	most com	monly used by N	1PD, to minimally i	nclude:			
	a. Horizontal Gaze Nystagmus (HGN)									
	b. Walk and Turn									
	c. One Legged Stance d. Romberg									
	e. Digital Count									
	f. Drager Alcotest Pl	BT (gener	rally voluntary)							

5.16 Traffic Page **31** of **39**

16.5.03	The trainee shall explain the law and agency policy regarding chemical tests, including how, when, where, and by whom these tests may be given, and the acceptable level of force which may be used to obtain samples. Case # (If applicable) Incident #									
Reference(s	5):						Case # (If applicable)	Incident #		
	Received Instruction	1	Competency Demonstrat	ed	How	Remedia	al Training	How		
	Signature	Date	Signature	Date	Demonstrated?	Signature	Date	Remediated?		
FTO:					Field Perform Role Play			Field Perform Role Play		
Trainee:					☐ Written Test☐ Verbal Test			☐ Written Test☐ Verbal Test		
Comments										
Additional	Information:									
16.5.03	Part A - Reference Agency F	olicies/Pro	cedures, if applicable (600 char	acters max	imum)			□ N/A		
	MPD Policy - Impaired Driving									

5.16 Traffic Page **32** of **39**

16.5.03 Part B - Agency Training Details (field will expand automatically)

- Trainee shall demonstrate comprehension of the above listed policy
- Trainee shall explain law and MPD policy regarding chemical tests
- Trainee shall explain understanding of the following:
- a. How a chemical test may be administered:
- 1. Chemical Breath May be administered in the field or at the jail using a Drager Alcotest 8610 PEBT in "Evidential Test" mode.
- 2. Blood Test May only be administered by a certified Phlebotomist (generally at the Community Hospital of the Monterey Peninsula). He/she must observe the Phlebotomist draw the blood from the suspect.
- b. When a chemical test may be administered and by whom:
- 1. Chemical Breath May be administered by the arresting officer (only if he/she is certified as an OPERATOR on the National Draeger Alcotest) in the field or at the MPD Jail after a suspect has been taken into custody for driving under the influence of alcohol, and only after reading the suspect the Chemical Test Admonition verbatim from the DMV DS-367 form and gaining consent to do so.
- 2. Blood Test May be administered only by a certified Phlebotomist (generally at the Community Hospital of the Monterey Peninsula) after a suspect has been taken into custody for driving under the influence of alcohol and only after reading the suspect the Chemical Test Admonition verbatim from the DMV DS-367 form and gaining consent to do so.

16.5.04	Chemical Test Refusals The trainee shall explain the law and agency policy regarding processing persons who refuse chemical testing.											
Reference(s): Case # (If applicable) Incides												
	Received Instruction Competency Demonstrated How Remedial Training						How					
	Signature	Date	Signature	Date	Demonstrated?	Signature		Date	Remediated?			
FTO:					Field Perform Role Play				Field Perform Role Play			
Trainee:					Written Test Verbal Test				Written Test Verbal Test			
Comments	:											

5.16 Traffic Page 33 of 39

Additional Information:

16.5.04	Part A - Reference Agency Policies/Procedures, if applicable (600 characters maximum)							
	MPD Policy - Impaired Driving (Refusals)							
16.5.04	Part B - Agency Training Details (field will expand automatically)							
	- Trainee shall demonstrate comprehension of the above listed policy							
	Trainee shall explain the law and MPD policy regarding processing persons who refuse chemical testing, to include obtaining a DUI							
	Blood Draw Search Warrant.							
	- When an arrestee refuses to provide a viable chemical sample, officers should:							
	a. Advise the person of the requirement to provide a sample (Vehicle Code 23612).							
	b. Audio- and/or video-record the admonishment when it is practicable.							
	c. Document the refusal in the appropriate report.							
	**Upon refusal to submit to a chemical test as required by law, officers shall personally serve the notice of order of suspension upon the	person						
	and take possession of any state-issued license to operate a motor vehicle that is held by that person (Vehicle Code 23612(e); Vehicle Co	de						
	23612(f)).							

16.5.05	DUI Report Forms The trainee shall identify the report forms to be used for driving under the influence cases.											
Reference(s):									Incident #			
	Received Instruction		Competency Demonstrated		How	Remedial Training			How			
	Signature	Date	Signature	Date	Demonstrated?	Signature		Date	Remediated?			
FTO:					Field Perform				Field Perform			
110.					Role Play				Role Play			
Trainee:					Written Test				Written Test			
					☐ Verbal Test				☐ Verbal Test			
Comments:												

5.16 Traffic Page **34** of **39**

Additional Information:

16.5.05	Part A	Part A - Reference Agency Policies/Procedures, if applicable (600 characters maximum)							
		Policy - Impaired Driving Policy - Report Preparation							
16.5.05	Part B	- Agency Training Details (field will expand automatically)							
	_	Trainee shall demonstrate comprehension of the above listed policies							
	_	Trainee shall identify the report forms to be used for driving under the influence cases, to minimally include:							
	a.	CHP-202: Driving Under the Influence Arrest-Investigation Report							
	b.	CHP-202S: D.U.I. Field Evaluation Notes							
	c.	DMV DS-367: Age 21 and Older Officer's Statement							
	d.	DMV DS-367 M: Under Age 21 Officer's Statement							
	e.	DMV DS-367 SP: Age 21 and Older Officer's Statement - Spanish							
	f.	MPD 110: Drug Influence Evaluation Report (If suspected drug influence)							
	g.	CHP 180: Vehicle Report (If suspect vehicle is towed)							
	h.	County of Monterey DUI Blood Draw Search Warrant (for priority refusals or suspects incapable of giving consent)							

16.5.06	Handling a Driving Under the Influence Case Given a situation where a vehicle operator may be driving under the influence, the trainee shall demonstrate the ability to conduct the field and chemical test(s) in a safe and effective manner and shall properly and accurately report the incident.								
Reference(s):						Case # (If o	applicable)	Incident #
	Received Instruction	l	Competency Demonstra	ted	How	Remedi	al Training		How
	Signature	Date	Signature	Date	Demonstrated?	Signature		Date	Remediated?
FTO:					Field Perform				Field Perform
					Role Play Written Test				Role Play Written Test
Trainee:					☐ Verbal Test				☐ Verbal Test
Comments			•		·				

5.16 Traffic Page **35** of **39**

Additional Information:

16.5.06	Part A - Reference Agency Policies/Procedures, if applicable (600 characters maximum)	□ N/A
	MPD Policy - Impaired Driving	
	MPD Policy - Traffic Function and Responsibility	
	MPD Policy - Report Preparation	

16.5.06 Part B - Agency Training Details (field will expand automatically)

- Trainee shall demonstrate comprehension of the above listed policies
- Trainee shall satisfactorily observe driving patterns consistent with driving under the influence, conduct a safe traffic enforcement stop (utilizing backup officers), thoroughly investigate and arrest the DUI suspect, and properly/accurately report the incident within the law and MPD policy.

See next page for Attestation

5.16 Traffic Page **36** of **39**

Part 5 - Section 16: Traffic

ATTESTATION FOR SECTION 16

TO ENTER YOUR ELECTRONIC SIGNATURE:

- Click on the 'X' in the signature line to activate the signature field > Right click and select "Sign" from the menu.
- Click on "Select Image" > Locate your signature file > Click "Open" to place your signature (date appears automatically).
- Enter your full name next to your signature.

YOUR ELECTRONIC SIGNATURES VERIFY that the Field Training Officer (FTO) and Trainee attest to the following:

- 1. The FTO(s) provided all instruction, training, and related feedback/comments to the Trainee in accordance with the agency's training requirements for this portion of the Field Training Program.
- 2. The Trainee demonstrated all competencies required for this portion of the Field Training Program.
- 3. If remedial training was performed, the results were reviewed by the appropriate FTO(s) and accepted by the Trainee.
- 4. The final evaluation of the Trainee's performance for this portion of the Field Training Program were approved by the FTO(s) and accepted by the Trainee.

Primary Field Training Officer:	X	Print Full Name:
Trainee:	X	Print Full Name:

IMPORTANT: After signing the Attestation, the file will be "locked" and **CANNOT BE MODIFIED**. If you need to make changes, both signatures must be removed and re-entered after the final revisions have been made.

To remove the electronic signature: Right click on the signature line > Select "Remove" from the menu.

See the following pages for Instructions to Administrators and FTOs

5.16 Traffic Page **37** of **39**

How to Complete Part 5 (Sections 1–18)

INSTRUCTIONS TO ADMINISTRATORS

VOLUME 2 OF THE FIELD TRAINING GUIDE CONSISTS OF 18 SECTIONS WHICH MAKE UP PART 5. Each section is provided as a separate file on the POST website (https://www.post.ca.gov/field-training--police-training.aspx). Prior to submitting your FTP Guide to POST for review, you must complete all 18 sections and include them as part of your Guide.

- 1. **Set up:** Keep an unchanged copy of each section file as a master for reference. Make a copy of the file to use for your agency-specific entries.
- 2. Front cover (optional): To keep a hard copy of Volume 2 for internal use, you can add your agency name and date to the front cover.
- 3. For each section (1–18):
 - Open the applicable file and add your agency name and date to the header on page 1. (DO NOT change any other headers or footers or alter any other sections of the file.)
 - Below each table:
 - Part A: Enter applicable references from your agency's Policies & Procedure Manual.
 - Part B: Enter your agency's training details.
- 4. **After completing ALL sections (1–18),** you MUST submit the following materials via flash drive, CD, or DVD to POST for review and approval (do not send printed copies):
 - 1) Your completed FTP Guide
 - 2) FTP Approval Checklist (<u>POST Form 2-230</u>)
 NOTE: Guides submitted without this form will NOT be reviewed.
 - 3) Your Department's Policy & Procedure Manual
- 5. MAIL YOUR ELECTRONIC MEDIA TO:

Commission on POST 860 Stillwater Road, Suite 100 West Sacramento, CA 95605 Attn: Basic Training Bureau (BTB)

6. You will receive status notification within 90 days from the date received.

See next page for Instructions to Field Training Officers

5.16 Traffic Page 38 of 39

How to Complete Part 5 (Sections 1-18)

INSTRUCTIONS TO FIELD TRAINING OFFICERS (FTOs)

VOLUME 2 OF THE FIELD TRAINING GUIDE CONSISTS OF 18 SECTIONS WHICH MAKE UP PART 5. Each section has been customized by your agency administrator(s) to include references to policies and procedures and training details to meet your agency's Field Training Program requirements. Each file is provided as a separate file. For each section (1–18), complete all tables for each topic.

- 1. **Set up:** Keep an unchanged copy of each section file as a master for reference. Make a copy of the file to use for your training sessions.
- 2. Tracking your training sessions:
 - Upon completing each competency, enter the FTO and trainee names and dates, and how the competency was demonstrated, into the applicable tables.
 - Enter any note-worthy comments related to the trainee's performance.
- 3. If trainee requires remedial training:
 - Enter the FTO and trainee names and dates, and how the competency was remediated, to show that each competency was completed.
 - Enter any additional note-worthy comments related to the trainee's performance.
- 4. **Attestation:** After all competencies have been performed, including any remedial training, the primary FTO and Trainee MUST enter their electronic signatures on the Attestation page (see instructions) to verify that the Trainee has completed this portion of the Field Training Program.

End Section

5.16 Traffic Page **39** of **39**

AGENCY: MONTEREY POLICE DEPARTMENT
FIELD TRAINING PROGRAM GUIDE – VOLUME 2

Self-Initiated Activity

17.1 COMPETENCY REQUIREMENTS

Contents 17.1 Types of Activities List of Subtopics Attestation Instructions to Administrators Instructions to FTOs

Note to Administrators

In order for POST to review and approve your agency's Field Training Guide, you MUST submit the following electronic files:

- 1) The POST FTP Approval Checklist (Form 2-230)
- 2) Your department's Policy & Procedure Manual
- 3) Your completed Guide (Volumes 1 & 2), including ALL competency requirements covered in Part 5, Sections 1–18.

LIST OF SUBTOPICS

17.1 TYPES OF ACTIVITIES

- 17.1.01 Vehicle Stops
- 17.1.02 Pedestrian Stops
- 17.1.03 Directed Patrol
- 17.1.04 Arrests
- 17.1.05 Other Activities

5. 17 Self-Initiated Activity

SECTION	17 SELF-INITIATED AC	TIVITY							
	CHECK	ONE ONLY	: PHASE 1 PHAS	E 2	PHASE 3 P	HASE 4 PH	IASE 5		
- .				570					
Trainee				FTO					
17.1	TYPES OF ACTIVITIES								
17.1.01	Vehicle Stops								
	The trainee shall explain the	necessity o	of and demonstrate proficiency	in the perfo	ormance of self-init	iated vehicle stops	s to minimally inc	lude:	
	A. Investigative stops			1	B. Traffic enforce	ment			
Reference(s	5):						Case # (If applied	cable)	Incident #
,									
	Received Instruction		Competency Demonstrat		How Demonstrated?		dial Training		How Remediated?
	Signature	Date	Signature	Date	Field Perform	Signature	Dat	ie	Field Perform
FTO:					Role Play				Role Play
Trainee:					☐ Written Test☐ Verbal Test				☐ Written Test☐ Verbal Test
Comments:				1			,		
Additional	Information:								
17.1.01	Part A - Reference Agency P	olicies/Pro	cedures, if applicable (600 cha	racters max	rimum)				□ N/A
	MPD Policy - Traffic Funct	ion and Re	esponsibility						
	MPD Policy - Traffic Citation	ons							

5. 17 Self-Initiated Activity

Trainee shall explain why self initiated vehicle stops are an important part of policing and how they can prevent crime/collisions and

Trainee shall demonstrate proficiency in the performance of self-initiated stops such as Investigative stops and traffic enforcement

17.1.01

Part B - Agency Training Details (field will expand automatically)

assist in active investigations.

stops.

Trainee shall demonstrate comprehension of the above listed policies

17.1.02	Pedestrian Stops								
	The trainee shall explain the	necessity o	of and demonstrate proficiency	in the perfo	ormance of self-init	iated pedestrian sto	ps to minim	nally inclu	de:
	A. Suspicious persons				C. Enforcement o	f pedestrian related	violations		
	B. Consensual encounters								
Reference(s	5):						Case # (If a	pplicable)	Incident #
	Received Instruction		Competency Demonstra	ted	How	Remedia	al Training		How
	Signature	Date	Signature	Date	Demonstrated?	Signature		Date	Remediated?
FTO:					Field Perform Role Play				Field Perform Role Play
Trainee:					Written Test				Written Test
					☐ Verbal Test				☐ Verbal Test
Comments									
Additional	Information:								
17.1.02	Part A - Reference Agency P	olicies/Pro	cedures, if applicable (600 cha	racters max	kimum)				☐ N/A
	MPD Policy - Detentions and Photographing Detainees								
	MPD Policy - Bias-Based P	_							
	MPD Policy - Suspicious A	ctivity Rep	ort						

5. 17 Self-Initiated Activity Page 4 of 12

17.1.02 Part B - Agency Training Details (field will expand automatically)

- Trainee shall demonstrate comprehension of the above listed policies
- Trainee shall explain why self initiated pedestrian stops are an important part of policing, to minimally include:
- a. Suspicious persons Maintaining vigilant observation of assigned areas will bring suspicious persons to his/her attention. Contacting suspicious persons (with articulable reasonable suspicion) can prevent and solve crimes as well as create opportunities to educate the public.
- b. Consensual encounters Contacting persons (without element of detention) allows him/her to educate him/herself about the area's current events, educate the person and build relationships with the public, and initiate contacts which could develop into a detention as information is obtained from or about the person.
- c. Enforcement of pedestrian related violations Maintaining vigilant observation of assigned areas will allow him/her to observe pedestrian violations such as alcohol related violations, traffic related violations, public disturbance violations, etc.
- Trainee shall demonstrate proficiency in the performance of self-initiated pedestrian stops as described above.

17.1.03	Directed Patrol The trainee shall explain the necessity of and demonstrate proficiency in the performance of self-initiated directed patrol to minimally include: A. Gang area / Gang activities B. DUI enforcement E. COPS/POP projects, School programs								
	C. Illegal vendors								
Reference(s):						Case # (If a	pplicable)	Incident #
	Received Instruction		Competency Demonstrated		How	Remedia	l Training		How
	Signature	Date	Signature	Date	Demonstrated?	Signature		Date	Remediated?
FTO:					Field Perform				Field Perform
1.0.					Role Play				Role Play
Trainee:					☐ Written Test☐ Verbal Test				Written Test
C				l .	☐ Verbal Test				☐ Verbal Test
Comments	:								

5. 17 Self-Initiated Activity Page 5 of 12

Additional Information:

17.1.03	Part A - Reference Agency Policies/Procedures, if applicable (600 characters maximum)	□ N/A
	MPD Policy - Detentions and Photographing Detainees	
	MPD Policy - Bias-Based Policing	
	MPD Policy - Patrol Function	
	MPD Policy - Suspicious Activity Report	

17.1.03 Part B - Agency Training Details (field will expand automatically)

- Trainee shall demonstrate comprehension of the above listed policies
- Trainee shall explain the necessity of self-initiated directed patrol
- Trainee shall demonstrate proficiency in the performance of self-initiated directed patrol to minimally include:
- a. Gang area/activities He/she shall be cognizant of current gang related events and engage in self-initiated patrol (using sound officer safety tactics and utilizing backup officers) to prevent a continuation or recurrence of the gang activity. It is important to document all gang activity and forward to investigations/PRVNT.
- b. DUI enforcement He/she shall be cognizant of high traffic areas where DUI drivers are prevalent. He/she shall understand the impact DUI collisions have on the community and the difference proactive self-initiated DUI enforcement can make in reducing/preventing such collisions.
- c. Illegal vendors He/she shall understand the difference between authorized and illegal vendors. This may require foot patrols in areas such as the wharfs and downtown areas.
- d. Pattern crimes He/shall maintain current knowledge of crime patterns and current crime events. He/she shall take these into consideration during proactive self-initiated patrol.
- e. COPS/POP projects, school programs He/she shall take every opportunity to engage the public within their assigned community policing area.

5. 17 Self-Initiated Activity Page 6 of 12

17.1.04	Arrests							
	The trainee shall explain th	e necessity	of and demonstrate	proficiency in the	performance of self-ini	itiated arrests to min	imally include:	
	A. Misdemeanors				C. Others (e.g. N	1unicipal codes, local	ordinances)	
	B. Felonies							
Reference(s	5):						Case # (If applicable)	Incident #
	Received Instruction	n	Competence	y Demonstrated	How	Remedia	al Training	How
	Signature	Date	Signature	Date	Demonstrated?	Signature	Date	Remediated?
FTO:					Field Perform Role Play			Field Perform Role Play
Trainee:					Written Test			Written Test
					☐ Verbal Test			☐ Verbal Test
Comments								
Additional	Information:							
17.1.04	Part A - Reference Agency	Policies/Pro	ocedures, if applicab	le (600 characters	maximum)			□ N/A
	MPD Policy - Detentions	and Photo	graphing Detainee	s; MPD Policy - E	sias-Based Policing			
	MPD Policy - Patrol Fund	tion						
	MPD Policy - Suspicious	•	•					
	MPD Policy - Law Enforc	ement Aut	hority					
17.1.04	Part B - Agency Training D	etails (field	will expand automati	ically)				
			comprehension of		•			
		monstrate	ability to recognize	and enforce ob	served crimes to inclu	ude misdemeanors	, felonies and other	arrestable
	code violations							

5. 17 Self-Initiated Activity

17.1.05	1.05 Other Activities							
	The trainee shall explain the need and demonstrate proficiency in additional self-initiated activities to minimally include:							
	A. Field interview (FI) cards	5			D. Suspicious circ	umstances		
	B. Bar checks				E. Additional age	ncy-specific activities	s (listed below if app	licable)
	C. Curfew violators							
Reference(s	5):						Case # (If applicable)	Incident #
	Received Instruction		Competency Demonstrat	ed	How	Remedia	nl Training	How
	Signature	Date	Signature	Date	Demonstrated?	Signature	Date	Remediated?
FTO:					Field Perform Role Play			Field Perform Role Play
Trainee:					Written Test			Written Test
					☐ Verbal Test			☐ Verbal Test
Comments								
Additional	Information:							
17.1.05	5 Part A - Reference Agency Policies/Procedures, if applicable (600 characters maximum)					□ N/A		
	MPD Policy - Patrol Function							
	MPD Policy - Cite and Release Policy							
	MPD Policy - Temporary C	ustody of	Juveniles					

5. 17 Self-Initiated Activity

17.1.05 Part B - Agency Training Details (field will expand automatically)

- Trainee shall demonstrate comprehension of the above listed policies
- Trainee shall demonstrate proficiency in additional self-initiated activities to minimally include:
- a. Field interview (FI) cards He/she shall thoroughly and legibly complete an FI card during a call for service or self initiated contact.
- b. Bar checks He/she shall routinely coordinate bar checks with beat partners to minimize alcohol induced disturbances. He/she shall monitor capacity issues, ensuring alcohol remains within the establishments and addressing intoxicated subjects. He/she shall coordinate patrol saturation of high traffic bars at closing to maintain flow of traffic, DUI enforcement and maintain the peace.
- c. Curfew violators He/she shall understand curfew restrictions protect the safety of juveniles and prevent crime. He/she shall contact all suspected curfew violators and process accordingly. Absent additional arrestable crimes, juveniles contacted for curfew violations can either be released to parents/guardians in the field or from the Monterey Police Department.
- d. Suspicious circumstances He/she shall maintain vigilant observation of assigned areas in order to act on suspicious circumstances. Immediate action when suspicious circumstances occur can prevent crimes, solve crimes, and allow him/her to render aid to those in need.

See next page for Attestation

5. 17 Self-Initiated Activity Page 9 of 12

Part 5 - Section 17: Self-Initiated Activity

ATTESTATION FOR SECTION 17

TO ENTER YOUR ELECTRONIC SIGNATURE:

- Click on the 'X' in the signature line to activate the signature field > Right click and select "Sign" from the menu.
- Click on "Select Image" > Locate your signature file > Click "Open" to place your signature (date appears automatically).
- Enter your full name next to your signature.

YOUR ELECTRONIC SIGNATURES VERIFY that the Field Training Officer (FTO) and Trainee attest to the following:

- 1. The FTO(s) provided all instruction, training, and related feedback/comments to the Trainee in accordance with the agency's training requirements for this portion of the Field Training Program.
- 2. The Trainee demonstrated all competencies required for this portion of the Field Training Program.
- 3. If remedial training was performed, the results were reviewed by the appropriate FTO(s) and accepted by the Trainee.
- 4. The final evaluation of the Trainee's performance for this portion of the Field Training Program were approved by the FTO(s) and accepted by the Trainee.

Primary Field Training Officer:	Print Full Name:
Trainee:	Print Full Name:

IMPORTANT: After signing the Attestation, the file will be "locked" and **CANNOT BE MODIFIED**. If you need to make changes, both signatures must be removed and re-entered after the final revisions have been made.

To remove the electronic signature: Right click on the signature line > Select "Remove" from the menu.

5. 17 Self-Initiated Activity Page **10** of **12**

How to Complete Part 5 (Sections 1–18)

INSTRUCTIONS TO ADMINISTRATORS

VOLUME 2 OF THE FIELD TRAINING GUIDE CONSISTS OF 18 SECTIONS WHICH MAKE UP PART 5. Each section is provided as a separate file on the POST website (https://www.post.ca.gov/field-training--police-training.aspx). Prior to submitting your FTP Guide to POST for review, you must complete all 18 sections and include them as part of your Guide.

- 1. **Set up:** Keep an unchanged copy of each section file as a master for reference. Make a copy of the file to use for your agency-specific entries.
- 2. Front cover (optional): To keep a hard copy of Volume 2 for internal use, you can add your agency name and date to the front cover.
- 3. For each section (1–18):
 - a. Open the applicable file and add your agency name and date to the header on page 1. (DO NOT change any other headers or footers or alter any other sections of the file.)
 - b. Below each table:
 - Part A: Enter applicable references from your agency's Policies & Procedure Manual.
 - Part B: Enter your agency's training details.
- 4. **After completing ALL sections (1–18),** you MUST submit the following materials via flash drive, CD, or DVD to POST for review and approval (do not send printed copies):
 - 1) Your completed FTP Guide
 - 2) FTP Approval Checklist (<u>POST Form 2-230</u>)
 NOTE: Guides submitted without this form *will NOT be reviewed*.
 - 3) Your Department's Policy & Procedure Manual
- 5. MAIL YOUR ELECTRONIC MEDIA TO:

Commission on POST 860 Stillwater Road, Suite 100 West Sacramento, CA 95605 Attn: Basic Training Bureau (BTB)

6. You will receive status notification within 90 days from the date received.

See next page for Instructions to Field Training Officers

5. 17 Self-Initiated Activity Page 11 of 12

How to Complete Part 5 (Sections 1-18)

INSTRUCTIONS TO FIELD TRAINING OFFICERS (FTOs)

VOLUME 2 OF THE FIELD TRAINING GUIDE CONSISTS OF 18 SECTIONS WHICH MAKE UP PART 5. Each section has been customized by your agency administrator(s) to include references to policies and procedures and training details to meet your agency's Field Training Program requirements. Each file is provided as a separate file. For each section (1–18), complete all tables for each topic.

- 1. **Set up:** Keep an unchanged copy of each section file as a master for reference. Make a copy of the file to use for your training sessions.
- 2. Tracking your training sessions:
 - a. Upon completing each competency, enter the FTO and trainee names and dates, and how the competency was demonstrated, into the applicable tables.
 - b. Enter any note-worthy comments related to the trainee's performance.
- 3. If trainee requires remedial training:
 - c. Enter the FTO and trainee names and dates, and how the competency was remediated, to show that each competency was completed.
 - d. Enter any additional note-worthy comments related to the trainee's performance.
- 4. **Attestation:** After all competencies have been performed, including any remedial training, the primary FTO and Trainee MUST enter their electronic signatures on the Attestation page (see instructions) to verify that the Trainee has completed this portion of the Field Training Program.

End Section

5. 17 Self-Initiated Activity Page 12 of 12

AGENCY: MONTEREY POLICE DEPARTMENT
FIELD TRAINING PROGRAM GUIDE – VOLUME 2

SECTION 18 Agency-Specific Activities

18.1 COMPETENCY REQUIREMENTS

18.1 Types of Activities List of Subtopics Attestation Instructions for Section 18 only Instructions to Administrators Instructions to FTOs Add-on Table

Note to Administrators

In order for POST to review and approve your agency's Field Training Guide, you MUST submit the following electronic files:

- 1) The POST FTP Approval Checklist (Form 2-230)
- 2) Your department's Policy & Procedure Manual
- 3) Your completed Guide (Volumes 1 & 2), including ALL competency requirements covered in Part 5, Sections 1–18.

LIST OF SUBTOPICS

18.1 TYPES OF ACTIVITIES

18.1.01	Activity:	Homeless Camp Abatement
10.1.01	Activity.	Homeless camp Abatement
18.1.02	Activity:	Homeless Resources
18.1.03	Activity:	Mental Illness
18.1.04	Activity:	Sit and Lie Ordinance
18.1.05	Activity:	Lexipol Access/Use
18.1.06	Activity:	BWC/MAV
18.1.07	Activity:	STOP TECH STOP STICK
18.1.08	Activity:	RESQ DISC (Water Emergency Throwable Float)
18.1.09	Activity:	Response to Robbery Alarm
18.1.10	Activity:	
18.1.11	Activity:	
18.1.12	Activity:	

5.18 Agency-Specific Activities Page **2** of **20**

INSTRUCTIONS FOR SECTION 18 ONLY

(See additional instructions for Administrators and FTOs at end of file)

PORTIONS OF THIS FILE ARE <u>NOT</u> PROTECTED. USE CAUTION WHEN EDITING TO PREVENT ALTERING THE LAYOUT.

Section 18 contains four "blank" tables. Fill in the agency-specific activities and descriptions for each subtopic entered. The space provided for descriptions will expand automatically.

To add new table(s):

The last page of this file contains an add-on table for additional activities.

- 1. Create blank space for the new table after the last activity entered (press RETURN at least twice).
- 2. Select the entire add-on table, *including* the blank line below the "Additional Information" boxes and choose copy.
- 3. Go to the desired location and paste the table within the blank space created.

To remove table(s):

Select the entire table, *including* the blank line below the "Additional Information" boxes, and press delete.

Useful links: The following links access California legislative codes and U.S.

5.18 Agency-Specific Activities Page **3** of **20**

SECTION	I 18 AGENCY-SPECIFIC A	CTIVITIE	S							
	СНЕСК О	NE ONLY	: PHASE 1 PHA	SE 2	PHASE 3 P	HASE 4 PHA	ASE 5			
Trainee				FTO						
				_						
18.1	TYPES OF ACTIVITIES									
The trainee shall explain the necessity of, and demonstrate proficiency in, the performance of agency-specific activities to minimally include the following.										
18.1.01 A	18.1.01 Activity: Homeless Camp Abatement									
The traine	e shall explain the process for	property r	emoval from an unattended	nomeless ca	ımp.					
	The state of the state of the property state of the state									
Reference(5):						Case # (If applicable)	Incident #		
	Received Instruction		Competency Demonstra	ted	How	Remedi	al Training	How		
	Signature	Date	Signature	Date	Demonstrated?	Signature	Date	Remediated?		
FTO:	Signature	Date		Date		Signature	Date			
FTO: Trainee:	Signature	Date		Date	Demonstrated? Field Perform	Signature	Date	Remediated? Field Perform		
		Date		Date	Demonstrated? Field Perform Role Play Written Test	Signature	Date	Remediated? Field Perform Role Play Written Test		
Trainee:		Date		Date	Demonstrated? Field Perform Role Play Written Test	Signature	Date	Remediated? Field Perform Role Play Written Test		
Trainee:		Date		Date	Demonstrated? Field Perform Role Play Written Test	Signature	Date	Remediated? Field Perform Role Play Written Test		
Trainee:		Date		Date	Demonstrated? Field Perform Role Play Written Test	Signature	Date	Remediated? Field Perform Role Play Written Test		
Trainee:			Signature		Demonstrated? Field Perform Role Play Written Test Verbal Test	Signature	Date	Remediated? Field Perform Role Play Written Test		
Trainee: Comments Additional	Information:	·licies/Proc	Signature		Demonstrated? Field Perform Role Play Written Test Verbal Test	Signature	Date	Remediated? Field Perform Role Play Written Test Verbal Test		
Trainee: Comments Additional	Information: Part A - Reference Agency Po	·licies/Proc	Signature		Demonstrated? Field Perform Role Play Written Test Verbal Test	Signature	Date	Remediated? Field Perform Role Play Written Test Verbal Test		
Trainee: Comments Additional	Information: Part A - Reference Agency Po	·licies/Proc	Signature		Demonstrated? Field Perform Role Play Written Test Verbal Test	Signature	Date	Remediated? Field Perform Role Play Written Test Verbal Test		

5. 18 Agency-Specific Activities Page **4** of **20**

18.1.01 Part B - Agency Training Details (field will expand automatically)

- Trainee shall demonstrate comprehension of the above listed policy
- Trainee shall explain (and demonstrate if possible) the process for property removal from an unattended homeless camp, to include:
- a. Mark site with completed notice to vacate letter and addendum of resources (found on Intraweb). If you have multiple sites/tents, mark each one with its own letter and addendum.
- b. Photograph sites including initial proof of notice to vacate posting.
- c. If after 24 hours property is still present and unattended, collect property in large trash bags. Parks Department can assist with transporting large/numerous items.
- d. Store property in designated Conex box. Keys to the box are in the WC key box.
- e. Document stored property in CR noting such things as time of initial notice and description of items collected. Collected items DO NOT need to be entered into TRACNET bar code. Attach photos to CR.
- f. Mark trash bags with CR #, date collected, and location.
- g. Items obviously abandoned can be discarded (i.e. garbage).
- h. Items deemed hazardous can be discarded (i.e. soiled, bug infested, moldy, etc.). Contact Parks Department to remove abandoned/hazardous items.
- I. If the property owner wishes to claim their property put them in touch with CAT (not the Evidence PST).

18.1.02 A	ctivity: Homeless Resource	S								
Trainee shall identify homeless resources available to the Monterey community homeless.										
Reference(s	Reference(s): Case # (If applicable) Incident #									
	Received Instruction Competency Demonstrated			ted	How	Remedial Training			How	
	Signature	Date	Signature	Date	Demonstrated?	Signature		Date	Remediated?	
FTO:					Field Perform Role Play				☐ Field Perform☐ Role Play	
Trainee:					☐ Written Test☐ Verbal Test				☐ Written Test☐ Verbal Test	
Comments:				•	•					

5. 18 Agency-Specific Activities Page **5** of **20**

Additional	Additional Information:									
18.1.02	Part A - Reference Agency Po	olicies/Pro	cedures, if applicable (600 char	acters max	imum)					□ N/A
	MPD Policy - Homeless Per	rsons								
18.1.02	Part B - Agency Training Deta	ails (field w	vill expand automatically)							
		Trainee shall demonstrate comprehension of the above listed policy.								
			ources MPD has available fo		•	homeless				
	•						nowled	dgeable of th	he reso	urces available
	- Trainee shall demonstrate ability to communicate with the homeless population and he/she is knowledgeable of the resources available to them. He/she shall utilize the resources listed in the HOMELESS RESOURCES IN THE MONTEREY COMMUNITY pamphlet.									
18.1.03 A	Activity: Mental Illness									
Tueinee ak	!!		montal illnoor							
Trainee sr	nall recognize resources for pe	rsons with	mental lilness							
Reference(s	s):							Case # (If appli	licable)	Incident #
	Received Instruction Competency Demonstrated How Remedial Training							How		
	Signature	Date	Signature	Date	How Demonstrated?	Signature			ate	Remediated?
FTO:					Field Perform					Field Perform
					Role Play Written Test					Role Play Written Test
Trainee:					☐ Verbal Test					☐ Verbal Test

5. 18 Agency-Specific Activities Page **6** of **20**

Comments:

Part A - Reference Agency Policies/Procedures, if applicable (600 characters maximum)

□ N/A

Additional Information:

18.1.03

	MPD Policy - Homeless Persons MPD Policy - Mental Illness Commitments MPD Policy - Crisis Intervention Incidents										
18.1.03	Part B - Agency Training De										
	 Trainee shall demonstrate comprehension of the above listed policies Trainee shall maintain officer safety while focusing on the welfare of the person suffering from mental illness. Trainee shall understand the function of the in-house Monterey Peninsula Mobile Crisis Worker and demonstrate ability to utilize this resource. 										
	ctivity: SIT AND LIE ORDIN		nance), and demonstrate unde	rstanding o	f the General Plan	map for "mixed use	d are				
Reference(s	:):						Case # (If applicable)	Incident #			
	Received Instructio		Competency Demonstra	ted	How		al Training	How			
	Signature	Date	Signature	Date	Demonstrated? Field Perform	Signature	Date	Remediated? Field Perform			
FTO:					Role Play			Role Play			
Trainee:					☐ Written Test☐ Verbal Test			☐ Written Test☐ Verbal Test			
Comments:											

5. 18 Agency-Specific Activities Page **7** of **20**

Additional Information:

18.1.04	Part A - Reference Agency Policies/Procedures, if applicable (600 characters maximum)	⊠ N/A

18.1.04 Part B - Agency Training Details (field will expand automatically)

Trainee shall explain the Monterey City Code 32-6.2 Sit and Lie ordinance, to include:

- Prohibits sitting or lying down on the sidewalk in front of property designated on the General Plan map for mixed use areas between 7:00 am and 9:00 pm.
- Exemptions for people:
- 1. Medical emergency
- 2. Using a wheel chair or other device for mobility
- 3. Sitting on a public bench or bus stop
- 4. Operating or patronizing a commercial establishment conducted on the public sidewalk pursuant to an encroachment permit (e.g., a sidewalk cafe)
- 5. Participating in or attending a parade
- 6. A child seated in a stroller
- Requires a warning by a peace officer. One warning given by a peace officer is sufficient for a 30 day period for subsequent violations

5. 18 Agency-Specific Activities Page 8 of 20

Add-on Table

18.1.05 A	18.1.05 Activity: LEXIPOL ACCESS/USE									
Trainee sh	nall demonstrate proficien	cy in accessin	ng LEXIPOL for policies and dails	/ training bu	ılletins					
	·									
Reference(s):						Case # (If applicable)	Incident #		
	Received Instruct	ion	Competency Demonstra	ated	How	Remed	ial Training	How		
	Signature	Date	Signature	Date	Demonstrated?	Signature	Date	Remediated?		
FTO:					Field Perform Role Play			Field Perform Role Play		
Trainee:					Written Test Verbal Test			Written Test Verbal Test		
Comments	<u> </u>				Verbarrest			Verbai lest		
Additional	Information:									
18.1.05	Part A - Reference Agenc	y Policies/Pr	ocedures, if applicable (600 cho	aracters max	kimum)			□ N/A		
	MPD Policy - Policy Ma	-	, ,		,			<u> </u>		
18.1.05	Part R - Agency Training	Details (field	will expand automatically)							
10.1.03										
- Trainee shall acknowledge he/she has read ALL MPD policies										
	 Trainee shall acknowledge receipt of his/her Lexipol user name/password Trainee shall demonstrate proficiency in accessing MPD policies via Lexipol 									
			proficiency in accessing and	•	•	aily Training Bulle	tins via Lexipol			

5.18 Agency-Specific Activities Page **9** of **20**

Add-on Table

18.1.06 A	18.1.06 Activity: BWC/MAV								
Trainee sh	all understand MPD Policy o	on Body Wo	rn Cameras and Mobile Audio \	/ideo Reco	ders.				
Reference(s	;):						Case # (If applicable)	Incident #	
	TIOW TOWN					Remedia	al Training	How	
	Signature	Date	Signature	Date	Demonstrated?	Signature	Date	Remediated?	
FTO:					Field Perform Role Play			Field Perform Role Play	
Trainee:					Written Test Verbal Test			Written Test Verbal Test	
Comments:			•	•					
A 1 Pro 1									
Additional	Information:								
18.1.06	Part A - Reference Agency	Policies/Pro	cedures, if applicable (600 chai	racters max	imum)			☐ N/A	
	MPD Policy - Portable Bo	dy Worn C	ameras (BWC) and Mobile Au	udio/Videc	(MAV) Recorder	rs			
18.1.06	Part B - Agency Training De	etails (field v	vill expand automatically)						
			comprehension of the above	•	•				
	 Trainee shall der 	nonstrate p	proficiency in retrieval and op	peration re	quirements of th	ne BWC and MAV s	ystems		

5.18 Agency-Specific Activities Page **10** of **20**

Add-on Table

18.1.07	1.07 Activity: STOP TECH STOP STICK										
Trainee sh	nall be trained in departmer	nt issued reso	cue and intervention devices. 1	Trainee sha	ll acknowledge trai	ining.					
Reference(5):						Case # (If applicable)	Incident #			
	Received Instruction Competency Demonstrated How Remedial							How			
	Signature	Date	Signature	Date	Demonstrated?	Signature	Date	Remediated?			
FTO:					Field Perform Role Play			Field Perform Role Play			
Trainee:					Written Test			Written Test			
Comments	☐ Verbal lest ☐ Verbal lest										
Comments	•										
Additional	Information:										
18.1.07	Part A - Reference Agency	Policies/Pro	ocedures, if applicable (600 cha	racters max	kimum)			□ N/A			
	- Mandated video for ST	OP TECH ST	OP STICK								
18.1.07	18.1.07 Part B - Agency Training Details (field will expand automatically)										
	- Trainee shall view the STOP TECH STOP STICK video and demonstrate understanding of deployment procedure										
	- Trainee shall be trained on STOP TECH STOP STICK deployment and demonstrate proficiency in its deployment										

5.18 Agency-Specific Activities Page **11** of **20**

18.1.08	Activity: RESQ DISC (water emergency throwable float)									
Reference(s	;):						Case # (If applicable)	Incident #		
	Received Instruction		Competency Demonstra		How		al Training	How		
FTO:	Signature	Date	Signature	Date	Demonstrated? Field Perform Role Play	Signature	Date	Remediated? Field Perform Role Play		
Trainee:					☐ Written Test☐ Verbal Test			☐ Written Test☐ Verbal Test		
Additional	Information:									
18.1.08	Part A - Reference Agency F	Policies/Pro	ocedures, if applicable (600 cha	ıracters max	imum)			⊠ N/A		
10 1 00	David D. Agency Training De	t-ile (field)	will aware devitors attackly)							
18.1.08	Part B - Agency Training De									
	 Trainee shall be trained on the RESQ DISC and demonstrate proficiency in its deployment. Trainee shall explain when the RESQ DISC should be deployed. Trainee shall explain his/her understanding of the inherent dangers involved in any water rescue. He/she shall acknowledge his/her limitations and restrictions when dealing with water rescues. 									

5.18 Agency-Specific Activities Page **12** of **20**

18.1.09 Activity: Response to Robbery Alarm											
Trainee shall explain (and demonstrate if possible) the proper response and procedure for a robbery alarm call.											
Reference(s): Case # (If applicable) Incident #											
Received Instruction Competency Demonstrated How Remedial Training											
	Signature	Date	Signature	Date	Demonstrated?	Signature		Date	Remediated?		
FTO:					Field Perform Role Play Written Test				Field Perform Role Play Written Test		
Trainee:					Verbal Test				Verbal Test		
Comments											
Additional	Information:										
18.1.09	Part A - Reference Agency F	olicies/Pro	cedures, if applicable (600 chai	racters max	rimum)				□ N/A		
	18.1.09 Part A - Reference Agency Policies/Procedures, if applicable (600 characters maximum) MPD Policy - Officer Response to Calls MPD Policy - Hostage and Barricade Incidents MPD Policy - Portable Body Worn Cameras (BWC) and Mobile Audio/Video (MAV) Recorders Monterey Police Department Patrol Procedure - Standard Perimeter/Scene Containment Monterey Police Department Patrol Procedure - 211PC										

5.18 Agency-Specific Activities Page **13** of **20**



5. 18 Agency-Specific Activities Page **14** of **20**

18.1.10	Activity:							
Reference(5):						Case # (If applicable)	Incident #
							nl Training	How
	Signature	Date	Signature	Date	Demonstrated?	Signature	Date	Remediated?
FTO:					☐ Field Perform☐ Role Play			Field Perform Role Play
Trainee:					Written Test Verbal Test			Written Test Verbal Test
Comments					☐ verbar rest			Verbai rest
Additional	Information:							
18.1.10	Part A - Reference Agency P	olicies/Pro	cedures, if applicable (600 char	racters max	imum)			□ N/A
18.1.10	Part B - Agency Training Det	t ails (field w	vill expand automatically)					

5.18 Agency-Specific Activities Page **15** of **20**

18.1.11	.11 Activity:									
Reference(s): Case # (If applicable) Incide										
	Received Instruction Competency Demonstrated How Reme						al Training	How		
	Signature	Date	Signature	Date	Demonstrated?	Signature	Date	Remediated?		
FTO:					Field Perform			Field Perform		
					Role Play Written Test			Role Play Written Test		
Trainee:					☐ Verbal Test			☐ Verbal Test		
Comments	•	1	•	ı		•	,	'		
Additional	Information:									
18.1.11	Part A - Reference Agency F	olicies/Pro	cedures, if applicable (600 cha	racters max	rimum)			☐ N/A		
18.1.11	Part B - Agency Training De	tails (field w	vill expand automatically)							

5.18 Agency-Specific Activities Page **16** of **20**

18.1.12	Activity:								
Reference(s):							Case # (If applicable)	Incident #	
	Received Instruction		Competency Demonstrated		How	Remedia	Remedial Training		
	Signature	Date	Signature	Date	Demonstrated?	Signature	Date	Remediated?	
FTO:					☐ Field Perform☐ Role Play			Field Perform Role Play	
Trainee:					Written Test Verbal Test			Written Test Verbal Test	
Comments:									
Additional Information:									
18.1.12	8.1.12 Part A - Reference Agency Policies/Procedures, if applicable (600 characters maximum)								
18.1.12	18.1.12 Part B - Agency Training Details (field will expand automatically)								

See next page for Attestation

5.18 Agency-Specific Activities Page **17** of **20**

Part 5 - Section 18: Agency-Specific Activities

ATTESTATION FOR SECTION 18

TO ENTER YOUR ELECTRONIC SIGNATURE:

- Click on the 'X' in the signature line to activate the signature field > Right click and select "Sign" from the menu.
- Click on "Select Image" > Locate your signature file > Click "Open" to place your signature (date appears automatically).
- Enter your full name next to your signature.

YOUR ELECTRONIC SIGNATURES VERIFY that the Field Training Officer (FTO) and Trainee attest to the following:

- 1. The FTO(s) provided all instruction, training, and related feedback/comments to the Trainee in accordance with the agency's training requirements for this portion of the Field Training Program.
- 2. The Trainee demonstrated all competencies required for this portion of the Field Training Program.
- 3. If remedial training was performed, the results were reviewed by the appropriate FTO(s) and accepted by the Trainee.
- 4. The final evaluation of the Trainee's performance for this portion of the Field Training Program were approved by the FTO(s) and accepted by the Trainee.

Primary Field Training Officer: X	Print Full Name:
Trainee: X	Print Full Name:

IMPORTANT: After signing the Attestation, the file will be "locked" and **CANNOT BE MODIFIED**. If you need to make changes, both signatures must be removed and re-entered after the final revisions have been made.

To remove the electronic signature: Right click on the signature line > Select "Remove" from the menu.

See the following pages for Instructions to Administrators and FTOs

5.18 Agency-Specific Activities Page **18** of **20**

How to Complete Part 5 (Sections 1–18)

INSTRUCTIONS TO ADMINISTRATORS

VOLUME 2 OF THE FIELD TRAINING GUIDE CONSISTS OF 18 SECTIONS WHICH MAKE UP PART 5. Each section is provided as a separate file on the POST website (https://www.post.ca.gov/field-training--police-training.aspx). Prior to submitting your FTP Guide to POST for review, you must complete all 18 sections and include them as part of your Guide.

- 1. Set up: Keep an unchanged copy of each section file as a master for reference. Make a copy of the file to use for your agency-specific entries.
- 2. **Front cover** (optional): To keep a hard copy of Volume 2 for internal use, you can add your agency name and date to the front cover.
- 3. *For each section (1–18):*
 - a. Open the applicable file and add your agency name and date to the header on page 1. (DO NOT change any other headers or footers or alter any other sections of the file.)
 - b. Below each table:
 - Part A: Enter applicable references from your agency's Policies & Procedure Manual.
 - Part B: Enter your agency's training details.
- 4. **After completing ALL sections (1–18),** you MUST submit the following materials via flash drive, CD, or DVD to POST for review and approval (do not send printed copies):
 - 1) Your completed FTP Guide
 - 2) FTP Approval Checklist (<u>POST Form 2-230</u>)
 NOTE: Guides submitted without this form *will NOT be reviewed*.
 - 3) Your Department's Policy & Procedure Manual
- 5. MAIL YOUR ELECTRONIC MEDIA TO:

Commission on POST 860 Stillwater Road, Suite 100 West Sacramento, CA 95605 Attn: Basic Training Bureau (BTB)

6. You will receive status notification within 90 days from the date received.

See next page for Instructions to Field Training Officers

5. 18 Agency-Specific Activities Page 19 of 20

How to Complete Part 5 (Sections 1-18)

INSTRUCTIONS TO FIELD TRAINING OFFICERS (FTOs)

VOLUME 2 OF THE FIELD TRAINING GUIDE CONSISTS OF 18 SECTIONS WHICH MAKE UP PART 5. Each section has been customized by your agency administrator(s) to include references to policies and procedures and training details to meet your agency's Field Training Program requirements. Each file is provided as a separate file. For each section (1–18), complete all tables for each topic.

- 1. **Set up:** Keep an unchanged copy of each section file as a master for reference. Make a copy of the file to use for your training sessions.
- 2. Tracking your training sessions:
 - a. Upon completing each competency, enter the FTO and trainee names and dates, and how the competency was demonstrated, into the applicable tables.
 - b. Enter any note-worthy comments related to the trainee's performance.
- 3. If trainee requires remedial training:
 - c. Enter the FTO and trainee names and dates, and how the competency was remediated, to show that each competency was completed.
 - d. Enter any additional note-worthy comments related to the trainee's performance.
- 4. **Attestation:** After all competencies have been performed, including any remedial training, the primary FTO and Trainee MUST enter their electronic signatures on the Attestation page (see instructions) to verify that the Trainee has completed this portion of the Field Training Program.

End Section

5. 18 Agency-Specific Activities Page 20 of 20